## PROGRESS OF THE WORLD'S WOMEN 2015-2016



TRANSFORMING ECONOMIES, REALIZING RIGHTS



View the Report at: http://progress.unwomen.org

The views expressed in this publication are those of the authors and do not necessarily represent the views of UN Women, the United Nations or any of its affiliated organizations. The boundaries and names shown and the designations used on the maps in this report do not imply official endorsement or acceptance by the United Nations.

For a list of any errors or omissions found subsequent to printing please visit our website.

ISBN: 978-1-63214-015-9

Design: Blossom - Milan Printing: AGS Custom Graphics, an RR Donnelly Company

© UN Women 2015 Manufactured in the United States All rights reserved

### PROGRESS OF THE WORLD'S WOMEN 2015-2016

## TRANSFORMING ECONOMIES, REALIZING RIGHTS



# FOREWORD BY BAN KI-MOON

SECRETARY-GENERAL
OF THE UNITED NATIONS



A quality education, a decent job, access to healthcare and a life free from violence and discrimination are necessary foundations for women and girls to be equal partners with men and boys in every aspect of life.

Progress of the World's Women: Transforming economies, realizing rights is a timely reminder of the importance of women's economic and social rights to building strong and resilient economies and societies, today and for future generations. It shows where governments and the international community have fallen short on realizing the full inclusion of women and girls and it illustrates how and where immediate action can redress this critical imbalance.

It is fitting that *Progress of the World's Women* 2015 is published when the world is poised to embark on a transformative post-2015 sustainable development agenda. The report's findings and recommendations underline the need to respect and promote the specific rights and needs of women and girls, and to integrate gender equality in all dimensions of sustainable development.

I commend *Progress of the World's Women* to a wide readership. The report's authoritative analysis, sharp insights and compelling stories make it essential reading for those committed to a more just and equal world.

Ri Mow Pour
Ban Ki-moon

## **FOREWORD**

## BY PHUMZILE MLAMBO-NGCUKA

UNDER-SECRETARY-GENERAL AND EXECUTIVE DIRECTOR, UN WOMEN



In 2014, an unprecedented number of countries provided reports on the extent to which they had been able to implement the Beijing Platform for Action, adopted 20 years ago in 1995 as a global blueprint for the achievement of gender equality. These 167 reports, and the associated regional and global reviews, gave us the clearest reading to date of the status of gender equality across the world.

Progress of the World's Women: Transforming economies, realizing rights, provides a timely, action-oriented counterpoint to the Beijing+20 findings. With a view to changing both economic and social institutions, it distils and confronts the most glaring gaps between the laws and policies that guarantee equal rights for women and girls, and the reality on the ground. The drive to achieve substantive equality – making rights real for women – is at the heart of this Progress report, and it provides the evidence and recommendations for public action to achieve it.

Our analysis shows that economic and social policies can contribute to fairer and more gender-equal societies, as well as stronger and more prosperous economies, if they are designed and implemented with women's rights at their centre. For example, to increase women's access to decent work, the removal of formal legal barriers to their employment is important, but we also need measures that free up women's time, such as affordable childcare options and investments in basic infrastructure. We need to enable shifts both great and small in social norms, so that men can take on care work and engage in other areas that foster and demonstrate altered attitudes of responsibility.

As Secretary–General Ban Ki–moon has said, ours is the first generation with the potential to end poverty. Equally important, and intrinsically linked to that goal, it is in this generation's reach to transform gender relations, to empower women and girls, and humanity as a whole.

We know what needs to be done to achieve equality and a 50:50 Planet by 2030. Together with the findings of the Beijing +20 review, let this report be a call to urgent and sustained action, frontloaded for the next five years, to start real, visible change, especially in the lives of the most marginalized. My hope is that everyone will be inspired to be part of a re-energized and growing movement for gender equality. With determined people from all walks of life, and with more determined leaders, gender equality can be a defining achievement of the first quarter of the 21st century.



Phumzile Mlambo-Ngcuka

## **ACKNOWLEDGEMENTS**

#### Report team

Research director: Shahra Razavi Report manager: Laura Turquet Report coordinator: Mika Mansukhani Chapter authors (alphabetical order): James Heintz, Shahra Razavi, Papa Seck, Silke Staab,

Laura Turquet

Substantive editor: Sally Baden

Statistics: Papa Seck, Ginette Azcona, Norberto

Rodrigues, Amie Gaye

Research assistance: Sophie Browne, Lauren Billi

Programme support: Talita Mattos Interns: Chandler Hill, Jonathan Rodriguez,

Malcolm Clayton

#### **Production and outreach**

Production coordination: Mika Mansukhani, with

Carlotta Aiello

Editor: Christina Johnson

Communications: UN Women Communications and

Advocacy Section led by Nanette Braun

Media outreach: Oisika Chakrabarti and Sharon Grobeisen, with Bartley Robb Communications

Social Media: Beatrice Frey

Outreach coordination: Natasha Lamoreux Website: UN Women Information Systems and

Telecommunications Section
Design and layout: blossoming.it

Printing: AGS

#### **Expert Advisory Group**

Michael Cichon, Diane Elson, Jayati Ghosh, Maria

do Carmo Godinho, Shireen Hassim, Hibaaq Osman, Stephanie Seguino, Zenebework Tadesse Marcos, Joann Vanek

#### **UN Women Senior Management**

Phumzile Mlambo-Ngcuka, Under-Secretary-

General and Executive Director

Lakshmi Puri, Assistant Secretary-General and Deputy Executive Director, Intergovernmental

Support and Strategic Partnerships

Yannick Glemarec, Assistant Secretary–General and Deputy Executive Director, Policy and Programme Moez Doraid, Director, Coordination Division Kristin Hetle, Director, Strategic Partnerships

Division

Khetsiwe Dlamini, Chief of Staff Begoña Lasagabaster, OIC, Policy Division Daniel Seymour, OIC, Programme Division Christine Brautigam, Director, Intergovernmental Support Division

John Hendra, Former Assistant Secretary–General and Deputy Executive Director for Policy and Programme

Saraswathi Menon, Former Director, Policy Division Gülden Türköz-Cosslett, Former Director, Programme Division

#### **Acknowledgements**

We thank everyone who has been involved in this volume of the Report, in particular the following contributions:

#### **UN Women headquarters staff**

Written comments and contributions from:
Janette Amer, Rania Antonopolous, Samina Anwar,
Tesmerelna Atsbeha, Christine Brautigam, Laura
Capobianco, Somali Cerise, Nazneen Damji, Dina
Deligiorgis, Sara Duerto Valero, Ingrid Fitzgerald,
Sarah Gammage, Riet Groenen, Sylvia Hordosch,
Zohra Khan, Begoña Lasagabaster, Sonia Palmieri,
Alison Rowe, Nahla Valji.

#### With additional support from:

Maria Concepcion Del Rosario, Christine Harrop, Guro Iren Wiik, Nadezhda Kreshchuk, Lorna Messina-Husain, Julien Pellaux, Vivek Rai, Aryamani Rodríguez, Carmen Schuber, Yemarshet Sissay.

#### UN Women staff in regional and national offices

Written comments and contributions from:
Sameera Al-Tuwaijri, Melissa Alvarado, Christine
Arab, Luiza Carvalho, Roberta Clark, Francisco CosMontiel, Sally Elmahdy, Ingibjörg Gísladóttir, Preeya
leli, Welder Mtisi, Chrisine Musisi, Mohammad
Naciri, Josephine Odera, Hulda Ouma, Alisi
Qaiqaica, Jurgita Sereikaite, Victoria Elizabeth
Villagómez Morales.

#### **Additional reviewers**

The following individuals reviewed chapters or elements of the report: Ginette Azcona, Debbie Budlender, Marzia Fontana, Duncan Green, Naila Kabeer, Marjorie Mbilinyi, Maxine Molyneux.

#### **United Nations System and beyond**

We also acknowledge and thank colleagues from across the United Nations system and beyond for their comments and contributions to this report:

Noureddine Abderrahim (ICF International), Nayda Almodóvar (World Bank), Christina Behrendt (ILO), Florence Bonnet (ILO), Oztomea Bule (National Statistical Office of Vanuatu), Sarah Cook (UNRISD), Ernesto Espíndola (ECLAC), Álvaro Fuentes (ECLAC), Caren Grown (World Bank), Gerald Haberkorn (SPC), Tazeen Hasan (World Bank), Sarah Iqbal (World Bank), Samil Johnson (National Statistical Office of Vanuatu), Oyuntsetseg Mashir (National Statistical Office of Mongolia), Maha Muna (UNFPA), Lucinda O'Hanlon (OHCHR), Samuel

Otoo (World Bank), Mario Piacentini (OECD), Uma Rani (ILO), Nieves Rico (ECLAC), Guillermo Rojas (ICF International), Lucía Scuro, (ECLAC), Magdalena Sepulveda (UNRISD), Roger Smithy (National Statistical Office of Vanuatu), Theo Sparreboom (ILO), Alejandra Valdés (ECLAC), Epeli Waqavonovono (National Statistical Office of Fiji).

#### **Background paper authors**

Merna Aboul-Ezz, Ayşenur Acar, Randy Albelda, Tomás Albuquerque, Pascale Allotey, Camila Arza, Martha Alter Chen, Isabella Bakker, Cem Başlevent, Merike Blofield, Elissa Braunstein, Merle Brown, Debbie Budlender, Daniela Casale, Rebecca Cichon, Virginie Comblon, Mary Daly, Xiao-yuan Dong, Diane Elson, Nancy Folbre, Sandra Fredman, Sarah Gammage, Beth Goldblatt, Janet Gornick, Shireen Hassim, Mala Htun, Markus Jäntti, Margaret Jolly, Abbi Kedir, Amira Khalil, Miloon Kothari, Carla Kraft, Helen Lee, Katherine Lepani, Shi Li, Juliana Martínez Franzoni, Wadan Narsey, Anna Naupa, Andrew Petrovich, Lynda Pickbourn, Ania Plomien, Dorrit Posel, Monika Potoczna, Govindan Raveendran, Anne Sophie Robillard, Sally Roever, Michelle Rooney, François Roubaud, Mona Said, Aili Mari Tripp, Sharuna Verghis, Laurel Weldon, Sui Yang.

#### Other research inputs:

Rosario Aguirre, Caitlin Boyce, Sarah Dix, Eduardo Fajnzylber, Sanjay Kumar, Katharina Greszczuk, Francie Lund, Marjorie Mbilinyi.

#### **Making Progress/Stories of Change**

Authors: Annie Kelly, Flora Charner, Jenny Kleeman, Clar Nichonghaile, Alexandra Topping; with special thanks to the interviewees: Kalpona Akter, Cristina Buarque, Mohamed Chafiki, Kay Kaugla, Ai-jen Poo, Rabéa Naciri, Violet Shivutse, Hania Sholkamy.

#### Financial support

UN Women would like to thank the Department of Foreign Affairs and Trade (DFAT) of the Australian Government and the William and Flora Hewlett Foundation for their financial support for the preparation of the Report. All of UN Women's supporters have played their part insofar as funding for this volume of *Progress* was drawn in part from the core budget to which they contribute.

## CONTENTS

EXECUTIVE SUMMARY	10
MAKING PROGRESS/STORIES OF CHANGE MAKING WOMEN'S RIGHTS REAL: Transforming women's lives in north-eastern Brazil	18
SUBSTANTIVE EQUALITY FOR WOMEN: THE CHALLENGE FOR PUBLIC POLICY	22
IN BRIEF.	24
INTRODUCTION	26
EQUALITY BEFORE THE LAW: PROGRESS, SETBACKS AND LIMITATIONS  Progress in legal reform  Persistent inequalities in practice	28
SUBSTANTIVE EQUALITY IN HUMAN RIGHTS FRAMEWORKS Who has obligations to uphold women's economic and social rights? Demanding accountability for women's rights	37
SUBSTANTIVE EQUALITY FOR WOMEN: A FRAMEWORK FOR ACTION Redressing women's socio-economic disadvantage Addressing stereotyping, stigma and violence Strengthening women's agency, voice and participation Transforming structures and institutions for women's substantive equality	44 49 52
CONCLUSIONS	
MAKING PROGRESS/STORIES OF CHANGE     OUT OF THE ASHES:     Creating change from tragedy in Bangladesh's garment industry	58
FIGURES Figure 1.1 Number of countries with or without select women's rights provisions, 2014 Figure 1.2 Gender equality in property ownership and inheritance law by region, 1990 and 2010 Figure 1.3 Percentage of countries with legal provisions and policies, 1975–2005 Figure 1.4 A framework for understanding substantive equality Figure 1.5 Ratio of the share of women to men of prime working age (20–59 years) in the poorest 20 per cent of households Figure 1.6 Ratio of net secondary attendance rates of girls in the richest wealth quintile to girls in the poorest quintile, 2000–2005 and 2007–2013 Figure 1.7 Ratio of skilled assistance rates of women in the richest wealth quintile to women in the poorest quintile 2000–2005 and 2007–2013	29 31 32 43 46 47
BOXES	
Box 1.1 Women's collective action paves the way to legal reform in Morocco  Box 1.2 Substantive equality as defined in the human rights system  Box 1.3 State obligations under the International Covenant for Economic, Social and Cultural	30 36
Rights (ICESCR): Accountability for what? Box 1.4 Gender and poverty: What do we know?	38 45
Box 1.5 Gender stereotypes and punishment for nonconformity: The case of 'corrective' rape in South Africa	51



TRANSFORMING WORK FOR WOMEN'S RIGHTS	
MAKING PROGRESS/STORIES OF CHANGE     ON THE BOOKS:     Collective action brings victory to domestic workers in New York	64
IN BRIEF	68
INTRODUCTION	70
UNEVEN PROGRESS IN WOMEN'S LABOUR FORCE PARTICIPATION	
Women's labour force participation: regional trends	75
TOWARDS SUBSTANTIVE EQUALITY IN PAID AND UNPAID WORK	81
Unpaid care and domestic work: the foundation for all economic activity	
Addressing pervasive occupational segregation	
PRIORITY ARENAS TO PROMOTE SUBSTANTIVE EQUALITY AT WORK	
Women in informal employment	102
Increasing returns to women's small-scale farming	
Boosting women's public sector employment	
WOMEN'S ORGANIZING FOR SUBSTANTIVE EQUALITY AT WORK	117
Women workers and the trade union movement  Women and informal worker organizing	
CONCLUSIONS	
FIGURES	
Figure 2.1 Labour force participation rate by sex and region, 1990–2013	76
Figure 2.2 Gender gaps in labour force participation rates by age group, 1990 and 2013	77
Figure 2.3 An eye on the gap: the global gender gap in labour force participation	78
Figure 2.4 Average maternal employment rates by number of children in European Union countries, by family policy regime, 2013	85
Figure 2.5 Typical childcare arrangement for employed women with children under age 6	86
Figure 2.6 Financing of maternity leave by region, 2013	88
Figure 2.7 Share of women in total employment in select occupational groups, 2013	90
Figure 2.8 Change in women's share of occupations, 2000–2010	91 96
Figure 2.9 Unadjusted gender pay gap (GPG), 2000 and 2010 Figure 2.10 Informal employment, as a share of total employment, by type and sex, 2004–2010	103
Figure 2.11 Segmentation of informal employment by average earnings and sex	104
Figure 2.12 Proportion of women and men in 'unprotected' employment over the past decade (as a	
percentage of total non-agricultural employment), around 2000 and 2010	105
BOXES Box 2.1 The right to work and rights at work in human rights frameworks	70
Box 2.2 The role of the state in generating decent work in Brazil	73
Box 2.3 Labour force participation, employment and unemployment rates	75
Box 2.4 Accumulating socio-economic disadvantage: Gender gaps in lifetime income	81
Box 2.5 Unpaid work: A note on terminology Box 2.6 Safer marketplaces in Port Moresby, Papua New Guinea	83 94
Box 2.7 Unions fight for equal pay for work of equal value	99
Box 2.8 Involving informal workers in local and municipal planning in India	107
Box 2.9 Impacts of land dispossession on women in Indonesia	110
Box 2.10 Outsourcing of public sector jobs at the University of Cape Town	115
Box 2.11 Women informal workers organizing for change	110



MAKING SOCIAL POLICY WORK FOR WOMEN	
> MAKING PROGRESS/STORIES OF CHANGE SHAPING A REVOLUTION:	124
Transforming social protection for women in Egypt	
IN BRIEF	. 128
INTRODUCTION	. 130
TOWARDS GENDER EQUALITY IN SOCIAL TRANSFER SYSTEMS	134
Social transfers and women's income security	. 134
Social transfers for families with children Social transfers for working-age adults	
Social transfers for older people	
INVESTMENT IN SOCIAL SERVICES: A LINCHPIN OF GENDER EQUALITY	. 156
Social services and the realization of women's rights	. 156
Health services  Care services	
Water and sanitation	. 178
CONCLUSIONS	. 184
MAKING PROGRESS/STORIES OF CHANGE	186
A SEAT AT THE TABLE:	
Caregivers in Kenya come together to demand a voice	
FIGURES	100
Figure 3.1 Chapter structure and terminology Figure 3.2 Women's personal income as a percentage of men's before transfers (market income) and after	133
transfers (disposable income), 2000-2010	136
Figure 3.3 Poverty rates among single mothers before and after transfers, percentage of single mothers, selected countries, 2000-2010	137
Figure 3.4 Proportion of people above statutory pensionable age receiving an old-age pension by sex,	157
selected countries, 2006-2012 Figure 3.5 Proportion of working-age population contributing to a pension scheme by sex, selected countries,	148
2007-2012	149
Figure 3.6 Women's pension attrition and the gender pension gap	151
Figure 3.7 Percentage of women who reported difficulties in accessing health care, by wealth quintile, 2010-2013 Figure 3.8 Trends in the maternal mortality ratio: Rwanda and sub-Saharan Africa regional average, 1990-2013	160 164
Figure 3.9 Proportion of women who say they do not make the final decision on their own health care, 2010-2013 Figure 3.10 Percentage of women who reported difficulties in accessing health care because of the	166
distance to health facility, by location, 2010–2014 Figure 3.11 Net enrolment rates in pre-school and childcare, in Latin America and the Caribbean, 2012	167 172
Figure 3.12 Pre-school attendance rates by income quintile in Latin American countries, 2006-2012	173
Figure 3.13 Percentage distribution of the water collection burden, in sub-Saharan African households without piped water on the premises, 2006-2009	180
TABLES	100
Table 3.1 Cash transfer schemes for families with children in selected developing countries	139
Table 3.2 Selected employment guarantee schemes in Africa, Asia and Latin America	144
Table 3.3 Care arrangements for older people in China, Mexico, Nigeria and Peru	176
BOXES Box 3.1 Economic and social rights: Interlinked and indivisible	130
Box 3.2 Changing demographic, family and household structures: New challenges for social protection	134
Box 3.3 Transforming conditional cash transfer schemes to empower women in Brazil and Egypt Box 3.4 Ethiopia's PSNP: Gender-responsive design meets implementation challenges	142 146
Box 3.5 Redressing women's socio-economic disadvantage in Chile's 2008 pension reform	152
Box 3.6 Advocating for social pensions: Civil society strategies in the Philippines Box 3.7 Underinvestment in social services and the gender dimensions of Ebola	154 157
Box 3.8 The right to health	159
Box 3.9 Rwanda's rapid decline in maternal mortality	164
Box 3.10 Addressing violence against women through the health system: The case of Kiribati Box 3.11 Care and the rights of people with disabilities	169 171
Box 3.12 Towards a national care system in Uruguay: The role of women's agency	177
Box 3.13 Women claiming the right to water at South Africa's Constitutional Court	182

**ENDNOTES** 

**REFERENCES** 

IOWARDS AN ENABLING MACROECONOMIC ENVIRONMENT	190
N BRIEF	192
NTRODUCTION	. 194
WHAT'S WRONG WITH MACROECONOMIC POLICY?	196
Gender issues in macroeconomic policy and its goals	
Macroeconomic policy, employment and gender equality	
A RIGHTS-BASED MACROECONOMIC POLICY AGENDA	
Making monetary policy work for human rights	
Guarding against retrogression of economic and social rights	
Preventing the accumulation of socio-economic disadvantage	
GLOBAL ECONOMIC GOVERNANCE AND GENDER EQUALITY Global economic integration and policy space	
A rights-based framework for global economic governance	226
CONCLUSIONS	. 229
MAKING PROGRESS/STORIES OF CHANGE	230
COUNTING WOMEN IN:	230
Putting gender equality at the heart of governance in Morocco	
FIGURES	
Figure 4.1 Female to male secondary school enrolment ratio and per capita GDP, 2011	198
igure 4.2 Time spent per day on unpaid care and domestic work, by sex and total value as a percentage of GDP igure 4.3 Economic value of unpaid care and domestic work and select areas of economic activity as a	200
percentage of GDP, 2013	201
igure 4.4 Government general revenues (as a percentage of GDP) and GDP per capita, 2013 igure 4.5 Types of revenue, their regressivity and their impact on social relations	206 207
Figure 4.6 A rights-based approach to macroeconomic policy	209
Figure 4.7 Open Budget Index, 2012 Figure 4.8 Sex composition of board of directors for select intergovernmental and private financial and	222
rigure 4.6 Sex composition of board of directors for select intergovernmental and private financial and regulatory institutions, 2014	227
3OXES	
Box 4.1 Gender biases in budget and tax policy – the Women's Budget Group	195
Box 4.2 Crisis, austerity and retrogression in women's economic and social rights Box 4.3 Key principles for a human rights-based macroeconomic policy	204 210
Box 4.4 Creation of a sovereign wealth fund in Papua New Guinea	210
Box 4.5 Social protection and gender equality in Costa Rica	217
3ox 4.6 Campaigning for gender equality in budget policy in the United Republic of Tanzania 3ox 4.7 Constraints on macroeconomic policy in post-conflict settings	221 224
30x 4.7 Constraints on Macroeconomic policy in post-conflict settings 30x 4.8 Maastricht Principles, extraterritorial obligations and global economic governance	227
MOVING FORWARD: AN AGENDA FOR PUBLIC ACTION	234
ANNEXES	242
MONITORING WOMEN'S ECONOMIC AND SOCIAL RIGHTS: THE ROLE OF GENDER STATISTICS	243
ANNEX 1: PROFILE OF WOMEN AND MEN IN THE POOREST HOUSEHOLDS ANNEX 2: REALIZING THE RIGHT TO EDUCATION	250 258
ANNEX 3: RIGHTS AT WORK: LAWS, POLICIES AND WORKING CONDITIONS	268
ANNEX 4: RIGHT TO WORK: OPPORTUNITIES, CONSTRAINTS AND EQUALITY ANNEX 5: THE RIGHT TO SOCIAL SECURITY	278
ANNEX 5: THE RIGHT TO SOCIAL SECURITY ANNEX 6: CONVENTION ON THE ELIMINATION OF ALL FORMS OF DISCRIMINATION AGAINST WOMEN	288 298
ANNEX 7: UN WOMEN REGIONAL GROUPINGS	303
FUDUCATES AND DEFEDENCES	
ENDNOTES AND REFERENCES	
BACKGROUND PAPERS	304

306

315

## **EXECUTIVE SUMMARY**

Twenty years after the landmark Fourth World Conference on Women in Beijing, and at a time when the global community is defining the Sustainable Development Goals (SDGs) for the post-2015 era, the global consensus on the need to achieve gender equality seems stronger than ever before. Empowering women and girls is among the goals aspired to by all, from grassroots organizations, trade unions and corporations, to Member States and intergovernmental bodies. But how far has this consensus been translated into tangible progress on the ground, and what more is needed to bridge the gaps between rhetoric and reality?

Drawing on promising experiences from around the world, this Report proposes a comprehensive agenda for key policy actors—including gender equality advocates, national governments and international agencies—to make human rights a lived reality for all women and girls.

Governments in every region have made legally binding commitments to respect, protect and fulfil women's human rights, recognizing their intrinsic value as well as the synergies between women's rights and wider prosperity. Women's access to decent employment is not only likely to improve their agency and the distributional dynamics within the household but can also lift whole households out of poverty. Improvements in women's health and education are key contributors to women's own well-being and life chances and are also linked to better

outcomes for their children. In the long term, societies and economies can only thrive if they make full use of women's skills and capacities.

There have been significant achievements since Beijing: more girls are enrolling in school; and more women are working, getting elected and assuming leadership positions. Where once it was regarded as a private matter, preventing and redressing violence against women and girls is at last on the public policy agenda. Women have gained greater legal rights to access employment, own and inherit property and get married and divorced on the same terms as men. These areas of progress show that gender inequalities can be reduced through public action.

However, while hugely important, these changes have not yet resulted in equal outcomes for women and men. Globally three quarters of working age men (15 years old and over) are in the labour force compared to half of working age women. Among those who are employed, women constitute nearly two thirds of 'contributing family workers', who work in family businesses without any direct pay.<sup>2</sup> Everywhere, women continue to be denied equal pay for work of equal value and are less likely than men to receive a pension, which translates into large income inequalities throughout their lives. Globally, on average, women's earnings are 24 per cent less than men's, and even in countries such as Germany—where policies are increasingly supportive of female employment—women on

average earn just half as much income as men over their lifetimes.<sup>3</sup> Yet in all regions women work more than men: on average they do almost two and a half times as much unpaid care and domestic work as men, and if paid and unpaid work are combined, women in almost all countries work longer hours than men each day.<sup>4</sup>

This Report focuses on the economic and social dimensions of gender equality, including the right of all women to a good job, with fair pay and safe working conditions, to an adequate pension in older age, to health care and to safe water without discrimination based on factors such as socio-economic status, geographic location and race or ethnicity. In doing so, it aims to unravel some of the current challenges and contradictions facing the world today: at a time when women and girls have almost equal opportunities when it comes to education, why are only half of women of working age in the labour force globally, and why do women still earn much less than men? In an era of unprecedented global wealth, why are large numbers of women not able to exercise their right to even basic levels of health care, water and sanitation?

As the Report shows, these inequalities are not inevitable. Economic and social policies can contribute to the creation of stronger economies, and to more sustainable and gender-equal societies, if they are designed and implemented with women's rights at their centre.

Across the world, gender equality advocates in civil society, ministries, parliaments, the media and universities have demonstrated how to make women's rights real. And they have won significant victories: examples include the domestic worker alliance in New York that refused to accept poor conditions, and so mobilized nannies and carers in parks, streets and churches to push through the most progressive bill of rights for domestic workers worldwide; the feminist researchers and policy makers in Egypt who joined forces to design an empowering cash transfer programme that puts money in the hands of women; the feminist bureaucrat in Brazil who collaborated with women's

organizations to provide sugarcane workers with a powerful understanding of their own rights as well as vocational training in non-traditional occupations for a sustainable route out of poverty; the organizations of unpaid caregivers in Kenya who, after years of advocacy, finally have their place at the policy table when it comes to health and welfare decision-making at the local and national level; and the male policy maker in the Ministry of Finance in Morocco, who insisted that his country's policies would only be legitimate if all budget decisions were assessed for their impact on women and girls and has opened up space for women's organizations to influence change.

These visionary advocates for change have refused to accept the status quo, have rejected the idea that poverty and gender inequality are a fact of life and have recognized that progress for women and girls is progress for all.

## A CHALLENGING GLOBAL CONTEXT FOR WOMEN'S RIGHTS

The world has changed significantly since the Beijing conference in 1995. The rise of extremism, escalating violent conflict, recurrent and deepening economic crises, volatile food and energy prices, food insecurity, natural disasters and the effects of climate change have intensified vulnerability and increased inequalities. Financial globalization, trade liberalization, the ongoing privatization of public services and the ever-expanding role of corporate interests in the development process have shifted power relations in ways that undermine the enjoyment of human rights and the building of sustainable livelihoods. The world is both wealthier and more unequal today than at any point since World War II. The richest 1 per cent of the world's population now owns about 40 per cent of the world's assets, while the bottom half owns no more than 1 per cent.5

The gap between rich and poor women remains huge both between and within countries. A woman in Sierra Leone is 100 times more likely to die in childbirth than a woman in Canada.<sup>6</sup> In the least developed countries, a woman living in a rural area is 38 per cent less likely to give birth with a

skilled health professional than her counterpart in the city. In Latin America, for example, indigenous women are more than twice as likely to be illiterate than non-indigenous women. Since 2000, these glaring disparities have narrowed in some countries, but in others they have actually widened. Overall, the gaps between rich and poor women remain significant. Gender discrimination compounds other forms of disadvantage—on the basis of socioeconomic status, geographic location, race, caste and ethnicity, sexuality or disability—to limit women's and girls' opportunities and life chances.

Seven years after the global financial crisis, the world continues to struggle with low growth and high unemployment. Policy makers in rich and poor countries alike face huge challenges in creating enough decent jobs for all those who need them. And austerity policies in both developed and developing countries are shifting the burden of coping and caring back to families and onto the shoulders of women and girls.<sup>10</sup>

Changes in the global economy have not been beneficial for the majority of men either. At the global level, the narrowing of gender gaps in labour force participation from 28 to 26 percentage points has occurred primarily because men's participation rates have declined faster than those of women. Similarly, the gender pay gap has narrowed over the past decade in most countries with available data, but this is not always a sign of progress: for example in some countries where gender pay gaps have narrowed this has been in the context of falling real wages for both women and men, and the gaps have narrowed only because men's wages have fallen more dramatically than women's. This can hardly be considered 'progress': instead of women catching up with men, there is a levelling down for all.

In response to these challenges, a variety of actors—bilateral and multilateral agencies, governments, civil society organizations and the private sector—have embraced the need for women's economic empowerment. Some see in women a largely untapped market of consumers, while others speak about the opportunity of 'unleashing the economic power and potential of women' as a means to

solve the persistent problems caused by the global financial crisis and stalled growth. But while gender equality clearly contributes to broader economic and social goals, not all pathways to economic development advance gender equality.<sup>12</sup> Indeed, some patterns of economic growth are premised on maintaining gender inequalities in conditions of work and earnings and enforcing unequal patterns of unpaid work that consign women to domestic drudgery. Without a monitoring framework solidly anchored in human rights, it is difficult to know whether claims of empowering women stand up to scrutiny. This Report therefore underlines the centrality of women's human rights as both the 'end' and an effective 'means' of development.

## SUBSTANTIVE EQUALITY: MAKING RIGHTS REAL FOR WOMEN

Laws that establish that women and men have equal rights provide an important basis for demanding and achieving equality in practice. They can be a central reference point for political and cultural struggles, driving changes in social norms and popular attitudes as well as policy shifts. But making women's rights real requires more than just legal reform. The translation of equality before the law into equal outcomes is not automatic. Even where gender-equal laws have been put into place, entrenched inequalities, discriminatory social norms, harmful customary practices, as well as dominant patterns of economic development can undermine their implementation and positive impact.

International human rights treaties—such as the Convention on the Elimination of All Forms of Discrimination against Women (CEDAW) and the International Covenant on Economic, Social and Cultural Rights (ICESCR)— are legally binding commitments that require States to respect, protect and fulfil women's rights. As such, they encapsulate a substantive understanding of gender equality that can serve as both a vision and an agenda for action for those seeking to advance women's rights in today's challenging context. While formal equality refers to the adoption of laws and policies that treat women and men equally, substantive equality is concerned with the results and outcomes of these,

'ensuring that they do not maintain, but rather alleviate, the inherent disadvantage that particular groups experience.'<sup>13</sup>

This Report uses international human rights standards to assess laws and policies for their actual effect on women and girls on the ground. From this perspective, the achievement of substantive equality requires action in three interrelated areas: redressing women's socioeconomic disadvantage; addressing stereotyping, stigma and violence; and strengthening women's agency, voice and participation (see Figure 1.4). Coordinated public action across all three of these dimensions has the potential to trigger lasting transformations in structures and institutions that constrain women's enjoyment of their rights.

More of the same will not do for women and girls. While numerical parity in access to education, employment or social protection is an important goal, it does not mean concrete enjoyment of rights or substantive equality. Rather than simply absorbing more girls into fragile and underfunded educational systems, schools must provide a safe learning environment for girls and boys, should aim to provide quality education and should contribute to the promotion of equality through progressive curricula and well trained teachers. Rather than incorporating more women into increasingly precarious and unrewarding forms of employment, labour markets must be transformed in ways that work for both women and men and benefit society at large. Rather than simply adding paid work or poverty reduction to women's already long 'to-do' lists, responsibilities for income-earning, caregiving and domestic work need to be redistributed more equally, both between women and men and between households and society more broadly. Substantive equality requires fundamental transformation of economic and social institutions, including the beliefs, norms and attitudes that shape them, at every level of society, from households to labour markets and from communities to local, national and global governance institutions.

Progress towards substantive equality should be measured against how inclusive it is of the rights of poor and marginalized women and girls. It is therefore important to look beyond the 'averages', to make sure that all women are able to enjoy their rights. Rights are also indivisible: how can women claim the rights to quality health care, to decent working conditions or to own land on which to grow food without having the rights to information about laws, policies and government budget allocations and the right to organize to claim their rights? The right to organize and scrutinize public budgets often drives efforts to ensure public services meet women's needs better; and having access to a range of high quality services can in turn support women's right to work, creating powerful synergies.

## TRANSFORMING ECONOMIES, REALIZING RIGHTS: AN AGENDA FOR ACTION

To support substantive equality, economic and social policies need to work in tandem. Typically, the role of economic policies is seen primarily in terms of promoting economic growth, while social policies are supposed to address its 'casualties' by redressing poverty and disadvantage and reducing inequality. But macroeconomic policies can pursue a broader set of goals, including gender equality and social justice. Conversely, well-designed social policies can enhance macroeconomic growth and post-crisis recovery through redistributive measures that increase employment, productivity and aggregate demand.

The specific policy package to achieve substantive equality will differ from context to context. Ultimately, the aim is to create a virtuous cycle through the generation of decent work, gender-responsive social protection and social services, alongside enabling macroeconomic policies that prioritize investment in human beings and the fulfilment of social objectives. Action is needed in the following three priority areas to transform economies and realize women's social and economic rights.

#### 1. Decent work for women

Paid work that is compatible with women's and men's shared responsibility for unpaid care and domestic work as well as leisure and learning, where earnings are sufficient to maintain an

adequate standard of living and women are treated with respect and dignity, is crucial to advancing gender equality. Yet, this type of work remains scarce and economic policies in all regions are failing to generate enough decent jobs for those who need them. The vast majority of women still work in insecure, informal employment. In South Asia, sub-Saharan Africa and East and South-East Asia (excluding China), more than 75 per cent of all jobs are informal. In rural areas, many women derive their livelihoods through small-scale farming. almost always informal and frequently without any direct pay. Alongside economic policies that can create decent employment, extending labour rights and social protection to those in informal employment, such as domestic workers and homebased workers, is essential to increase the viability and security of their livelihoods.

Inspiring initiatives, some led by women, point to ways forward. For example, working with local government and urban planners, street vendors in India and Papua New Guinea have negotiated improved and safer spaces to sell their goods. In Colombia, waste pickers have demanded recognition for the invaluable service they provide and won the right to bid for lucrative municipal contracts. In rural areas, including in Ethiopia, Ghana and Rwanda, enabling women to register land titles in their own names or jointly with husbands, reforming agricultural extension services, supporting women's organizing in cooperatives and subsidizing their access to inputs and resources has been vital to enhance the productivity and sustainability of women's agricultural selfemployment.

Despite women's increasing levels of education, gender stereotypes in households and labour markets continue to structure the kinds of work that women and men do, the conditions under which they work and their rewards from work. Occupational segregation by gender means that women are still overwhelmingly clustered in low-paid, poor-quality jobs. The most pernicious impact of segregation is pervasive gender pay gaps, which mean that women are systematically paid less than men for work of equal value. Some

83 per cent of the world's 53 million domestic workers are women, and their number is increasing steadily in developed and developing countries alike. Working behind closed doors, almost 30 per cent of these women are deprived of any labour rights and more than half of them are not entitled to earn the minimum wage. Many also suffer from systematic abuse and violence. For these and millions of other low-income workers, minimum wages are a crucial step towards their enjoyment of the right to an adequate standard of living. Action to end harassment and violence against women in the workplace is also essential to restoring their dignity.

Women's continued heavy responsibilities for unpaid care and domestic work limit the types of work they can undertake, which further reinforces their socio-economic disadvantage. Measures to reduce the drudgery of unpaid work through investment in time-saving infrastructure such as safe water sources within easy reach, can free up women's time for paid work. Parental leave and childcare services can help women and men with care responsibilities and enable women to enter and remain in the labour market when their children are young if they choose to. Among developing regions, Latin America has seen the most progress in family-friendly policies over the past decade and has also seen the most significant increase in women's labour force participation.15

#### 2. Gender-responsive social policies

Social transfers-including family allowances, unemployment benefits and pensions—protect women and men in the face of contingencies such as unemployment or old age. They also help families shoulder some of the costs involved in raising children or caring for other dependents challenges that have become more pressing in the face of population ageing and changing family structures. A growing number of women in both developed and developing countries raise children on their own, and social transfers can make a huge difference for these families. In Brazil and Poland, for example, they reduce poverty rates among single mothers by 21 and 34 per cent, respectively. Social services that directly address women's rights, including housing, health, education, training and

childcare, are just as important and often have an even greater impact than social transfers in reducing poverty and gender inequality.

A comprehensive approach to social policy that combines universal access to social services with social protection through contributory and noncontributory transfer systems is the best way to realize economic and social rights for all without discrimination. Currently, only 27 per cent of the world's population enjoys full access to social protection, whereas 73 per cent are covered partially or not at all.16 Women are often overrepresented among those who lack access to social protection. The definition of national social protection floors, including basic income security for children, working-age adults, older people and people with disabilities as well as the extension of basic social services to all, therefore holds significant promise for women. The introduction of universal social pensions in countries such as the Plurinational State of Bolivia, Lesotho and Mauritius, for example, has helped close gender gaps and provide women with basic income security in old age.

In order to contribute to substantive equality. social policies have to be designed with women's rights at the centre. Particular care is needed to ensure that policies redress women's socio-economic disadvantage without either reinforcing gender stereotypes or stigmatizing women for needing support. Policy makers should progressively move towards universal, rather than targeted, transfers and services and eliminate co-payments that compromise affordability of health and education, particularly for poorer women and girls. Where possible, conditions tied to the receipt of transfers should be removed, particularly those that reinforce women's traditional roles and add to their overall work burdens. Instead, women's empowerment should be an explicit goal of social protection. Investing in more and better services—including health services, education and training, credit and childcare services—to address women's needs headon and to bolster their income security in the long term is crucial here. With women's rights placed at the heart of policy design, sustainable and equitable routes out of poverty are possible.

Investing in social protection and social services may seem daunting in the current economic climate. But it is possible. It has been estimated, for example, that the introduction of universal social pensions would cost around 1 per cent of gross domestic product (GDP) per year in most countries in sub-Saharan Africa. In many low-income countries these benefits will have to be implemented gradually. But as well as realizing women's rights, the long-term benefits of social investments—such as maintaining a skilled workforce, healthy and well-nourished children capable of learning and creativity and societies where no one is left behind—will more than outweigh their immediate costs.<sup>17</sup>

#### 3. Rights-based macroeconomic policies

Because macroeconomic policy is treated as 'gender-neutral' it has, to date, failed to support the achievement of substantive equality for women. From a human rights perspective, macroeconomic policy needs to pursue a broad set of objectives that include the reduction of poverty and gender inequality. Integrating these social objectives would mean: expanding the targets of monetary policy to include creating decent work; mobilizing resources to enable investments in social services and transfers; and creating channels for meaningful participation by civil society organizations, including women's movements, in macroeconomic decision-making.

Conventional monetary policy typically has one target—inflation reduction—and a narrow set of policy tools for achieving it. Although managing inflation is an important goal of monetary policy, the benefits of maintaining very low rates of inflation are not clear cut, particularly when trade-offs exist—with employment generation, for example. There are policy choices to be made: in the wake of the 2008 crisis, many central banks changed their approach to monetary policy by stimulating real economic activity rather than focusing exclusively on inflation.

In the arena of fiscal policy, countries can raise resources for gender-sensitive social protection and social services by enforcing existing tax obligations, reprioritizing expenditure and

expanding the overall tax base, as well as through international borrowing and development assistance. Several developing countries, including Ecuador, Lesotho and Thailand, have taken advantage of debt restructuring in order to free up resources for social protection.<sup>18</sup> Other countries such as Cambodia, Costa Rica and Sri Lanka have reduced defence and security expenditures to support increased social spending. Some countries, such as the Plurinational State of Bolivia and Botswana, have used revenues generated from natural resource extraction to finance their social protection systems, including health-care programmes, income support for vulnerable populations and old-age pensions. Deficit spending is another option. Such spending is usually justified for 'hard' infrastructure projects that are classified as 'investments'. While spending on education, health or water and sanitation is often seen as 'consumption', it can actually raise productivity, encourage private investment and stimulate higher rates of growth that can generate the taxes needed to pay back the debt. There are therefore strong grounds for using deficit spending to finance social protection and basic social services, since critical investments in human capacities can ultimately create stronger economies and fairer societies.

Tax systems can also be used to redistribute income and redress women's socio-economic disadvantage by ensuring that women and marginalized groups are not disproportionately burdened. For example, value-added and sales taxes on basic consumption items should be exempted or zerorated, since such spending absorbs a large share of poorer people's and specifically women's income. Meanwhile, tax exemptions and allowances that primarily benefit wealthier groups can be minimized or removed to ensure these groups contribute their fair share. Gender-responsive budgeting is increasingly being used to assess and guide revenue collection and spending decisions. In the United Republic of Tanzania, for example, primary school fees were abolished and farm input subsidies were reintroduced in response to genderresponsive budget initiatives led by women's rights organizations.

Global policy coordination is essential to create a macroeconomic environment that is conducive to the realization of women's rights. The growing integration of the world's economies means that actions taken by one government affect the realization of rights elsewhere. Moreover, the proliferation of agreements to liberalize trade and financial flows between countries limits the policy space of individual governments. The lack of global coordination also affects the ability of governments to mobilize resources. Multinational corporations, for example, use a variety of accounting techniques to lower their tax obligations, thereby diminishing their overall contribution to the economies where they operate. Estimates of tax revenue lost to developing countries due to trade mispricing alone amount to an estimated US\$98 to \$106 billion per year, nearly \$20 billion more than the annual capital costs needed to achieve universal water and sanitation coverage by 2015.19

The current system of global governance exacerbates, rather than mitigates, the gender bias in macroeconomic policy. In most existing institutions, including the International Monetary Fund, the World Bank, the G20 and the World Trade Organization, power relations are such that governments of the poorest countries do not have an equal say in the decisions that affect them the most, let alone women in those countries. Global cooperation for the realization of economic and social rights can only be achieved if these institutions are democratized and powerful alobal players, from national governments to transnational corporations, accept that the obligation to respect, protect and fulfil human rights extends beyond borders.

## SHARING RESPONSIBILITY AND ACTING COLLECTIVELY FOR WOMEN'S RIGHTS

Human rights treaties have been used as the basis for new national legislation—for example, to address violence against women. But the power of human rights goes beyond the legislative domain. They provide the ethical basis and inspiration for collective action to change policies as well as social norms, attitudes and practices. Human

rights principles are also an important basis for the design of policies, for monitoring their implementation and outcomes and for holding all duty-bearers—States as well as global institutions and corporations—to account for the realization of substantive equality.

Human rights emphasize the dignity and freedom of the individual, but their realization depends heavily on solidarity and collective action. Putting in place policies for substantive equality requires collective financing, ideally through progressive taxation. The narrow targeting of social protection to the poorest households may seem to make it more affordable than building universal systems that benefit everyone. But universal systems can actually expand financing options by increasing the willingness of middle and higher income groups to pay taxes for well-functioning education, health or pension systems that they would also use.<sup>20</sup>

Collective action is crucial as well. Women who experience multiple and intersecting forms of discrimination need to first understand and claim their rights—something that often happens when women get together to discuss their grievances and act collectively to seek solutions. Women workers, including those in informal employment, have

set up their own organizations to represent their interests in the workplace. Women's organizing and the strength of their autonomous movements are the strongest predictors of gender equality laws and policies across a range of areas from family law to violence against women and from non-discrimination in employment to childcare services. Women's collective action has also been crucial for ensuring the translation of legal rights into the effective delivery of services on the ground, as well as for demanding accountability and redress for major delivery failures.

The potential to advance towards substantive equality is greatest when the claims of organized groups of women find openings and receptivity among actors in positions of power, and when there are mechanisms in place—such as public consultation and petitioning processes, or parliamentary committees—through which women can legitimately articulate their claims and policy demands. The success of autonomous women's movements in mobilizing for women's rights critically depends on the alliances women are able to build with other social justice movements, and with sympathetic insiders in political parties, parliaments, government bureaucracies, research institutions and international organizations.





## MAKING RIGHTS REAL

## Transforming women's lives in north-eastern Brazil

When Maria Jose Pereira was growing up in the rural town of Escada, her father's tools were off limits.

"Everyone in my house worked in construction. My father and brothers were all stonemasons," Maria says. "I wanted to work with them, but they said I couldn't because I was a woman."

Thanks to a groundbreaking government initiative, Maria has now proven her family wrong. Not only is she a licensed stonemason, she is also a plumber and electrician.

Chapéu de Palha Mulher, which is derived from 'straw hat' in Portuguese, is a social inclusion programme that provides professional training for women living in poor rural communities in the north-eastern state of Pernambuco. Launched in 2007, the programme was created by the state's Secretariat for Women's Policies in order to provide alternatives for female sugarcane farmers during the off-harvest months.

Cristina Buarque, former State Secretary for Women's Policies, Pernambuco, watches women from the Chapeu de Palha Mulher programme fish for shrimp in the River Goiana

Photo: UN Women/Lianne Milton

"Most of these women did not choose to work in the plantations, they usually went with their husbands or fathers," Cristina Buarque, who led the Secretariat until late 2014, says. "This patriarchal 'machista' culture infantilized them. We wanted them to know they had other options."

According to Cristina, women working in the fields were not provided with the same training or compensation as their male counterparts. They were often victims of discrimination, verbal and physical assault and domestic violence.

For Maria, who worked in the fields for five years, the job was draining.

"It was very difficult. I would spend twelve hours under the hot sun picking sugarcane with my hands full of blisters," she recalls. "After that, I would come home and have to

clean and cook for my husband and kids."

Chapéu de Palha Mulher provides women with a mandatory three month course in public policy, and a small monthly stipend and childcare to support their participation. The course, taught by feminist trainers, teaches women "The patriarchal `machista'
culture infantilized the
women. We wanted
them to know they had
other options"

about rights and citizenship, covering topics such as the history of slavery; the struggle of women, black and indigenous people for equality; gender stereotypes; and the government's human rights commitments under the Constitution. Once the participants complete this stage, they choose a professional training course, often opting to develop skills for traditionally male-oriented jobs.

"The course is a key component to *Chapéu de Palha Mulher,*" Cristina explains. "We needed these women to understand how their local government works and what their rights as individuals are in order to train better professionals and better citizens."

Cristina was instrumental in designing the *Chapéu de Palha* Mulher programme. She was handpicked in 2007 by the late former governor Eduardo Campos to lead the Secretariat for Women's Policies.

"I wasn't a politician, I came from an academic research background," Cristina says. "When I was approached to do this work, I knew this was an opportunity to bring the work I was a passionate about to a larger scale."

When she joined the state government, Cristina was



Maracatu de baque is an Afro-Indigenous dance typically performed by all men, but women in Pernambuco formed the first and only all-female group to perform the dance

Photo: UN Women/Lianne Milton

the only woman serving among 24 other secretaries. Through *Chapéu de Palha Mulher*, she integrated the work of different departments and more than 40 women's organizations, helping to strengthen the relationship between the government and civil society.

"We wanted the women to learn how to take better care of their bodies, so we called upon the health secretariat. We wanted them to learn how to read and write, so we called on the education secretariat," Cristina says. "However, the people working on the ground were in the local women's <u>organizations.</u> We knew their participation was crucial."

In addition to learning new skills, the programme brought women together. Many, like Angela, who chose to identify herself by first name only, found a sense of community within the classroom.

"My husband would beat me constantly," Angela says, who escaped her abusive marriage. "I never had anyone to turn to. Now I know I can count on these women."

Nearly 100,000 women have participated in the programme since 2007, which has expanded to 89 municipalities in Pernambuco to include rural women working in fruit plantations and artisanal fishing. There are also plans to open a school in the town of Pesqueira, where courses will be offered year-round.

Cristina resigned from the Secretariat last August shortly after a fatal plane crash killed presidential candidate Eduardo Campos, the former governor who first appointed her to office.

"I'm proud of the work I did in the secretariat, but it was time for me to move on," Cristina says. She is hopeful that the work will be continued under the new governor, Paulo Câmara and the new Secretaria da Mulher, Silvia Cordeiro. Silvia comes to the Secretariat having led one of the local women's organizations that has been so instrumental to the programme's success.

Back in the sleepy town of Escada, Maria examines the water valve she recently installed in her shower. Her home has become the canvas on which she practices the skills she learned in *Chapéu de Palha Mulher*.

"We were having problems with the electricity, so I fixed it," Maria says. "I also worked on the plumbing. My next project will be laying down ceramic tile in the kitchen and bathroom."



Photo: UN Women/Lianne Milton

The people working on the ground were in the local women's organizations.

We knew their participation was crucial"

She has also begun remodeling a neighbour's home with one of her *Chapéu de Palha Mulher* classmates.

"I love looking at the repairs in my house and other jobs and knowing that I am the one who did them," Maria says, as she opens the faucet in the kitchen and lets the water run. "I am the one who fixed this, I did this with my own two hands."

/1

# SUBSTANTIVE EQUALITY FOR WOMEN:

The challenge for public policy

## IN BRIEF

- Laws that establish women and men's equal rights provide an important basis for demanding and achieving gender equality in practice. But equality before the law is not enough to ensure women's enjoyment of their rights: power inequalities, structural constraints and discriminatory social norms and practices also need to be addressed.
- International human rights standards provide an understanding of gender equality—substantive equality for women—that goes beyond formal equality to emphasize women's enjoyment of their rights in practice.
- Equality should be understood in relation not only to opportunities but also to outcomes. Unequal outcomes may result from indirect as well as direct discrimination, and 'different treatment' might be required to achieve equality in practice.
- Progress towards substantive equality for women requires public action on three interrelated fronts: redressing socioeconomic disadvantage; addressing stereotyping, stigma and violence; and strengthening agency, voice and participation. Transformation in women's lives happens when actions along these three dimensions reinforce each other.

- The international human rights system clarifies the obligations of States to respect, protect and fulfil human rights. States, therefore, have a proactive role as arbiters of social and economic rights.
- In an increasingly integrated global economy, where state functions are often 'outsourced', the realization of women's economic and social rights requires a wider framework of accountability, which encompasses the private sector, States' actions outside their own borders and international organizations.
- Women's collective action strengthens accountability for women's human rights, by legitimizing these rights as issues of public concern and building the capacity of women who experience multiple forms of discrimination, to claim their rights.

### INTRODUCTION

This Report reflects on the 'progress of the world's women' at a critical moment, 20 years after the Fourth World Conference on Women in Beijing set out an ambitious agenda to advance gender equality. As the global community is defining the Sustainable Development Goals (SDGs) for the post-2015 era, it takes stock and draws lessons from policy experiences around the world to chart a forward-looking agenda for action.

Has the vision of gender equality set out in the Beijing Declaration and Platform for Action become a reality for women everywhere? This Report draws on experiences, evidence and analysis from diverse national and regional contexts to answer this question. It reviews women's gains in obtaining equality before the law, access to education and other social services; in increasing their visibility as political actors; in participation in paid work and its benefits; and in increased public recognition of the scale and severity of the violence they experience. But it also asks why progress in ensuring women's practical enjoyment of a range of economic and social rights has been so slow and uneven across countries and between social groups.

At a time when the world has witnessed such impressive gains in material wealth, why are millions of women denied their right to even basic levels of health care, water and sanitation? Why does living in a rural area continue to increase a woman's risk of dying in pregnancy or childbirth? Why are women still more likely than men to have no income security in their old age? And why are the inequalities among women widening, leaving millions of poor women behind?

In seeking to understand why progress in women's enjoyment of their rights has been

slow and uneven, this Report shares experiences from women's rights advocates and movements around the world. Their struggles underline how persistent and pervasive discriminatory social norms, stereotypes, stigma and violence remain, holding back women and girls everywhere from realizing their full potential.

#### Multiple and rising inequalities

The realization of women's rights cannot be separated from broader questions of economic and social justice. Militarism and violent conflicts, the global financial and economic crises, volatile food and energy prices, food insecurity and climate change have intensified inequalities and vulnerability, with specific impacts on women and girls. Dominant patterns of development have led to increasingly precarious livelihoods. As of 2011, 1 billion people live in extreme poverty<sup>1</sup> and many more survive without access to basic services and social protection, exposed to recurring economic shocks, ecological crises, health epidemics and armed conflict.

Alongside poverty and vulnerability, levels of inequality are rising both across and within countries.<sup>2</sup> The world is said to be more unequal today than at any point since World War II. The richest 1 per cent of the population now owns about 40 per cent of the available assets while the bottom half owns 1 per cent or less.<sup>3</sup> These inequalities—among the triggers of the 2008 economic crisis—have been further reinforced by the subsequent recession and austerity measures. Public spending cuts have shifted the burden of coping and caring into the household and onto the shoulders of women and girls.4 Rising levels of inequality compromise the advancement of women's rights by reinforcing inequalities among women, making it harder for them to join forces across class, racial and other divides.

#### No empowerment without rights

A wide variety of actors—bilateral and multilateral donor agencies, governments, civil society organizations and, more recently, the private sector—have embraced the goal of women's economic empowerment. Some see in women a largely untapped market of consumers, while others speak about the opportunity of 'unleashing the economic power and potential of women's as a means to solve the lingering problems caused by the global financial crisis and stalled growth.

Synergies between women's economic empowerment and wider prosperity clearly need to be nurtured. Increasing women's ownership and control over agricultural assets and productive resources is likely to have a positive impact on food security and livelihood sustainability for the whole household.<sup>6</sup> Women's participation in the workforce can enhance the competitiveness of export industries.<sup>7</sup> A fundamental question, however, is whether the presumed 'win-win' scenarios actually expand women's own practical enjoyment of their rights or simply harness women's time, knowledge and resourcefulness to serve development ends, with no benefit to women themselves.

Without a monitoring framework solidly anchored in human rights, it is difficult to know whether claims of empowering women stand up to scrutiny. Human rights standards—set out in a range of international treaties to which the great majority of governments have voluntarily signed up—provide a framework of binding principles to which countries must be accountable, irrespective of their economic, social and political characteristics. It is a framework that is centred on the rights and freedoms to which all are entitled by virtue of being human. This Report therefore underlines the centrality of women's human rights as both the 'end' and an effective 'means' of development.<sup>8</sup>

#### Indivisible rights, synergistic policies

This Report also underlines the indivisibility of rights. The focus is on women's socio-economic disadvantage, but economic, social, civil and political rights are deeply intertwined. When a woman leaves an abusive relationship, she wants

justice but also a safe place to live, medical care and a job so she can maintain an adequate standard of living for herself and any dependents she may have. Her rights to housing, health care and work are distinct but indivisible. Economic and social rights are closely interlinked with all other rights, especially the civil and political rights that enable women's organizing and claimsmaking. Conversely, an enabling economic environment is an important foundation for States' capacity to respect and fulfil other rights.

Not only are women's rights seamlessly connected, so are the actions that help advance them. In practice, economic and social policies have to work in tandem to be effective and to enable the realization of rights. Yet, there is a tendency in policy debates to artificially separate the two. The role of economic policies, especially macroeconomic policies, is seen primarily in terms of promoting economic growth, while social policies are supposed to address its 'casualties' by redressing poverty and inequality.

In fact, macroeconomic policies can support a broader set of goals, including gender equality and the realization of human rights. Macroeconomic management is essential to ensure the availability of resources to support the realization of rights and to provide economic opportunities. Conversely, social services, whether provided through government, private providers or unpaid care and domestic work, have economic effects. Investments in child development, education and health improve productivity and contribute to sustainable growth. Social transfers, such as pensions, family allowances and unemployment benefits, have positive multiplier effects on the economy, especially-but not only-during recessions.

#### Chapter overview and report structure

This Report aims to bridge the gap between global discussions of human rights, on the one hand, and the deliberation of policies to support gender equality and women's empowerment, on the other. Bridging this divide is essential if public policies are to rise to the challenge of making rights real for all women.

This chapter elaborates the Report's central and guiding concept: substantive equality for women. The first section discusses progress towards equality before the law in various domains, highlighting advances as well as setbacks, underscoring that having legal rights on the statute is no guarantee that women can actually exercise or enjoy those rights in practice. The second section draws on human rights principles and norms to elaborate on the understanding of substantive equality. It shows the need to address both direct and indirect forms of discrimination as well as structural inequalities that constrain women's enjoyment of rights.

Finally, the third section proposes a three-part framework for advancing substantive equality,

which requires progress in: redressing women's socio-economic disadvantage; addressing stereotyping, stigma and violence against women; and strengthening women's agency, voice and participation. The framework guides the Report's identification and assessment in subsequent chapters of the range of economic and social policies that are likely to enhance women's enjoyment of rights in relation to work and care (Chapter 2), social protection and social services (Chapter 3) and the macro-economy (Chapter 4). Tackling all three dimensions can lay the foundation for lasting transformation of social structures and institutions—families. markets, States—that currently hamper women's enjoyment of rights.<sup>10</sup>

## **EQUALITY BEFORE THE LAW:**

## PROGRESS, SETBACKS AND LIMITATIONS

Equality before the law is crucial for gender equality. Laws that establish that women and men have equal rights provide the basis for demanding and achieving equality in practice. They are a touchstone for political and cultural struggles, set standards and incentives for changes in social norms and attitudes and influence shifts in policy. It would be hard to find a country in the world that has successfully tackled entrenched gender or racial discrimination without any constitutional or legal reform. It is therefore not surprising that women's movements have so often mobilized to demand changes in the law.

#### **PROGRESS IN LEGAL REFORM**

Progress in achieving women's civil and political rights has been a key achievement of women's

movements. Within less than a century, women have gained the right to vote and to stand for office in virtually every country of the world. Progress is also evident in other areas of the law: as of 2014, 143 countries guarantee equality between women and men in their constitutions; 132 have equalized the minimum age of marriage (without parental consent) at 18 years or older, protecting girls from early marriage; at least 119 have passed legislation on domestic violence; and 125 have passed laws to make workplaces and public spaces safer for women by prohibiting sexual harassment (see Figure 1.1).

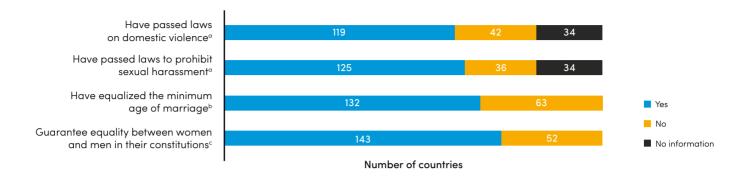
#### Reforming discriminatory family laws

Progress towards equality before the law has been less consistent on family laws, also called personal status laws. Often derived from customary or

Figure 1.1

Number of countries with or without select women's rights provisions, 2014

-> The majority of countries now have laws in place on some key aspects of women's rights



Source: a. OECD 2015. b. UN Women's analysis of statutory legal age of marriage data from UN Statistics Division 2014b. c. UN Women 2015.

Note: The number of countries that have passed laws on domestic violence and those prohibiting sexual harassment excludes countries where legislation is either planned, drafted or being reviewed. Domestic violence is gender-specific violence commonly directed against women, occurring in the family and interpersonal relationships, which can be in the form of physical, emotional or psychological, sexual, or financial or economic abuse. For the definition of sexual harassment, refer to Annex 3.

religious laws, family laws are of particular significance for women because they regulate gender and age hierarchies embedded within the 'private sphere' of the home, by shaping the rights and obligations of spouses in marriage and divorce, the relationship between parents and children, marital property, child custody or guardianship and inheritance. These laws shape power relations between women and men, parents and children and brothers and sisters. They also have a direct impact on women's ability to access and control resources. Reform to such laws, and changes in the practices that surround them, are necessary for women to be able to claim fundamental rights to personhood.

Data on equality between women and men in family laws covering 71 countries and spanning a 30-year time span (1975–2005) show that progress on this front has been mixed. While 18 countries started the period with family laws that were fully in line with gender equality, a further 15 had achieved this goal by 2005. Therefore, by 2005, women in 33 out of 71 countries had acquired equal rights within the family, enabling

them to make decisions about their children and to engage in employment without requiring the permission of a spouse, for example.

The remaining 38 countries covered by the study had not fully transitioned towards genderequal family laws by 2005. Some of these countries - including Morocco, the Republic of Korea and Turkey—began the period with extensive discriminatory provisions, but have since advanced significantly towards more gender-equal family laws. However, as of 2005, eight countries—Algeria, Bangladesh, Egypt, the Islamic Republic of Iran, Jordan, Malaysia, Pakistan and Saudi Arabia— had maintained highly discriminatory laws that, for example, endorse men's authority over women in marriage, give men greater rights over property and limit women's ability to file for divorce. 15 These countries span different regions but all apply a conservative interpretation of Islamic family law. By contrast, in Morocco, women's rights advocates were able to spearhead extensive reforms in family law that appealed to both Islamic and human rights precepts (see Box 1.1).

#### **BOX 1.1**

#### Women's collective action paves the way to legal reform in Morocco

In 2004, Morocco overhauled its Islamic family law, the *Moudawana*, as a result of longstanding mobilization by the women's rights movement. Women's rights activists first started to rally in the early 1990s, launching a grassroots campaign for *Moudawana* reform that collected over 1 million signatures. Minor reforms of the family law took place in 1993, but major changes were resisted. Shifts in political leadership in the late 1990s—including the victory of a socialist opposition party and the ascendance to the throne of King Mohamed VI—enhanced support for political liberalization and gender equality, enabling women's demands to be heard.

At the same time, growing public support for women's rights triggered a backlash from conservative Islamist groups. Women's rights advocates responded to this challenge by establishing alliances with other change-oriented forces, engaging in public awareness campaigns and framing their claims in ways that appealed to Islamic precepts as well as to universal human rights principles. The reformed 2004 law remains faithful to Islamic values and traditions while giving women significantly more rights. In particular, it introduces women's right to autonomous decision-making by abolishing the notion of male guardianship and the wife's duty of obedience; establishes equal rights and responsibilities in the family; and equalizes and expands women's and men's rights to initiate divorce.

The 2004 reform of the *Moudawana* paved the way for further changes in the law. Most significantly, the 2011 Constitution guarantees equality between women and men, prohibits all forms of discrimination against women and requires the State to promote women's rights in their entirety. While these momentous changes have been welcome, considerable work remains to be done in aligning all domestic laws with international human rights treaties to which Morocco is a State party and ensuring that all groups of women benefit from the equal protection of the law (see story: *Counting women in*).

#### Political agency is key to family law reform

What explains why some countries have made significant progress in legal reform but not others? Analysis of data across these 71 countries suggests that women's political agency, especially the influence of autonomous feminist movements, is an important catalyst for family law reform.<sup>17</sup> In both authoritarian and democratic settings, women's rights advocates have seized political opportunities for equality-enhancing legal reforms by establishing alliances with other actors, including government officials, lawyers, politicians and development practitioners. Civic pressure alone is not enough, however; there must also be receptivity on the part of the state for change to happen.

What factors determine the disposition of the state toward family law reform? Analysis reveals that there is a powerful association between the character of the state-religion relationship and the degree of gender equality in family law. In countries where the state plays an active role in upholding religious practices, doctrines and institutions, family law tends to discriminate against women. In contexts where political and ecclesiastical institutions are more separated, family law tends to be more egalitarian. This is not to suggest that religions are inherently patriarchal; they are only historically so (as are most secular traditions). The key finding is that religious doctrine is less likely to evolve and

adapt to changing social practices where it is upheld by the state. In such contexts patriarchal interpretations of religion get frozen, and it becomes hard to reform family law. Challenges to the religious interpretations endorsed by the law come to be seen as challenges to the entire institutional configuration, binding state power and religious authority.<sup>18</sup>

Historical legacies also influence the scope for legal equality. Countries that experienced communist rule often have gender-equal family laws due to communist governments promoting changes in women's roles in order to encourage full employment and to marginalize religion and traditional cultures. The legacy of British colonialism, by contrast, has been to stymie reform by creating multiple family laws on the basis of cultural identities of the communities

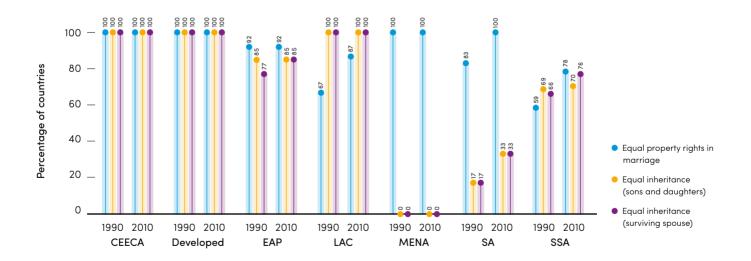
lumped together in post-colonial States. The existence of plural legal systems based on cultural or religious identity can pose particular challenges to women seeking justice.<sup>19</sup>

Even where progress towards equality in family laws has been achieved, sustaining this progress can be challenging, especially in countries where conservative forces and extremist groups that resist gender equality are gaining ground. These groups, in developed and developing countries alike, misuse religion, tradition and culture to reshape laws, state institutions and social norms to curtail women's and girls' human rights and entrench stereotypical gender roles, both within the 'private sphere' as well as in public life.<sup>20</sup> To resist this rollback and make it clear that culture and religion cannot be a justification for the violation of rights, alliances between women's

Figure 1.2

Gender equality in property ownership and inheritance law by region, 1990 and 2010

There has been progress in some regions, but in others discriminatory laws remain in place



Source: UN Women calculations using data from World Bank 2015c

Note: The indicator 'equal property right in marriage' measures whether there are gender-based differences in rights to own, manage or dispose of property for married women and men. However, the measure does not capture differences in how property rights are handled in the case of divorce. For instance, in a number of MENA countries women can own property within marriage, but their right to this property is not automatic upon divorce (see UNICEF 2011a). Equal inheritance (between sons and daughters) refers to whether there are gender-based differences in the rules of intestate succession (that is, in the absence of a will) for property from parents to children. And equal inheritance of surviving spouse means both spouses have equal rank and rights when it comes to inheriting assets in the absence of a will. Regions are as follows: CEECA (Central and Eastern Europe and Central Asia); Developed (Developed Regions); EAP (East Asia and the Pacific); LAC (Latin America and the Caribbean); MENA (Middle East and North Africa); SA (South Asia); SSA (sub-Saharan Africa). See UN Women regional groupings for the list of countries and territories included in each region in Annex 7.

rights advocates and other like-minded forces, whether in government or in national and global civil society, are key.

Another area of the law where customary and religious provisions are often influential is property ownership and inheritance. As Figure 1.2 shows, there has been significant progress between 1990 and 2010 in reducing legal discrimination against women regarding their ability to inherit and own assets in their own name – although here too progress has been uneven across regions. Central and Eastern Europe and Central Asia and Developed Regions have all but removed legal restrictions on women's property rights. There has also been tremendous progress in Latin America and the Caribbean. Countries in sub-Saharan Africa,

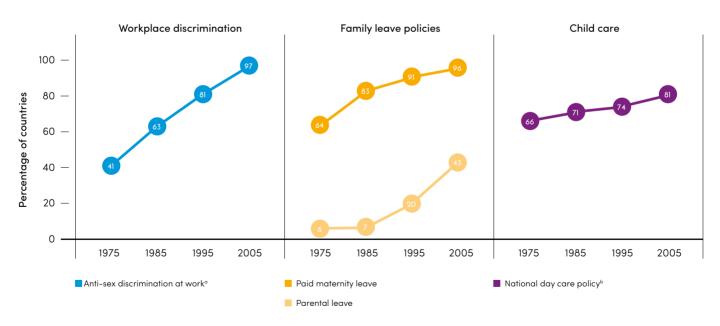
which began the period with the largest number of legal restrictions compared to other regions, have made significant strides in removing gender based differences in the right to own property. In contrast, progress in reducing gender disparities in legislation has been less impressive in the Middle East and North Africa and in South Asia.<sup>21</sup>

## Reforming women's legal status at work, parental leave and childcare

What about legal rights that shape women's access to paid work and equal conditions at work, maternity and parental leave and childcare policies? Based on analysis of more than a dozen laws and policies spanning 70 countries over three decades (1975–2005), a more recent study charts the uneven progress in these areas as well.<sup>22</sup>

Figure 1.3

Percentage of countries with legal provisions and policies, 1975–2005



Source: Htun and Weldon 2014.

Note: Based on a study of legal provisions and policies in 70 countries. Definitions, methodology and sample size differ from data used in Annex 3 (see statistical notes in the Annex).

"Measures whether there are laws in place that prohibit discrimination in the workplace, for instance, in hiring, pay, termination of employment, access to training, and equal participation in workplace governance/unions. "Measures whether a national or federal day care policy exists.

The number of countries with policies that formally entrench sex discrimination in the workplace—for example, by prohibiting women from working in certain types of jobs, doing night work or overtime—declined during this period.<sup>23</sup> In 1975, it was most typical not to take action to outlaw discrimination. By 2005, the opposite was true, with most countries outlawing workplace discrimination (see Figure 1.3). For example, in 1975 only about one third of countries had legislated for equal pay; by 2005 the proportion had gone up to 86 per cent.<sup>24</sup>

Similarly, as Figure 1.3 shows, the number of countries that provide paid maternity leave to working women has increased and there has been a dramatic expansion in parental leave. Moreover, by 2005, more than 81 per cent of countries out of the 70 studied had a national day-care policy in place and 43 per cent had committed to public day-care provision.<sup>25</sup>

As with family laws, women's movements have played a pivotal role in pushing for women's legal rights to work and at work. Women's organizing on their own behalf has played a critical part in triggering changes with respect to women's legal right to work—by prohibiting discrimination, for example, or promoting equality in hiring and promotion. Overall income levels were a significant factor for the adoption of maternity and parental leave provisions: without an adequate revenue base, countries are unlikely to adopt publicly-funded paid maternity leave.<sup>26</sup> Women's movements have also been influential in the development of childcare policy and have found useful allies on this issue among political parties with a redistributive agenda.

#### PERSISTENT INEQUALITIES IN PRACTICE

Gaps remain, but in many countries legal barriers preventing women from pursuing the same kind of opportunities and careers as men appear to be diminishing. Nevertheless, widespread gender segregation continues to confine women to the lowest paid segments of the labour market. At home and in their communities, women and girls

continue to assume the lion's share of unpaid care and domestic work. Gender inequalities with regard to earned income, wealth, time use and social security, documented in detail in Chapters 2 and 3, clearly indicate that something is terribly wrong: why are 'equal opportunities' not translating into equal outcomes? It is highly unlikely that women as a group would deliberately and consistently choose less remunerative livelihoods.<sup>27</sup> And even if women and men did 'freely choose' different livelihood options, why should the economic activities that women typically choose systematically attract a lower valuation in the market than those chosen by men?<sup>28</sup>

#### Discriminatory social norms

Even in countries where gender-equal laws have been put in place, power inequalities between women and men as well as gender stereotypes and discriminatory social norms are deeply embedded. In some contexts patriarchal structures and practices constrain women's ability to seek paid work, or even health care, and to participate in social and political life. Gender stereotypes reinforce norms of gender inequality such as the continued devaluation of 'women's work' or the belief that women and men should be confined to narrow and segregated social roles.<sup>29</sup>

In the labour market, stereotypes about suitable occupations for women and men serve to maintain the existing gender division of labour. Young women and men who move into occupations that are associated with the opposite sex risk disparagement or ridicule. Women who work in male-dominated sectors may find their performance devalued and their competence questioned. This, in turn, can affect their prospects for receiving promotion or pay awards.30 Men have little incentive to move into female-dominated occupations, given that those jobs often pay less than equivalent jobs that are male-dominated.31 Such stereotypes inevitably influence women and men's choices, even where legislation provides for 'equal opportunities'.

More broadly, social norms generally assume that women will take primary responsibility for domestic chores and the care of young children and other family members. This limits their participation in the labour market compared to men or confines them to lower quality and lower paid jobs and livelihoods that can be 'reconciled' with unpaid work, but often at great cost to women themselves.

The power of social norms is such that women sometimes do not claim their legal rights due to pressure on them to conform to societal expectations. For example, even where women can legally inherit land on an equal basis with men, a woman may forego this right in order to maintain good relations with her brothers, whose support she may rely upon in case of marital dispute, widowhood or economic need. This practice is prevalent in many parts of South Asia, especially when women are married far away from their birth villages.<sup>32</sup>

In 2005, India took a major leap forward by amending the Hindu Succession Act (1956) to grant daughters and sons equal inheritance shares to agricultural land at the national level. In practice, a number of factors have hampered implementation of these provisions on the ground. These include: resistance from brothers against their sisters inheriting parental land; the belief that the dowry constitutes the daughter's share of her natal family's property; complicated administrative systems; and women's own fragmentary understanding of their legal rights.<sup>33</sup> Even though most women reported wanting to inherit land, they were reluctant to upset their natal families, especially brothers.

To address the gap in the implementation of this important law requires efforts at multiple levels: legal literacy campaigns are needed to raise women's awareness of their entitlements and erode discriminatory social norms; and legal procedures need to be simplified and government functionaries trained to increase their responsiveness to women's land rights. Job creation and social protection measures would also help reduce women's dependence on family networks for their economic security.

#### Structural constraints

Where women have secured access to land, this does not always translate into remunerative livelihoods due to various structural constraints that they face. Even subsistence farming requires some capital to buy seeds and tools, but more remunerative cash-crop farming requires more generous outlays. Research from sub-Saharan Africa suggests that the sums of money required to make farming viable are beyond the reach of many women farmers. In addition, women face barriers to their engagement with markets (see Chapter 2).<sup>34</sup>

Gaining equal outcomes from equal rights legislation is particularly hard for poor working class, ethnic minority or indigenous women. Lack of awareness of their rights and social barriers may prevent such women from coming forward to pursue cases through the formal justice system.<sup>35</sup> For example, poor Dalit women in the Indian state of Uttar Pradesh are more likely to experience abuse by service providers, or to come under pressure to pay bribes, compared to wealthier or higher caste women. In such cases, they rarely lodge complaints due to fear of victimization and further abuse.<sup>36</sup> Similarly, migrant domestic workers face frequent violations of their rights at work. However, national labour laws often exclude them from coverage and residency laws stipulate that they have to be sponsored by their employers. Financial costs, language barriers and discriminatory attitudes among the judiciary further hamper their recourse to justice.37

In political life, women's equal rights to vote and to stand for political office are now recognized in the vast majority of countries. However, 'equal opportunities' do not become real just because formal barriers are removed.<sup>38</sup> Women continue to be excluded from political office by discriminatory attitudes and 'old boys' networks' in political parties, by lack of funds to run election campaigns and by family responsibilities that clash with the inflexible working hours of political institutions. In recognition of these structural constraints, quotas to increase women's representation have been

adopted across a number of developing and developed countries alike.<sup>39</sup>

The understanding that special measures are necessary to overcome the disadvantages that women face can be usefully extended to other domains. Indeed, the need for such measures, to achieve equality in practice has long been recognized in the international human rights system.

# SUBSTANTIVE EQUALITY IN HUMAN RIGHTS FRAMEWORKS

The international human rights system in general, and the Convention on the Elimination of All Forms of Discrimination against Women (CEDAW) in particular, recognizes the limitations of formal equality in delivering equality in practice. Within the human rights system and its associated treaties, there is strong support for going beyond formal equality and the provision of 'same treatment'.

The concept of substantive equality has been advanced in key human rights treaties to capture this broader understanding: that inequality can be structural and discrimination indirect; that equality has to be understood in relation to outcomes as well as opportunities; and that 'different treatment' might be required to achieve equality in practice (see Box 1.2). While formal equality refers to the adoption of laws and policies that treat women and men equally,

substantive equality is concerned with the results and outcomes of these: 'ensuring that they do not maintain, but rather alleviate, the inherent disadvantage that particular groups experience.'40

The concept of substantive equality arose out of the recognition that—because of the legacy of historical inequalities, structural disadvantages, biological differences and biases in how laws and policies are implemented in practice—formal equality is not enough to ensure that women are able to enjoy the same rights as men. To achieve substantive equality, therefore, requires both direct and indirect discrimination to be addressed. It also requires specific measures to be adopted that redress women's disadvantages and, in the longer term, the transformation of the institutions and structures that reinforce and reproduce unequal power relations between women and men.

#### **BOX 1.2**

#### Substantive equality as defined in the human rights system

Article 1 of CEDAW takes a first step towards advancing the notion of substantive equality in its comprehensive definition of 'discrimination against women':

(it) shall mean any distinction, exclusion or restriction made on the basis of sex which has the effect or purpose of impairing or nullifying the recognition, enjoyment or exercise by women, irrespective of their marital status, on a basis of equality of men and women, of human rights and fundamental freedoms in the political, economic, social, cultural, civil or any other field.<sup>41</sup>

This foundational definition prohibits discriminatory treatment (direct discrimination) as well as discriminatory outcomes (indirect discrimination); it also precludes discrimination that is intended (purposive) as well as unintended (discrimination in effect).<sup>42</sup>

The need to address equality of outcomes is clearly stated in article 3 of the Convention, which obliges States parties to take all appropriate measures

to ensure the full development and advancement of women, for the purpose of guaranteeing them the exercise and enjoyment of human rights and fundamental freedoms on a basis of equality with men.

This emphasis on equality of outcomes is further elaborated in the CEDAW Committee's landmark General Recommendation No. 25 on temporary special measures, which underlines the insufficiency of a 'purely legal or programmatic approach' for 'achieving de facto equality with men, which the Committee interprets as substantive equality.' Similarly, the Committee that monitors implementation of the International Covenant on Economic, Social and Cultural Rights (ICESCR), states that '(s) ubstantive equality is concerned, in addition, with the effects of laws, policies and practices and with ensuring that they do not maintain, but rather alleviate, the inherent disadvantage that particular groups experience'.

#### Addressing indirect discrimination

The CEDAW Committee's General Recommendation No. 25 on temporary special measures explicitly prohibits indirect discrimination 'which may occur when laws, policies and programmes are based on seemingly genderneutral criteria which in their actual effect have a detrimental impact on women'.

Gender-neutral laws, policies and programmes unintentionally may perpetuate

the consequences of past discrimination.
They may be inadvertently modelled on male lifestyles and thus fail to take into account aspects of women's life experiences which may differ from those of men. These differences may exist because of stereotypical expectations, attitudes and behaviour directed towards women which are based on the biological differences between women and men. They may also exist because of the generally existing subordination of women by men.<sup>45</sup>

In other words, 'discrimination includes any treatment that has the effect of nullifying the enjoyment of human rights by women in all spheres, though such discriminatory effect was not intended'. Thus, even where unequal outcomes cannot be attributed to particular, conscious acts, this does not mean that discrimination is not happening. This contrasts with a narrow understanding of discrimination as the intended acts of individuals, which suggests that if there is no intent then there cannot be discrimination.

An example is the austerity measures adopted since 2010 in many countries across the world to reduce budgetary deficits. These do not specifically intend to hurt any particular group, but evidence suggests that they are strongly biased against low-income households, and especially against women within them.<sup>47</sup> In the January 2015 Universal Periodic Review (UPR) by the Human Rights Council, for example, Spain came under criticism from its peers for the harsh impact of its austerity measures, especially on women, migrants, people with disabilities and children.<sup>48</sup> The concept of indirect discrimination serves to emphasize how seemingly 'neutral' policies or practices can act to put some groups at a disadvantage due to structural and historical inequalities.

#### The need for temporary special measures

CEDAW also makes it clear that non-identical treatment aimed at redressing women's disadvantages may be necessary to facilitate the achievement of substantive equality for women. 49 The idea that 'same treatment' is not sufficient to achieve substantive equality and non-discrimination is also recognized by other human rights treaties, such as the Convention on the Elimination of Racial Discrimination (CERD), which recommends 'special measures' to be put in place (article 1).

Article 4(1) of CEDAW promotes the use of 'temporary special measures', which are aimed at 'accelerating de facto equality between women and men' by remedying the effects of past or present discrimination against women

and promoting the structural, social and cultural changes necessary for the realization of women's substantive equality. The CEDAW Committee has clarified that such measures should 'not be deemed necessary forever, even though the meaning of 'temporary' may, in fact, result in the application of such measures for a long period of time'. The Committee goes on to explain that such measures may be discontinued 'when their desired results have been achieved and sustained for a period of time'.<sup>50</sup>

To enable the equal enjoyment of rights, States must take positive steps to eliminate all forms of discrimination against women, including structural and indirect discrimination. In doing so they can build on the foundations of formal equality, but also need to go further to ensure that the effects of laws, policies and practices redress the disadvantage that women experience.

## WHO HAS OBLIGATIONS TO UPHOLD WOMEN'S ECONOMIC AND SOCIAL RIGHTS?

In addition to CEDAW, which is a vital reference point for understanding the meaning of gender equality, the International Covenant on Economic, Social and Cultural Rights (ICESCR) and the work of the committee that supervises its work, are also essential to understanding and addressing women's economic and social rights.<sup>51</sup> The ICESCR covers the realization of economic and social rights in great depth. Specifically, it addresses the rights to work and to just and favourable conditions of work (articles 6 and 7), the realization of which is extensively explored in Chapter 2 of this Report. The Covenant also includes the right to social security and an adequate standard of living (articles 9 and 11), which are tackled in Chapter 3. In several of its articles the Covenant makes specific references to women's rights, including to equal pay (article 7) and paid maternity leave (article 10).

The international human rights system has helped clarify the duties of States to respect, protect and fulfil rights.<sup>52</sup> The obligation to respect

requires them to refrain from interfering directly or indirectly with the enjoyment of human rights. The obligation to protect requires them to take measures that prevent third parties, including individuals and the private sector, from interfering with the enjoyment of rights. Finally, the obligation to fulfil requires them to adopt appropriate measures towards the full realization of rights.

States, therefore, have a proactive role to play as arbiters of social and economic rights. For example, when health services are provided by third parties such as private providers, as is often the case, the State is required to regulate these actors to ensure that the availability, accessibility,

acceptability (including affordability) and quality of health care are not compromised. By the same logic, the State has a duty to regulate the conduct of employers in order to ensure the realization of the various rights to which workers are entitled. The obligation to fulfil means that when individuals cannot realize their right to, for example, social security through existing contributory systems, for reasons that are beyond their control, then the State has the duty to establish 'non-contributory schemes or other forms of social assistance' to ensure that everyone can enjoy their right. Box 1.3 describes other key obligations of the State with respect to economic and social rights, discussed in more detail in Chapter 4.

#### **BOX 1.3**

State obligations under the International Covenant for Economic, Social and Cultural Rights (ICESCR): Accountability for what?

The ICESCR spells out a number of obligations that States must comply with to realize the rights specified in the treaty. According to article 2(1) State parties must take steps 'individually and through international assistance and cooperation ... to the maximum of available resources, with a view to achieving progressively the full realization of the rights' recognized in the Covenant.

Although steps to fulfil economic, social and cultural rights may be undertaken progressively, States should apply the 'maximum available resources' to advance as swiftly as possible using both national and international resources.<sup>54</sup> United Nations special rapporteurs have clarified the importance of taxation in this regard, underlining the need to widen the tax base, tackle tax abuse, reassess the contribution of corporations and ensure the sustainable use of revenues generated from natural resources.<sup>55</sup>

According to the Committee on Economic, Social and Cultural Rights (CESCR), State parties have a 'core obligation to ensure the satisfaction of, at the very least, minimum essential levels of each of the rights.'56 The provision of minimum essential levels is an immediate obligation. This is a helpful complement to CEDAW: it clarifies that not only do gender gaps in enjoyment of rights matter, so does the level of enjoyment of rights. It also means that it is the duty of the State to prioritize the rights of the poorest and most vulnerable, particularly in relation to minimum essential levels of food, education and health.<sup>57</sup> Even in times of severe resource constraints, States must ensure that the rights of vulnerable groups are fulfilled.<sup>58</sup>

States must also guard against deliberate retrogression (backsliding)—for example, cuts to expenditures on public services that are critical for the realization of economic and social rights or cuts to taxes that are necessary to fund such services.<sup>59</sup> Even in the context of economic crisis, governments are required to apply these principles.<sup>60</sup>

Another immediate obligation is ensuring non-discrimination in the enjoyment of economic, social and cultural rights.<sup>61</sup> This means any steps that a State takes to progressively realize such rights must be non-discriminatory in both policy and effect.

Finally, the right of individuals to participate is an 'integral component' of any policy or practice that seeks to meet the State's obligation to ensure the equal rights of women and men to the enjoyment of all human rights.<sup>62</sup>

#### Enlarged web of accountability

Under international human rights law, States are primary duty-bearers with respect to the protection and fulfilment of the rights of those within their jurisdiction. At the national level, human rights are the concern of all ministries—not only health, education, housing and employment but also finance, planning, trade and central banks—as well as local, municipal and regional governments.

However, in today's increasingly integrated global economy, where States are also undergoing political decentralization and 'outsourcing' public service provision and other functions, state accountability for human rights lies within 'a larger web of accountability'.<sup>63</sup> The latter encompasses not only the range of state agencies operating at different levels but also the private sector, other governments and international organizations.

Non-state actors are answerable to the wider public for how their actions affect the realization of human rights, including social and economic rights. This particularly applies to the private sector, which has an important role to play in economic development and employment generation.

The turn to 'corporate social responsibility' (CSR), and later to corporate accountability, is part of

a response not only to market failure but also to 'the perceived or real inability of governments, particularly in developing countries, to be effective agents of regulation and development, and providers of essential goods and services.' <sup>64</sup> The corporate accountability agenda has evolved considerably over the past two decades to encompass more companies and industries and a broader set of issues, including labour rights, and also to involve trade unions and other civil society organizations alongside companies. <sup>65</sup>

The percentage of companies involved is still very small, however, and CSR initiatives are more prevalent in sectors where there is concern about 'reputational risk' among developed country consumers (e.g., toys, electronics or horticultural products). There is a risk that well-intentioned monitoring initiatives create 'enclaves of good practices' that have few linkages to the rest of the economy. 60 Ongoing efforts to improve corporate accountability must not divert attention from the need for better regulation and enforcement in all sectors, not just those that produce for export. 67

Assessments of the long-term effects of voluntary private sector initiatives on working conditions point to some positive impacts in terms of worker health and safety, payment of minimum wages

and reduction of unreasonable overtime but much weaker impacts on gender equality, wage discrimination and freedom of association.<sup>68</sup> Furthermore, benefits tend to be limited to regular and permanent workers and fail to reach casualized workforces, especially the large numbers of female temporary and contract workers who work at several degrees of separation from parent firms. 69 But voluntary self-regulation is most vulnerable to criticism for its record on enforcement.<sup>70</sup> Existing CSR initiatives are unable to ensure the compliance of companies with established human rights standards. In particular, they lack the capacity to impose meaningful sanctions or stipulate appropriate remedial action.71

These failures were starkly shown by the 2013 Rana Plaza factory collapse in Bangladesh, in which more than 1,000 workers were killed. After vears of voluntary initiatives to clean up garment global value chains, this disaster has finally spurred stronger action including the binding Bangladesh Accord on Fire and Building Safety, which makes companies legally responsible for making factories safe (see story: Out of the ashes). Meanwhile, at the global level, the 2011 endorsement by the Human Rights Council of the Guiding Principles on Business and Human Rights,<sup>72</sup> which affirms that business enterprises have at the very least a duty to respect all human rights in their operations under a 'do no harm' standard, is a promising development that may strengthen the accountability of business for human rights.

The actions or omissions of transnational corporations, international and regional financial institutions, multilateral development banks, credit rating agencies and private foundations can limit the policy space for States to meet their human rights obligations. In addition, global inequalities mean that actions and omissions by the more powerful States will have adverse repercussions on the capacities of smaller and less powerful States to meet their human rights obligations.

In 2013, high-income countries accounted for only 18 per cent of the world's population but

generated close to 70 per cent of global income.<sup>73</sup> The failure of rich countries to regulate volatile financial flows, which triggered the 2008 financial crisis, not only plunged their own economies into recession but also had knock-on effects on the rest of the world. The fiscal deficits that resulted from the crisis have led both developed and developing countries to cut back on public social expenditure, which is threatening to increase poverty and gender inequality.<sup>74</sup> There is a need therefore for a set of principles on extra-territorial obligations that provides standards to make governments, international financial institutions, intergovernmental organizations and transnational corporations accountable for actions that affect the realization of rights across the world. This issue is discussed in more detail in Chapter 4.

In recognition of the transformations that are taking place within, below and above the State, a multidimensional understanding of human rights accountability is beginning to emerge. While this creates more complex lines of accountability, States remain primary duty-bearers and must create conditions in which people under their effective jurisdiction can enjoy their rights, including their economic and social rights.

## DEMANDING ACCOUNTABILITY FOR WOMEN'S RIGHTS

The notion of substantive equality is premised on an enabling State, one that has positive duties to protect and fulfil rights. But how can these principles be made real so that they define state action on the ground? Some would argue that there is a paradox here: States, which are seen as the main duty-bearers and guarantors of rights, may have neither the capacity nor the political will to protect and promote rights. Worse, they often violate the rights of more disadvantaged social groups. The process of translation—of rights into policies and of policies into real changes in women's lives—has been extremely uneven around the world.<sup>76</sup> How can human rights be used to create the kind of States that respect, protect and fulfil human rights, and women's rights in particular?

International human rights mechanisms can be very useful in reminding States of their duties vis-à-vis women. In its July 2013 concluding observations on the United Kingdom, for example, the CEDAW Committee raised concerns about the way in which austerity measures adopted by the Government have led to 'serious cuts in funding for organizations that provide social services to women', as well as budgetary cuts in the public sector that 'disproportionately affect women, owing to their concentration in this sector'.<sup>77</sup>

The fulfilment of human rights is sometimes seen as being contingent on a democratic framework, its minimal conditions being the universal right to participate in elections both as voters and as representatives, regular and free elections, free association and free media.<sup>78</sup> In practice, however, the relationship between rights activism and democracy works in more complex ways.<sup>79</sup>

First, human rights activism on a global level has been so successful that even States that are not formally democratic are signatories to at least some human rights treaties. This creates the possibility for advocates to campaign for measures to support the realization of women's rights even in non-democratic or weakly democratic political systems. In the process by which States compile their national reports for the CEDAW Committee, for example, women's rights advocates have the opportunity to prepare their own shadow reports, to comment on the official government report and to campaign for greater policy attention. Activists have used this process and their governments' commitments under CEDAW to leverage positive change for women's rights: from family law reform in Fiji in 2003 and Morocco in 2004 (see Box 1.1) to the lengthy campaign for legislation against sexual harassment in India, which was finally successful in 2012.80

This is not to deny that civil society faces huge challenges where freedom of expression and association and the right to information are weak and where mechanisms for holding governments accountable for the violation or inadequate realization of rights are feeble or absent. Civil

and political rights are critical if conditions for accountability are to exist and flourish.<sup>81</sup> But even where national political systems are not formally democratic, localized forms of organizing can take place around, for example, labour rights, social rights or women's civil and political rights. Rights advocacy does not have to wait for a fully-fledged democratic regime to emerge. In fact, the process of claiming rights can itself contribute to building state accountability for women's rights.<sup>82</sup>

Second, even in formally democratic settings, the idea of human rights may not be enthusiastically embraced by all. The struggle for human rights has often had to contend with two critical sets of challenges: one is that States may have little or no accountability, especially to poor and disadvantaged social groups; and the other is that inequalities—of gender, race, class, ethnicity and sexual identity—may have become so normalized that they are not perceived as unjust even by those who are most subordinated or who suffer most from discrimination.<sup>83</sup>

## The importance of women's collective action

The presence of women's organizations can make a significant difference on both these fronts by legitimizing women's rights concerns within public policy-making; putting onto the public agenda concerns that were hitherto hidden or deemed 'private', such as violation of women's sexual and reproductive rights; and fostering the capacity of those who experience multiple forms of discrimination to engage in forms of advocacy that resonate with their experience.84 This is evident in grassroots work by non-governmental and women's organizations in urban slums, rural villages and marginalized migrant communities that seeks to create the time and space for women to meet and discuss their situation and constraints and channel their recommendations on how they would like to change things for the better.

Indeed, the relevance of human rights does not lie exclusively in how they are used to inspire new legislation, whether nationally or internationally.<sup>85</sup>

Those whose human rights have been violated can also use them to assert their moral claims. Activists can employ them as a tool to monitor policies or do advocacy work in order to advance the effective reach of acknowledged human rights. Public debate, political campaigns and collective organizing around human rights are also important means to question discriminatory social norms, unequal power relations and unequal distribution of resources and to encourage poor and marginalized women to see themselves as rights holders. Work with marginalized communities must begin with the realities of women's lives and create the space for critical reflection and sharing of experiences. In doing so activists may not always use the language of human rights as their starting point, preferring to employ notions of fairness and dignity that resonate better with grassroots women.86

Going back to the issue of legal rights with which this chapter began, the reason for putting women's economic and social rights into law is not only to make them justiciable in court; it can also create the political and societal momentum to ensure that women's rights can be enjoyed in practice. When economic and social rights are recognized in constitutions and enshrined in laws, it helps build political legitimacy behind them. It can also create a horizon of societal expectations and spur public action. It can help women engage with those who administer the laws and programmes that shape their lives, be they land registration officers, health service providers or public school teachers and administrators.<sup>87</sup>

## SUBSTANTIVE EQUALITY FOR WOMEN:

## A FRAMEWORK FOR ACTION

As the previous sections have shown, a key challenge around the world is transforming formal rights into reality to enable women's practical enjoyment of their human rights. This is how substantive equality can be achieved. Public action is fundamental to support this process. Based on the work of Sandra Fredman and elaborated by Fredman and Goldblatt (2014), this section proposes a framework, derived from human rights treaties as well as the work of the treaty bodies, to support governments and other key actors to make this change happen.88 The framework identifies three interconnected dimensions along which actions need to be taken in order to transform existing structures and institutions so that all women are able to enjoy their rights:

## Redressing women's socio-economic disadvantage

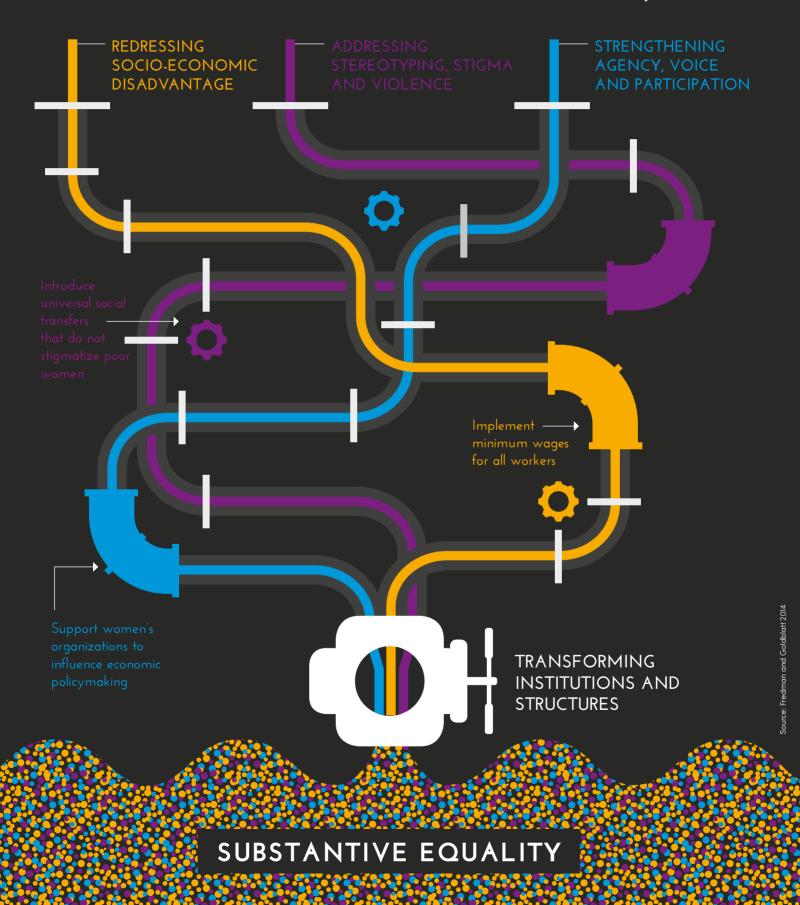
Addressing stereotyping, stigma and violence

Strengthening women's agency, voice and participation.89

This Report puts the spotlight on the first dimension—redressing socio-economic disadvantage—and the achievement of women's economic and social rights. But as Figure 1.4 shows and the following chapters make clear, women cannot enjoy these rights without action to address stereotyping, stigma and violence and strengthen women's agency, voice and participation.

Figure 1.4

A FRAMEWORK FOR UNDERSTANDING SUBSTANTIVE EQUALITY



Stereotyping, stigma and violence are pernicious means by which gender hierarchies, whether in the labour market or in day-to-day life, are held in place and reinforced. Tackling these is necessary to break down barriers that prevent women from exercising their rights to work and social security, for example. The strengthening of women's agency and collective voice is an important goal in its own right and has also been a driver of changes in laws, policies and practices that enable the realization of economic and social rights. The lasting transformation of social structures and institutions is possible when changes along these three dimensions—of resources, respect and agency—intersect and work in concert.

The remainder of this chapter reviews overall progress towards substantive equality along these different dimensions to set the scene for the more detailed analysis of public policies in subsequent chapters. It addresses three questions: Are economic and social policies redressing women's socio-economic disadvantage? Are public policies addressing deeply entrenched gender stereotypes, stigma and violence? And does the process of public policy formulation create spaces for different groups of women to act collectively and have their voices heard by policy makers?

## REDRESSING WOMEN'S SOCIO-ECONOMIC DISADVANTAGE

Women's socio-economic disadvantage is reflected in pervasive gender inequalities in earned income, property ownership, access to services and time use. The absence of sex disaggregated data makes it difficult to establish if women are, across the board, more likely to live in poverty than men (see Box 1.4). But, globally three quarters of working age men are in the labour force compared to half of working age women. And among those who are employed, women constitute nearly two thirds of contributing family workers, who are employed in family businesses and farms, but receive no direct pay. 90 Globally, women earn on average 24 per cent less than men (see Annex 4) and are less likely than men to receive a pension (see Annex 5). This translates into

large lifetime inequalities in income between women and men (see Box 2.4). Yet in all regions women work more than men: on average they do at least two and a half times more unpaid care and domestic work than men, and if paid and unpaid work are combined, women work longer hours than men in nearly all countries (see Annex 3).

The root causes of these inequalities lie in unequal power structures that are sustained by laws, social norms and practices, market forces and public policies within both the 'private sphere' of home and family and the public arena. Both economic and social policies have a role to play in tackling the causes of these inequalities. Policies need to pay particular attention to ensuring the enjoyment of rights by women and girls from disadvantaged and poorer households who face multiple forms of discrimination.

How far have public policies supported the progressive realization of women's economic and social rights over the past decade? Overall women have made important social gains in many countries in terms of access to education and, to a lesser extent, health services and employment. But it has been difficult to sustain these gains and to translate them into an adequate standard of living. Economic policies have either undermined women's social gains or failed to support them through improved labour market opportunities. Gender gaps are narrowing in some domains, but entrenched and growing wealth inequalities mean that poorer women are being left behind. To sustain and amplify women's hard-won gains requires a different set of economic and social policies, as the following chapters will elaborate.

#### Gaps between rich and poor women and girls

Disaggregated data collected to monitor progress towards the achievement of the Millennium Development Goals (MDGs) since 2000 show that there has been progress for women overall in access to education and health in all regions. <sup>91</sup> Nevertheless, country level data show that this progress has been very uneven among different social groups. Particularly alarming is that in many countries a gap remains, or is widening,

#### **BOX 1.4**

#### Gender and poverty: What do we know?

Poverty remains a serious global challenge. There has been progress in reducing extreme poverty since 1990, but 1 billion people—or around 15 per cent of the world's population—were still living in extreme poverty in 2011. It is unknown how many of those living in poverty are women and girls. <sup>92</sup> In part this is because the headcount measure of extreme poverty (\$1.25 a day) is estimated using aggregate household level income or consumption data, which makes it difficult to estimate individual rates and hence gender differences in the incidence and severity of poverty.

In the absence of data on individual poverty rates, a proxy measure of women's risk of poverty has been developed where the percentage of working age women living in poor households (defined as the bottom 20 per cent of households) is compared to the percentage of working age men in such households. Using this measure, as Figure 1.5 shows, women are more likely to live in poverty in 41 out of 75 countries with data. Many factors contribute to women's heightened vulnerability to poverty, including unequal access to paid work, lower earnings, lack of social protection and limited access to assets, including land and property (see Chapters 2 and 3).

An analysis of the characteristics of poor households indicates that countries where women are at greater risk of poverty also tend to have an over-representation of 'female-only' households (i.e., those with no male adults) among the bottom 20 per cent. This suggests a greater risk of poverty among separated women, widows and single mothers, including heads of household without a male partner.<sup>94</sup>

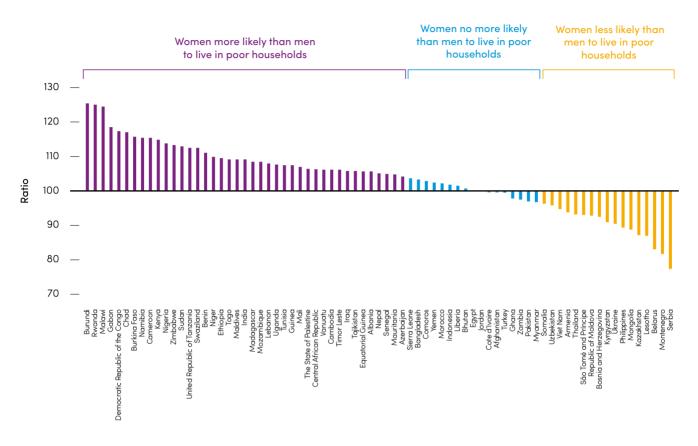
Even where women and men are both just as likely to live in a poor household, women are more likely to be deprived in other key areas of well-being, such as education, and less likely to have an independent source of income through paid work (see Annex 1), which can result in the uneven distribution of power and resources within the household.

Latin America and the Caribbean is the only region where analysis of the poorest households by gender composition has been done over time. It shows not only that women outnumber men among those living in households below the poverty line but also that the proportion of women compared to men in poor households has increased over time: from 108.7 women for every 100 men in 1997 to 117.2 women for every 100 men in 2012. This upward trend has taken place in the context of declining poverty rates for the region as a whole: 44.8 per cent of people lived below the poverty line in 1997 compared to 32.7 per cent in 2012. New social policies directed to the poorest segments of the population have contributed to reductions in poverty in the region, but their impact varies depending on the reach of programmes and the size of transfers.<sup>95</sup> Furthermore, the poorest women still face major barriers in accessing decent work. Greater efforts are therefore needed for the realization of women's rights to and at work if they are to benefit equally from economic growth and poverty reduction.

Figure 1.5

Ratio of the share of women to men of prime working age (20–59 years) in the poorest 20 per cent of households

—> Women are more likely than men to live in the poorest households in 41 out of 75 countries



Source: UN Women calculations using latest available data from Demographic and Health Surveys (DHS) and the Multiple Indicator Cluster Survey (MICS).

Note: This indicator is weighted by the ratio of female to male aged 20-59 in all households to take into account the fact that women may be overrepresented in the entire population. See Annex 1 for details. Values above 103 indicate that women are over-represented in the poorest quintile. Values below 97 indicate that men are over-represented in the poorest quintile. Values between 97 and 103 indicate parity. 'Poor households' refers to the bottom 20 per cent of households, using the wealth asset index as a proxy measure in DHS and MICS.

between the access to health services of the poorest groups of women compared to women from the better-off social groups.

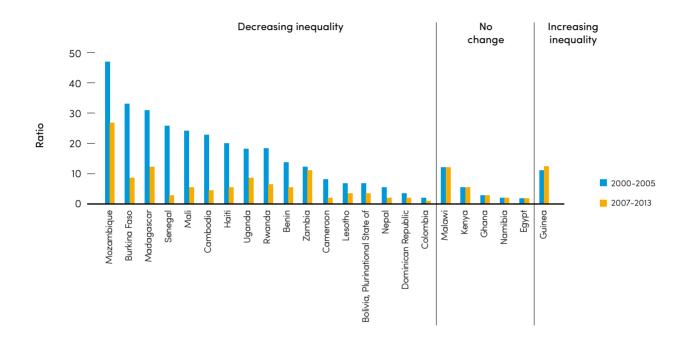
The picture is more positive with respect to wealth-based inequalities in girls' attendance in secondary school. The investments in education made since the adoption of the MDGs have contributed to reducing gender gaps in enrolment at both primary and lower secondary levels in developing countries, although drop-out rates remain high in some contexts, especially among girls. <sup>96</sup> There has also been significant progress in reducing gender gaps in gross enrolment at the upper secondary level.

These investments have narrowed the gaps in educational attendance between rich and poor, but have not succeeded in closing them. Based on data from 23 countries, Figure 1.6 shows that net attendance in secondary school was, in most cases, significantly lower for girls in the poorest quintile than in the richest quintile in the early 2000s. The almost all of these countries, wealth-based inequalities in attendance have narrowed over the past decade, but they remain very significant in some. In Mozambique, for example, girls from the highest wealth quintile were still 27 times more likely than girls from the poorest wealth quintile to be attending secondary school in 2011, down from 47 times in 2003.

Figure 1.6

Ratio of net secondary attendance rates of girls in the richest wealth quintile to girls in the poorest quintile, 2000–2005 and 2007–2013

→ Inequality in secondary school attendance between the richest and poorest girls has declined in most countries, but large disparities remain



Source: UN Women calculations using data from DHS.  $^{\rm 98}$ 

Disparities across regions also remain wide. Between 2000 and 2012, the gender parity index (GPI) in net secondary enrolment increased from 0.92 to 0.96 overall, but GPI values ranged from a high of 1.07 in Latin America and the Caribbean (denoting an advantage for girls) to a low of 0.87 in sub-Saharan Africa.<sup>99</sup> The heavy focus on increasing enrolments in recent years, in the drive towards achieving the MDGs, has also arguably come at the cost of attention to the quality of education. The United Nations Educational, Scientific and Cultural Organization (UNESCO) reports that at least 250 million of the world's 650 million primary school age children

are not learning the basics in reading and mathematics.<sup>100</sup> Several country studies show that gender, rural location and poverty play a key role in determining learning outcomes.<sup>101</sup>

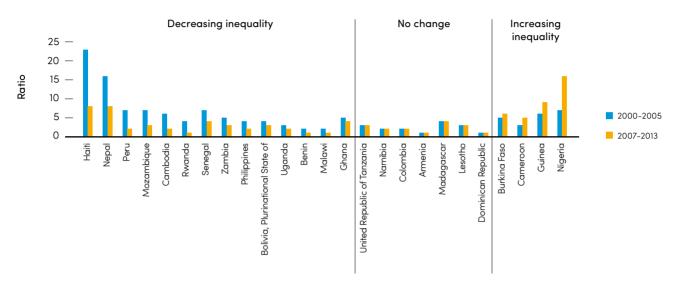
#### Slow progress in health

Progress has been slower in women's health outcomes. There are serious challenges in obtaining data on maternal mortality, but globally there were an estimated 289,000 maternal deaths in 2013, down 45 per cent from the level in 1990. This is a very significant decline but far short of the MDG target to reduce the maternal mortality ratio by three quarters

Figure 1.7

Ratio of skilled assistance rates of women in the richest wealth quintile to women in the poorest quintile, 2000–2005 and 2007–2013

→ Inequality in access to skilled assistance in childbirth between the richest and poorest women has decreased in some countries, but disparities remain



Source: UN Women calculations using data from DHS.<sup>103</sup>

Note: Skilled assistance refers to assistance by a doctor, nurse or midwife during delivery for all births during the last 5 years.

by 2015. High levels of maternal mortality persist particularly in sub-Saharan Africa and South Asia, which together accounted for 86 per cent of total maternal deaths in 2013.<sup>104</sup> Such deaths are largely preventable. They are linked to the low status of women, as well as inadequate health services in developing countries, including low rates of skilled attendance at delivery, women's lack of access to emergency obstetric care, unsafe abortions, and the lack of health care for underlying conditions such as malaria and HIV and AIDS, which lead to complications in pregnancy.

Patterns and trends in the percentage of births that were assisted by a skilled health professional in 25

countries since the early 2000s suggest significant and ongoing disparities in women's access to health services, as shown in Figure 1.7.105 In all 25 countries, women from the poorest quintile had less access to a skilled professional during childbirth than those from the richest quintile throughout the 2000s. The gap has narrowed in 14 countries, showing that poorer women were catching up, but in 11 countries the gap either did not change or is larger than it was in the early 2000s, indicating that the poorest women were being left behind. In Nigeria, for example, at 82 per cent, skilled birth assistance for the richest quintile did not change much between 2003 and 2013, but the situation for the poorest quintile has actually worsened with a decline from 11 to 5 per cent.

## Crisis and austerity are jeopardizing women's economic and social rights

The 2008 global economic crisis and the austerity policies that followed in many countries since 2010 have further curtailed progress towards the realization of women's economic and social rights.<sup>106</sup>

Overall, employment expansion in the 2000s has been sluggish, and the rise in female labour force participation has slowed down after significant growth in previous decades. Gains in women's rights at work are limited: in sub-Saharan Africa and South Asia, particularly, the majority of working women remain concentrated in low-paid, low-quality forms of employment that do not provide even basic rights at work (see Chapter 2).

Particularly in developed countries, there has been retrogression in social and economic rights. Industries where men were strongly represented—such as construction and finance—were most severely affected by the crisis. As a result, the gender gap in unemployment narrowed in the immediate aftermath of the crisis through a process of levelling down: more men lost jobs than women. However, where economic recovery is taking place—for example in the United States of America (United States)—men's employment is recovering faster than women's.<sup>107</sup>

The effects of crisis and austerity policies were less acute in developing countries, but they did put a brake on employment creation and on public investment in infrastructure and services. In Asia. women have been much more affected than men by job losses due to their concentration in the export-oriented manufacturing sector, which has been particularly hard hit.<sup>108</sup> Moreover, the persistence of high and volatile global food prices following the 2008 price hikes has affected the rights of millions of people to food and to an adequate standard of living. Faced with higher food prices, households are shifting to cheaper and lower-quality food items and eating less diverse diets, which often means additional time and effort expended by women in buying and preparing food.<sup>109</sup>

With the onset of austerity measures since 2010, there have also been significant cutbacks in government spending on welfare services and benefits. Spending on child benefits, for example, which had peaked in Europe in 2009, fell back to below 2008 levels.<sup>110</sup> In developing countries, cuts have affected subsidies for food, fuel, electricity and transport and threatened the expansion of emerging social protection programmes.<sup>111</sup> These effects of economic crisis and austerity continue to be felt and may continue to jeopardize the realization of women's economic and social rights in the coming years.<sup>112</sup>

### ADDRESSING STEREOTYPING, STIGMA AND VIOLENCE

Stereotyping, stigma and violence often compound material disadvantage and prevent women from accessing services and opportunities that could improve their position. Being subjected to violence, for example, is not only a violation of one's dignity and physical and mental well-being but can also lead to homelessness and poverty. 113 Preventing maternal mortality is not simply about scaling up technical interventions or making health care affordable but is also about addressing stigma and discrimination on the part of service providers that can influence women's decisions to seek reproductive health-care services. 114

Gender stereotyping translates into gender segregation first in the education system and subsequently in the labour market. Girls are still less likely than boys to choose scientific and technological fields of study and, when they do, are less likely to take up high-paying jobs in those fields. These 'choices' are informed by stereotypes about suitable occupations for girls rather than based on ability. Similarly, in the labour market, women are over-represented in clerical and support grades, rather than in managerial roles, as well as in 'caring' professions, which tend to be low paid (see Chapter 2).

Gender stereotypes also shape how women and men allocate their time between paid and unpaid care and domestic work as well as between work and leisure. Stereotypes that define caregiving as quintessentially female (and maternal) seem to be much harder to dislodge than those around breadwinning, previously seen as a male domain.<sup>117</sup> Increasing numbers of women are adopting what are widely seen as masculine lifestyles and patterns of work by engaging more intensively in the labour market. However, men are not, to the same extent, taking on greater responsibility for unpaid care and domestic work, widely seen as 'feminine'. Gender aaps in unpaid work are narrowing in developed countries, but they remain starker than those in market-based work virtually everywhere.118

Described as 'a process of dehumanizing, degrading, discrediting and devaluing people in certain population groups'. 119 stiama is a weapon employed by the powerful to define what is 'normal' or 'acceptable', as a means to uphold their position in relation to a subordinate group. Stigma and even violence are often used to enforce stereotypes and social norms about 'appropriate' female and male behaviour.<sup>120</sup> Stigma is frequently invoked where gender intersects with other characteristics including disability and sexuality as well as poverty, race, caste, ethnicity and immigrant status. For example, immigrant, ethnic minority women working in domestic service are often stigmatized as being backward, dirty or carrying diseases, thereby justifying their subordinate position vis-à-vis their employers.<sup>121</sup> Stigmatization has far-reaching consequences for the realization of economic and social rights: it renders the needs of certain groups and individuals invisible, pushes them to the margins of society and excludes them from access to resources and services, as Chapter 3 shows.<sup>122</sup>

#### Addressing violence against women

Men's use of violence against women is widespread across all countries and socioeconomic groups. Globally, one in three women reports having experienced physical and/or sexual violence at some point in their lives, usually perpetrated by an intimate partner.<sup>123</sup> Changes in the prevalence of violence against women over time are hard to assess given a paucity of reliable and comparable data, but there is no doubt that it continues to be a very widespread problem.

Over many decades, women's rights activists and researchers have documented how gender inequality and men's power over women create a conducive context for the perpetration of violence against women. As girls and women have entered schools, workplaces, public transport and marketplaces in greater numbers, they are frequently subject to unwelcome scrutiny, harassment and even assault. Violence is also used as a way to punish nonconformity with dominant gender stereotypes, for example in relation to sexual orientation (see Box 1.5).

Violence against women also tends to increase during periods of upheaval and displacement associated with armed conflict and natural disasters, as well as in times of crisis and instability, when people are dealing with uncertainty.

For example, domestic violence may increase when men are unemployed even if—sometimes especially if—women are bringing in income.<sup>124</sup>

In response to the massive mobilizations of women's movements from the 1970s onwards, a range of countries has adopted legislation that criminalizes violence against women, as shown in Figure 1.1. However, the implementation of these legal provisions is rarely supported by adequate investments in services, in capacity building of service providers and in the public campaigns needed to effectively prevent violence against women. Addressing these deficits requires a significant investment in making homes and public spaces safe for women and girls and ensuring access to justice. It also requires a commitment from policy makers to prevent violence before it happens by changing community attitudes that accept it.125

Police services in some countries are starting to respond more effectively to violence against women, especially intimate partner violence. In

#### **BOX 1.5**

## Gender stereotypes and punishment for nonconformity: The case of 'corrective' rape in South Africa

Women and girls with nonconforming sexual identities, including lesbian, gay, bisexual and transgender (LGBT) women, frequently face emotional, verbal, sexual and physical abuse, and even murder, as well as denial of employment, education, health and other basic rights. 'Corrective' rape, a practice used to punish nonconforming women and girls, ostensibly to 'cure' their sexual preferences, is a particularly appalling example of such abuse.

South Africa has been a pioneer in the constitutional recognition of LGBT rights, but these rights continue to be widely violated. Women and girls who transgress social and cultural norms on sexuality, or who do not conform to dominant prescriptions on how women 'should act' and what they 'should look like' are frequently targeted. Lesbians who are poor, black and live in townships are at particular risk. LGBT support groups claim that 10 new cases of 'corrective' rape occur every week in Cape Town alone. Many cases go undocumented due to the perception among victims that the criminal justice system is unresponsive. More than 31 lesbians were murdered in South Africa between 1998 and 2009, but only one of these cases resulted in a conviction.

NGO and LGBT activists have criticized the Government for failing to uphold its constitutional obligations to prevent and prohibit these crimes. In response to their demands and a petition with 170,000 signatures from 163 countries, the Department of Justice and Constitutional Development established a National Task Team in 2011 to devise a strategy for combating the problem. The Task Team developed the National Intervention Strategy (2014–2017), which takes a multi-sectoral approach by introducing prevention programmes, enhancing criminal justice system responses and strengthening institutional capacity to address and prevent such forms of violence. Civil society and non-governmental organizations, and activist groups are currently monitoring the implementation of these measures. Meanwhile, concerns remain regarding the need for greater public education to address underlying discriminatory attitudes.<sup>126</sup>

the state of Victoria in Australia, for example, in what is widely seen as a 'best practice', high-level leadership in government and the police agency itself have been key to positive changes in the way services deal with the issue. Other critical factors have been: training on violence against women for police at all levels; the adoption of performance measures related to increased numbers of charges and prosecutions and reduced rates of repeat offending; and a shift from 'criminal justice' models

to a broader approach of providing referrals and support to victims. Central to the success of these changes has been the expertise and advice provided by women's organizations working on violence against women.<sup>127</sup>

Women's activism has also played a fundamental role in the recognition, in international norms and agreements, of violence against women as a human rights violation and form of discrimination. CEDAW did not originally specify it as such, leading to waves of global activism and advocacy from feminists to address this gap. Finally, in 1992, the CEDAW Committee adopted General Recommendation No. 19 on violence against women. This unequivocally states that it is a form of gender-based discrimination that 'seriously inhibits women's ability to enjoy rights and freedoms on a basis of equality with men'.128 This and other subsequent gains were consolidated during the Beijing Conference in 1995, which recognized violence against women as a critical area in its official declaration, underlining that it is an impediment to the full enjoyment by women of their human rights. In recent years, United Nations intergovernmental and expert bodies have continued to advance the global agenda on violence against women, including at the Commission on the Status of Women (CSW) at its fifty-seventh session in March 2013.129

## STRENGTHENING WOMEN'S AGENCY, VOICE AND PARTICIPATION

Redressing the socio-economic disadvantage that women experience and contesting the stereotypes, stigma and violence that directly and indirectly violate their rights require strengthening women's agency, voice and participation, both at the individual and collective level.

Agency refers to 'the ability to define one's goals and act upon them'. It is often associated with decision-making within households about the day-to-day allocation of resources and responsibilities. These decisions have implications for the capacity of women to exercise their rights in both the public and private spheres. Increasing women's agency in intra-household decision-making is an important goal in itself and also has positive impacts on women's own well-being as well as that of other household members, especially children. Women's agency is affected by a variety of factors, including their earning capacity; social norms and laws governing marriage, divorce,

inheritance and child custody; and their social and collective engagements beyond their immediate family and kinship networks.<sup>131</sup>

Voice is defined in terms of 'acts or arguments that influence public decisions – usually in public decision-making arenas like legislatures'. 132 Voice and influence in decision-making, like agency, have intrinsic value as enabling individual and group enjoyment of democratic freedoms and rights. In addition, they serve to ensure that group-specific interests are represented and advanced in public policy and other decision-making arenas. For example, women's voice is important in decisions over public spending priorities to ensure adequate provision of services, infrastructure and social security to guarantee their physical integrity and reproductive rights. The provision of better services for women enhances their power and agency within their intimate relations by reducing their dependence on other household members and giving them a stronger 'fall-back' position in case of conflicts or relationship breakdown.

Participation can be understood as 'organized efforts to increase control over resources and regulative institutions in given social situations on the part of groups and movements hitherto excluded from such control'. 133 Meaningful participation of women is about more than just numerical presence in decision-making forums, whether at the local or national level. Women in decision-making positions must be able to articulate and act on issues that concern different groups of women, especially those who are disadvantaged. Women's rights advocates and autonomous feminist organizations have a critical role to play here in bringing women's concerns into the policy-making process and holding decisionmakers and service providers to account.134

## Women's voice and participation in politics and policy-making

Recent years have seen a 'rising tide' of women's political representation, with more women than ever before in elected national assemblies. The global average has been climbing and in 2014

stood at close to 22 per cent—far from equality but nevertheless an improvement compared to 14 per cent in 2000.<sup>135</sup> The adoption of affirmative action measures—such as quotas on party electoral lists or reserved seats—has been critical in facilitating women's entry into national assemblies. Innovations in electoral systems and affirmative action measures have come about both as a result of pressure from women's movements and through the influence of global declarations and resolutions. In local governance, too, women are making inroads in some countries.<sup>136</sup> In executive positions in government, however, women continue to be very much in a minority and confined mainly to gender-stereotyped portfolios.<sup>137</sup>

Moving towards numerical parity in political office remains an essential component of deepening democracy and creating a more just society. Women's involvement in politics can also have a positive 'role-modelling' effect by encouraging other women to seek public office. But does women's presence in formal politics help bring women's interests into policy-making? Here the evidence is mixed.

There is some evidence, mainly from Scandinavian countries, to support the contention that having a 'critical mass' of women in decision-making forums can trigger a shift in priorities to favour women's concerns. 138 Women parliamentarians in a number of developing countries too have taken steps to raise the profile of gender issues in legislative debates: some have formed women's caucuses to work across party lines and to coordinate their work in legislative committees, while others have formed standing committees on women's rights and equal opportunities.<sup>139</sup> Moving below national legislatures to local governance bodies, there is some evidence to show that when women have a greater voice and participation in public administration, public resources are more likely to be allocated to human development priorities, including child health, nutrition and access to employment.<sup>140</sup> Recent research on community forestry institutions governing access to and use of forest products in Gujarat (India) and Nepal also suggests that having a critical mass of women

increases the likelihood of women attending meetings and voicing their concerns.<sup>141</sup>

Easing women's access to political office does not, on its own, ensure that a women's rights agenda is brought into policy-making. Women politicians. like their male counterparts, may address the issues of concern to their parties and constituents, and women's rights may not be on the agenda of those representing traditional social groups or conservative parties. Moreover, their links with women's rights organizations may be weak or non-existent. The deficiencies in government, in particular the control of dominant groups on local level bodies, are not magically fixed by having more women incorporated in them.<sup>142</sup> As more women have entered political office, many have discovered deeply entrenched patterns and practices in public decision-making and policy implementation that 'stop progressive public policy in its tracks'. <sup>143</sup> Translating women's political presence into progressive policy change also requires that the state and political parties are responsive to these issues and the political culture is compatible with human rights and equality claims. The capacity of the state to effectively implement policies and regulate market actors also plays a decisive role in determining whether women's rights can be advanced in practice.144

The number of women in formal politics may not be the best indicator of the quality of women's political participation or its effectiveness in orienting policy-making towards gender concerns. The number, size and influence of active women's organizations may be far better indicators of women's political participation.<sup>145</sup> Most importantly, the strength of autonomous women's movements and how they engage with women in political office and the bureaucracy has been shown to be a key ingredient in progress towards gender-responsive public policies (see section Equality before the law). 146 This requires time and resources that women and women's organizations often do not have. Hence, actions that equalize the distribution of resources, in terms of time and money, between women and men—as captured in the first dimension of the

framework shown in Figure 1.4—also contribute to strengthening women's agency, voice and participation.

## Women's organizing and women's movements

Significant advances in women's formal rights have been achieved particularly where women's movements have been present, organized and broad-based. However, to build inclusive and effective movements, women have to confront tenacious hurdles stemming from gender-biased governance structures as well as the many cleavages that divide them—whether based on ethnicity, race, class or sexual orientation.<sup>147</sup> For example, in Latin America legislative progress to strengthen the rights of domestic workers, who are often from disadvantaged ethnic and racial groups, has frequently stalled as a result of foot-dragging in national parliaments. This resistance has, at times, come from female legislators who are able to participate in politics only because their domestic workers put in long hours to sustain their households. In some contexts, including the Plurinational State of Bolivia, Brazil and Chile, however, domestic worker organizations have been able to overcome such resistance and gain legal reforms by combining sustained autonomous movement pressure and

strategic alliance building with progressive parties as well as labour and indigenous organizations.<sup>148</sup>

In addition to organizing through their own movements and organizations, women have played a key role in mobilizing for women's economic and social rights within broader labour and social justice movements. Such movements can generate deep and lasting transformations. However, women's rights and gender equality have not usually been high on the agendas of 'mainstream' social movements even when women are active members. Around the world, women have too often worked alongside men towards shared goals—independence, democracy, labour rights and redistribution—only to experience their needs and interests as women being sidelined and postponed. 150

But there are also more sanguine experiences that illustrate how progress can be achieved by and for women within broader movements and organizations (see Chapter 2 on recent changes in trade unions). For example, women's specific concerns have come to the fore within *Via Campesina*, a transnational agrarian movement that campaigns for rural people's access to land, territory, food, water and seeds within a human rights framework (see Box 1.6).

#### **BOX 1.6**

#### Challenging male dominance in agrarian movements: The case of Via Campesina

Formed in 1993, *Via Campesina* is made up of over 160 grassroots organizations representing peasants, smallholders, agricultural workers, migrants, youth, indigenous groups and landless people in more than 70 countries.<sup>151</sup> At its International Conference held in Txacala (Mexico) in 1996, as a result of women's collective organizing within the movement, gender issues were identified as central to *Via Campesina*'s internal functioning. After the conference, *Via Campesina* women started to meet in autonomous spaces to define a common agenda. In the words of one observer: 'as women spoke from their own experiences of working within peasant and farm organizations, a real sense of camaraderie, sharing of insights, and respect for one another permeated the discussion of potential models and plans for work within *Via Campesina*'.<sup>152</sup>

Achievements have been significant. Today women are a central force in this movement. Women's participation and representation has increased, they have taken up positions of leadership and significant strides have been made to achieve parity in women's representation in decision-making bodies. In its Latin American section, for example, parity was established in 1997.

Training schools have been set up to show the links between gender and class inequalities, which have helped women to challenge male-dominated structures and sexist behaviour within their respective organizations. Women's specific concerns have also gained greater visibility on the movement's agenda. When *Via Campesina* developed its political position on food sovereignty in the late 1990s, for example, women argued that because women are primarily responsible for the well-being of their families, food sovereignty must include a drastic reduction in the use of health-endangering agrochemicals. Furthermore, they argued that because of women's unequal access to productive resources, food sovereignty could only be achieved by increasing their participation in agricultural policy-making.

Most recently, in 2008, *Via Campesina* launched a high-profile campaign to end violence against women, which it sees as a structural issue supported by both capitalism and patriarchy, including such violence within the movement itself.

This positive example of women advancing their own agenda within a broad-based social movement highlights the kinds of strategies and alliances that women's movements need to adopt in order to advance the social and economic rights of women and girls. Yet, one of the greatest obstacles that confront gender equality agendas is the difficulty of working within gender-biased political and governance institutions—all the way from political parties to justice systems and state bureaucracies—that remain resistant to women's equality claims and require deep institutional reform.

## TRANSFORMING STRUCTURES AND INSTITUTIONS FOR WOMEN'S SUBSTANTIVE EQUALITY

Change in women's lives happens when increases in their resources, respect and agency reinforce each other in a synergistic way: when resources and life chances enable an adequate standard of living for all women, as well as the time and resources for greater agency and voice; when

women can live their lives with dignity and respect; and when they are able to voice their interests and participate on equal terms with men in all decisions that affect their lives. This is the long-term goal and vision towards which public action has to move. Long-term change is enabled by both small and big initiatives that transform structures and institutions, to disrupt discriminatory norms and gender stereotypes, redistribute resources and create spaces and mechanisms for women to articulate their grievances and act collectively to claim their rights.

The groundbreaking government initiative in Brazil, Chapéu de Palha Mulher (see story: Making rights real), captures the key elements necessary for such transformations. This anti-poverty initiative goes much further than conventional conditional cash transfer programmes (CCTs) directed at poor women by setting out to change the structures that keep gender hierarchies in place and constrain women's enjoyment of their rights. It provides: a three month course on citizenship and public

policy that brings women together to raise their awareness of their rights and provide a space for critical reflection and discussion; training in male-dominated occupations that can challenge gender-based segmentations in the labour market and provide work that is better paid; and childcare services that enable them to take part in the training sessions.<sup>153</sup> The challenge is to take the transformative approach of programmes such as *Chapéu de Palha Mulher* to scale—providing resources, services and spaces that respond to women's immediate needs while disrupting the structures that reinforce their subordination and constrain the practical enjoyment of their rights.

As subsequent chapters will show, more of the same is not enough for women and girls. Substantive equality requires the fundamental transformation of economic and social institutions at every level of society, from households to labour markets and from communities to local, national and global governance institutions. Rather than simply adding paid work or poverty reduction to women's already long `to-do' lists, responsibilities for income-earning, caregiving and domestic work need to be redistributed more equally. Male-biased employment structures must be transformed in wavs that work for both women and men and benefit society at large (see Chapter 2); social protection and social services must not only aim to equalize access, but also need to be redesigned with women's rights at their heart (see Chapter 3); and existing macroeconomic policies should be significantly reoriented to support rather than constrain the realization of rights (see Chapter 4).

## **CONCLUSIONS**

Laws that establish equal rights for women and men provide a solid foundation, and indeed a pre-condition, for demanding and achieving gender equality. However, the achievement of gender equality in practice, especially for poorer women and those who are marginalized, requires the dismantling of structural barriers as well as of discriminatory social norms and stereotypes. International human rights standards and principles set out clear obligations for going beyond formal equality and the provision of 'same treatment' by recognizing that different treatment might be required to achieve equality of outcomes.

Under their commitments to human rights treaties, including CEDAW and the ICESCR, States have obligations to take positive steps to eliminate all

forms of discrimination against women, including structural and indirect discrimination that may occur when laws, policies and programmes based on seemingly gender-neutral criteria have a detrimental impact on women. Women's collective action has been critical to bringing gender equality into the human rights system and remains vital to the realization of their substantive equality. In the process of claiming rights, women's collective action can contribute to building state accountability to women.

The framework outlined in this chapter can support governments to meet their obligations to respect, protect and fulfil human rights and it can also galvanize women's rights advocates to hold governments and other duty-bearers to account for their commitments.

Drawing on the understanding of substantive equality in human rights texts, this framework has three interconnected dimensions along which actions need to be taken to achieve progress towards substantive equality for women: redressing women's socio-economic disadvantage; addressing stereotyping, stigma and violence;

and strengthening women's agency, voice and participation. Public action across these three dimensions makes meaningful change in existing institutional rules and incentive structures possible, enabling the fulfilment of rights and triggering lasting transformation in the lives of women and girls.





# OUT OF THE ASHES

Creating change from tragedy in Bangladesh's garment industry

On the morning of 24 April 2013, thousands of factory workers went to work in the eight-storey Rana Plaza commercial building just outside of Dhaka. A few hours later the building collapsed, killing 1,137 people and injuring a further 2,500 workers. Most of those who died that morning were women.

Women make up 80 per cent of the 4.2 million strong workforce in the garment export industry and for many, these jobs are the first opportunity for economic independence and a job outside the home. Yet the Rana Plaza tragedy underlined what a double-edged sword this employment has proved to be. The industry has created tragically unsafe, exploitative and dangerous workplaces where women workers face poor pay, inequality, harassment and violence.

Today, while they are four out of five workers on the production lines of Bangladesh's 5,000 textile factories, only 1 in 20 supervisors is a woman.

Kalpona Akter, Executive Director of the Bangladesh Centre for Worker Solidarity (BCWS) in her office

Photo: Saiful huq Omi/UN Women



Photo: Saiful hug Omi/UN Women

# "The Rana Plaza disaster created a platform for workers to organize themselves."

"They are happy to give a woman a job operating a sewing machine, but less happy to see her become a supervisor," says Kalpona Akter, executive director of the Bangladesh Centre for Worker Solidarity, who began her working life on the garment factory floor aged 12. "Many of these women are forced to work in unsafe and unfair work environments because they have no ability to change things," she says.

The day before Rana Plaza collapsed the building had been condemned as unsafe, yet factory owners demanded the workers return to their machines.

"In Bangladesh the garment industry has never allowed workers to raise their voices, the political focus has always been on the growth of the industry and keeping the international corporations happy," says Kalpona. "It is this kind of power over workers' rights that created the environment in which this disaster was allowed to happen."

Yet Rana Plaza proved a turning point. The global outrage following the disaster led the Bangladeshi government to announce a raft of changes to its labour laws, including easing restrictions on workers forming trade unions, hiring additional factory inspectors and increasing the minimum wage for garment workers by 77 per cent.

At the same time, international clothing brands sourcing from Bangladesh joined with Bangladeshi and international trade unions, international worker solidarity movements and NGOs to create the Bangladesh Accord on Fire and Building Safety.

The Accord aims to address the serious issues with health and safety in the garment sector through a system of independent safety inspections at factories, the findings of which are made public. The Accord also protects workers' rights by making companies legally responsible for making factories safe and protects their right to refuse dangerous work or to enter unsafe buildings.

What makes the Accord different from previous worker safety initiatives is that its commitments are legally enforceable through binding arbitration backed up by the courts of the home countries of the companies signed up to The Accord.

It also breaks new ground by putting workers at the centre of health and safety reform of the garment industry. The agreement is jointly governed by companies and worker representatives and includes a central role for independent worker representatives in its implementation.

So far more than 190 brands from over 20 countries have signed the Accord, covering 1,500 factories employing around 2 million workers. This year its network of 110 independent engineers have carried out inspections at hundreds of sites, identifying more than 80,000 safety issues and suspending production at 17 factories.

The aftermath of Rana Plaza has also created the conditions for garment workers to take advantage of the government's easing of restrictions on trade unions.

"The Rana Plaza disaster created a platform for workers to organize themselves," says Kalpona. "In the last two years about 200 new garment worker unions have been registered, where 65 per cent of the leadership and the majority of members are women. In 2014, these women union leaders have started collective bargaining with their respective factory managements, which is a positive sign that changes are starting in improving women's

rights at factory level. The challenge is how we can make these changes sustainable."

These challenges are considerable. Despite the new labour laws, still only 5 per cent of garment workers and fewer than 300 factories are unionized. The UN-backed Rana Plaza Donors Fund, set up to provide injured workers and relatives of those who died with US \$40m of compensation is still \$9 million short of its target. A handful of prominent US brands who refused to sign the legally-binding Accord have set up a parallel worker safety scheme called the Alliance for Bangladesh Worker Safety, which could fragment political and corporate support for The Accord.

Yet there is continued optimism that out of the ashes of Rana Plaza, positive changes can endure.

"We have created a collective voice both locally and internationally and this continues to create momentum

for holding those wielding the power to account," says Kalpona. She points to continued social media campaigns, online petitions and consumer actions led by international NGOs, worker unions and consumer groups, which are maintaining pressure on clothing companies to sign the Accord or pay compensation.

"The women on the factory floors in Bangladesh are beginning to feel like their voices are finally being heard," she says. "And this is a real step forward."

So far more than
190 brands from over
20 countries have signed
the Accord



Kalpona meets with union members in her office Photo: Saiful hug Omi/UN Women

Story: Annie Kelly. For more information on the Bangladesh Accord on Fire and Building Safety, see <a href="www.bangladeshaccord.org">www.bangladeshaccord.org</a>; and on the campaign for compensation for the victims of the Rana Plaza disaster, see <a href="www.cleanclothes.org/ranaplaza">www.cleanclothes.org/ranaplaza</a>

/2

# TRANSFORMING WORK FOR WOMEN'S RIGHTS





# ON THE BOOKS

Collective action brings victory to domestic workers in New York

Across the world, 53 million people, over 80 per cent of them women, are employed as domestic workers. Their work helps economies grow, advances the participation of women in the workplace and provides crucial care for millions of dependents. Every day they cook, clean, look after the elderly, help children with homework, performing vital roles in keeping households and communities running.

"Domestic work makes all other work possible," says Ai-jen Poo, director of the National Domestic Workers Alliance, a national membership body made up of domestic worker groups across the United States.

"Domestic workers have always been critical to the functioning of national economies, but they are now absolutely critical to the growth of our global economy."

Yet as a workforce, these millions of women remain largely invisible. In many countries, domestic workers remain excluded from national labour laws. This leaves domestic

Ai-jen Poo, Director of the National Domestic Workers Alliance (NDWA) and Co-director of the Caring Across Generations campaign

Photo: UN Women/Ryan Brown

workers open to abuse and exploitation and unable to demand safe and protected workplaces.

"Because women are so chronically under-represented in positions of power and wealth, the work of women continues to be undervalued and exploited and nowhere is this clearer than in how we treat our domestic workers," says Ai-jen.

"While there has been a huge shift in the role of women in the workplace, there remains an assumption that all of the work that goes into raising families is just done by women. Plus there is the historic race dynamic. The attitude that this kind of work would be done for free or for very little money by women of colour persists and remains deeply embedded and qualified by labour laws across the world."

Around 200,000 people, the vast majority of whom are women from outside of the United States, are employed as domestic workers in New York City. Yet until 2010, none of these workers were protected or even recognized in New York State law.

In 2000, a group of domestic workers from the Philippines living and working in the city started mobilizing to try and change this. They founded Domestic Workers United (DWU) with the aim of trying to build power collectively as a workforce and establish fair labour standards for the industry.

Through a series of monthly meetings, DWU started to take shape, with hundreds and then thousands of domestic workers from across the city becoming members.

Daily outreach programmes in parks, playgrounds, churches and the street, helped to organize workers in the neighbourhoods where they lived and worked.

A network of alliances with unions, employers, church leaders and members of the New York State legislature built momentum for DWU's aim of creating a Bill of Rights for domestic workers, which for the first time would provide them with the same basic rights that other workers had been entitled to for decades.



Ai-jen marching with members of NDWA and National People's Action to demand accountability for the financial crisis, in Washington, DC. Photo: NDWA

"For many in the legislature it was a huge learning curve because the concept of rights for domestic workers was so alien to them," says Ai-jen. "For many domestic workers there was great fear of being exposed, of losing their jobs or being blacklisted for taking part in the campaign. We had resistance from employers because while many appreciated that domestic workers were entitled to rights, they were scared of losing their affordable home care."

In 2010, DWU succeeded in helping pass the New York State Bill of Rights for Domestic Workers, the United States' first comprehensive piece of legislation protecting domestic workers. Among other provisions, the bill set out the right to overtime pay, a day of rest every seven days, paid holidays and protection under state human rights law.

"What was crucial were the alliances we made," says Aijen. "We spent years building relationships with employers, with labour unions and other workers' groups. Many of our champions in the legislature were the sons and daughters of domestic workers."

In the past five years, the DWU has been working on trying to ensure successful implementation of the bill, through expanding their outreach programmes and continuing to build strong networks with employers, who are the crucial link to ensuring that the provisions in the bill are upheld.

"It's always going to be a struggle ensuring that domestic workers realize their rights because there is still a huge culture of respecting the privacy of the family home," says Ai-jen. "What we're now focusing on is ensuring that employers know what their legal responsibilities are and workers know how to ensure that their terms and conditions clearly reflect the rights they are entitled to under this legislation."

Since the bill has passed, momentum has continued to build around domestic worker rights both in the US and internationally. In July 2013, Hawaii followed New York's lead and became the second state to pass labour protections for domestic workers, followed by California in January 2014 and Massachusetts in July 2014.

In 2013, the first ILO convention on domestic workers came into force, which Ai-jen considers a "huge driver for change". She says many domestic workers in countries



Organizers rally in the streets for better recognition of the rights of domestic workers

Photo: NDWA

"The work of women continues to be undervalued and exploited and nowhere is that clearer than in how we treat our domestic workers"

around the world are using the demand for national ratification of this convention as a rallying cry for collective action.

"Our movement is about creating not only a dignified working environment for domestic workers but a more caring society – one that recognizes that addressing the rights of domestic workers is fundamental to addressing social inequality across the world," she says.

## IN BRIEF

- Paid work can be a foundation for substantive equality for women, but only when it is compatible with women's and men's shared responsibility for unpaid care and domestic work; when it gives women enough time for leisure and learning; and when it provides earnings that are sufficient to maintain an adequate standard of living.
- Over the past two decades, women's labour force participation stagnated around the world, albeit with significant regional variation. Globally, only half of women are in the labour force, compared to more than three quarters of men, and nowhere has this gap been eliminated.
- In developing regions, in urban and rural areas alike, the majority of women remain concentrated in insecure, unprotected and poorly paid employment. Occupational segregation and gender pay gaps remain stubbornly persistent everywhere.
- Unequal outcomes for women in the labour market are the biggest contributor to their overall socio-economic disadvantage. Over a lifetime, gender differences in employment rates and pay combine to create large cumulative income differences between women and men.

- The remarkable progress in closing gender gaps in education has contributed to advances for women's employment, but it has not been sufficient to overcome women's disadvantage in the labour market.
- Unpaid care and domestic work severely limits women's economic opportunities. Recognizing the economic value of this work, reducing its drudgery and redistributing it more equally between women and men, and between households and society, is critical for the achievement of substantive equality.
- Public action is needed to create decent jobs, support women to take up employment opportunities and empower them to shape their working environments. Only then can paid work contribute to the realization of substantive equality for women.
- Across the globe, women workers have developed a range of strategies to advance their rights. Greater support is needed to empower women, both within broader labour movements and in their efforts to build autonomous organizations.

## INTRODUCTION

Access to decent employment is a basic human right, providing income as well as other intrinsic rewards such as dignity and social integration. The creation of decent work is central to inclusive and pro-poor development strategies, strengthening individuals, communities and nations. For women, specifically, access to good quality, paid work outside the home is perhaps the most important contributory factor to their economic empowerment. It plays a critical role in enabling women to be financially autonomous and to

exercise greater agency in their lives. This, in turn, can improve the distribution of resources and power within the household as well as expanding opportunities outside of it.

International human rights treaties and International Labour Organization (ILO) conventions recognize the central importance of both the right to work—to have full and productive employment—and rights at work—to non-discrimination and to fair, safe and just working conditions (see Box 2.1).

#### **BOX 2.1**

#### The right to work and rights at work in human rights frameworks

The Universal Declaration of Human Rights states that 'everyone has the right to work, to free choice of employment, to just and favourable conditions of work and to protection against unemployment'.<sup>3</sup>

According to The International Covenant on Economic, Social and Cultural Rights (ICESCR), rights at work are fundamental to the very definition of work, which must be decent: 'the characterization of work as decent presupposes that it respects the fundamental rights of the worker', including 'respect for the physical and mental integrity of the worker' and remuneration that allows 'workers to support themselves and their families'.

For women, specifically, the right to work requires equal opportunities and treatment as well as the elimination of discrimination on the grounds of marriage or maternity, as defined in the ICESCR and the Convention on the Elimination of All Forms of Discrimination against Women (CEDAW).<sup>5</sup>

In addition, rights at work include:

- Fair wages and equal remuneration for work of equal value
- Safe and healthy working conditions<sup>6</sup>

- Equal opportunities and non-discrimination, including in relation to hiring, promotion and training<sup>7</sup>
- Rest, leisure and reasonable limitation of working hours and periodic holidays with pay<sup>8</sup>
- The right to form and join trade unions for the promotion and protection of workers' economic and social interests9
- Social security, including but not limited to 'special protections' such as paid leave and adequate benefits for women before and after childbirth<sup>10</sup>

In addition to the provisions of the ICESCR and CEDAW, a comprehensive set of international labour standards are set out in 189 ILO conventions, which are legally binding international treaties, and 203 recommendations, which are guidelines to help countries apply the conventions.

## Progress on formal equality but barriers persist

The world has advanced significantly in ensuring equality in women's and men's legal rights to work, rights at work and access to economic resources."
Rapid progress on expanding access to education, alongside greater control over their fertility, have both played a part in giving women better opportunities for paid work.

By 2014, 59 countries had passed laws stipulating equal pay for work of equal value;12 125 countries had laws to prohibit sexual harassment in the workplace;<sup>13</sup> 128 countries had laws that guarantee married women's equality when it comes to property; and in 112 countries daughters had equal inheritance rights to sons.14 Human rights treaties have been instrumental to the progress that has been made by setting global standards and by enabling gender equality advocates to hold governments to account.<sup>15</sup> However, there is still further to go to fill gaps in legal frameworks and repeal discriminatory laws in relation to women's access to the labour market. Some 77 countries maintain restrictions on the types of work that women can do by, for example, banning them from working at night or in occupations such as mining or construction.<sup>16</sup>

Other significant barriers remain to women's entry into the labour force. At the global level, women's labour force participation rates (LFPR) have stagnated since the 1990s. Currently, only half of women are in the labour force compared to more than three quarters of men. Despite considerable regional variations, nowhere has this gender gap been eliminated. Nor have improvements in access to education closed the gender gap in pay. Globally, women earn on average 24 per cent less than men (see Annex 4). The cumulative result of gender gaps in labour force participation, in earnings and in social transfers is substantial. A study of four countries estimates lifetime income gaps between women and men of between 31 and 75 per cent (see Box 2.4).

What explains the persistence of women's socioeconomic disadvantage in the labour market despite the significant gains in formal equality?

First, women have entered the labour market in large numbers, sometimes in response to economic crisis and distress, at a time when economies have not been creating sufficient decent jobs. As a result, millions of women and men are left in poor quality, insecure employment.

Second, the range of opportunities available to women is limited by pervasive gender stereotypes and social norms, as well as discriminatory practices, within both households and labour markets. Women's skills and the types of work they perform—including paid care work, such as teaching, nursing, child- and elder-care, and social work—is undervalued relative to the jobs that men do.<sup>17</sup>

Third, unpaid care and domestic work, which is critical to reproducing the labour force, remains a huge constraint on women's capacity to engage in paid work. In all regions, women continue to take responsibility for the lion's share of unpaid care and domestic work: in most countries, when paid and unpaid work are combined, women work longer hours than men (see Annex 3).<sup>18</sup> This is a particularly burning issue for women in lower-income households with few options for quality and affordable childcare.

#### The decent work challenge

In developed and developing countries alike, the dampening effect of macroeconomic policies means that labour markets are failing to create sufficient jobs of decent quality, particularly for young people (see Chapter 4).19 Even though LFPR have stagnated at the global level, due to population growth there were around 750 million more women and 1 billion more men in the labour force in 2013 compared to 1990.<sup>20</sup> The dearth of decent jobs means that millions of women and men are being forced into poor quality work, often in the informal economy. Global unemployment has continued to rise, with an estimated 202 million women and men out of work in 2013.<sup>21</sup> Of particular concern are rising levels of unemployment among young people: in the Middle East and North Africa region 51 per cent of young women and 23 per cent of young men aged 15-24 were unemployed in 2013. This compares to the global unemployment rate of 7 per cent for women and 6 per cent for men.<sup>22</sup>

Trade liberalization since the early 1980s has led to an expansion of jobs in some developing countries producing goods for export markets, providing opportunities for women, including in rural areas. However, these jobs are often concentrated in the lowest paid and most insecure segments of global value chains, where women work as temporary or seasonal workers, producing horticultural goods for export or working in factories making garments.<sup>23</sup>

Elsewhere, financial liberalization, labour market deregulation and the outsourcing of public sector employment have strengthened the bargaining power of firms vis-à-vis workers, with the result that real wages are under downward pressure and labour rights have been undermined. Women's weaker bargaining position in labour markets has made it especially difficult for them to access decent work in this challenging environment. In most low- and middle-income countries, informal employment continues to be the norm, especially for women.

The poor quality of many jobs and, associated with this, rising income inequality are a growing cause of concern among policy makers, as well as civil society organizations and some business leaders. The majority of women and men are living in societies where income is more unequally distributed today than it was in 1990.<sup>24</sup> In both developed and developing countries, incomes among top wage earners have been rising rapidly while medium and low earners have seen little or no growth in their incomes.<sup>25</sup> Growing inequalities have high social costs and are also damaging to economic stability.<sup>26</sup>

There is increasing recognition across a wide spectrum of policy actors that, far from 'distorting' labour markets, state interventions can reduce power imbalances between workers and employers and contribute to a fairer distribution of risks, as well as better health and social cohesion and increased aggregate demand.<sup>27</sup>

Some countries, particularly in Latin America, have recently bucked the trend of rising inequalities.<sup>28</sup> They have shown that it is possible, with the right mix of economic and social policies, to create decent employment that supports the realization of women's rights to work and rights at work (see Box 2.2).

Policy makers are also beginning to recognize the major constraints that women's unpaid care and domestic work places on their labour market participation—constraints that are exacerbated by ageing populations and cuts in social services.<sup>29</sup> Addressing them requires more than workplace crèches and tinkering with fiscal policies. As long as labour markets continue to operate based on expectations of uninterrupted, life-long and full-time employment, those who carry out the bulk of unpaid care and domestic work will inevitably be penalized. Nothing less than a fundamental rethink of how paid employment and unpaid care and domestic work are organized is required. Responsibilities for unpaid care and domestic work need to be more evenly distributed between women and men, and between households and society.

### **BOX 2.2**

### The role of the state in generating decent work in Brazil

Between 2001 and 2009, 17 million new jobs were created in Brazil, of which more than 10 million were those where employees hold social security cards (*Carteira de Trabalho*). This represents a major turnaround from the 1990s, when unemployment doubled, informality rose sharply and real wages declined.<sup>30</sup> It shows that the right government action can yield impressive results, even against a backdrop of increasing flexibility and vulnerability of employment in the global economy.

Women's LFPR rose from 54 to 58 per cent between 2001 and 2009, and the proportion accessing jobs with social security cards increased from 30 to 35 per cent.<sup>31</sup> The doubling of the minimum wage in the 2000s has also had a significant impact on gender pay gaps. Between 1995 and 2007, the gender pay gap declined from 38 to 29 per cent. Importantly, this narrowing of the gender gap has been achieved through increases in both women's and men's wages rather than because men's wages have fallen.<sup>32</sup>

Brazil's achievements in creating decent jobs are the result of a package of economic and social policies. Macroeconomic policy aimed at inclusive growth has contributed to job creation. Investment in labour inspection, and the simplification of registration costs and tax administration for small and medium-sized firms, have promoted the formalization of jobs and enterprises.<sup>33</sup> The rise in the real value of minimum wages has helped to reduce poverty and accounted for 66 per cent of the decline in inequality during 2000–2008. Social protection policies have also had a major impact: a further 16 per cent of the drop in inequality was due to the increase in pension benefits and 12 per cent to the *Bolsa Familia* social welfare programme.<sup>34</sup>

#### Chapter overview

The first part of this chapter assesses progress in women's and men's LFPR, and reviews the contribution of wider economic and social policies to substantive equality in the labour market. The remainder of the chapter is concerned with how substantive equality at work can be achieved in a challenging global environment. Drawing on the framework set out in Chapter 1, it proposes a comprehensive agenda for public action by governments, labour organizations and employers to address persistent obstacles to women's rights to and at work.

The chapter shows that **redressing women's socio-economic disadvantage** requires action to recognize and support unpaid care and domestic work, tackle gender segregation in occupations and close the gender pay gap. Gender segregation is a major cause of pay differentials between women and men. Tackling this requires a focus on the **stereotyping**, **stigma and violence** that lead to women being clustered into lower status and lower

wage jobs. The chapter then lays out three priority arenas for public action: informal employment, rural livelihoods and public sector employment. The last section of the chapter highlights the need to strengthen women's agency, voice and participation. Women's capacity to influence and shape their workplaces and the conditions under which they work—whether via trade unions or in new forms of collective action—is crucial to achieving substantive equality.

In the longer term, the challenge is to **transform labour markets and households** in ways that enable a decent standard of living for all. Drawing on experiences from around the world, the chapter demonstrates that, although progress towards strengthening women's rights at work has been uneven, it is far from impossible. Even in the current challenging global context, some countries have been able to make significant headway in advancing substantive equality at work.

# UNEVEN PROGRESS IN WOMEN'S LABOUR FORCE PARTICIPATION

Globally, women's LFPR has stagnated since the early 1990s, albeit with significant regional variation (see Box 2.3 for definitions). In 2013, 50 per cent of women were in the labour force, a decline of 2 percentage points since 1990. Although the gender gap in LFPR narrowed slightly during this period, this was primarily because participation rates for men declined faster than for women. The gender gap is striking and persistent: half of women are in the labour force compared to more than three quarters of men.

### **BOX 2.3**

### Labour force participation, employment and unemployment rates

The labour force participation rate (LFPR) captures people who are currently employed and those who are unemployed (i.e., people who are not employed but are available and actively looking for a job) as a percentage of the working-age population. The working-age population is generally defined as people aged 15 and above (with some national variation in cut-off points).<sup>35</sup>

Relatively higher LFPR in many developing countries reflect the large proportion of people—mostly women—who are involved in subsistence production. Unemployment rates —defined as the number of unemployed people as a percentage of the labour force—are generally much lower in developing than in developed countries. This is because, in the absence of unemployment insurance, most people in developing countries cannot afford to be unemployed and instead are active in informal employment. None of these indicators takes into account unpaid care and domestic work, which is fundamental for the reproduction of the labour force (see Box 2.5).

Continued debate on the merits of these indicators led to the International Conference of Labour Statisticians (ICLS) agreeing in 2013 to their fundamental overhaul.<sup>36</sup> Changes agreed include a redefinition of work and a narrower definition of employment, to comprise only those who are engaged in activities that are 'mainly' for pay or profit. This excludes people who are producing goods and services 'mainly' for their own personal use or those who are doing volunteer work. These changes would mean that subsistence farming, as well as unpaid care and domestic work, would be categorized as work but not as employment. As a result better—and more meaningful—statistics on women's and men's work could be compiled, including LFPR and employment and unemployment rates, as well as on the time that women spend performing unpaid care and domestic work (see Monitoring women's economic and social rights in Annexes).<sup>37</sup>

### WOMEN'S LABOUR FORCE PARTICIPATION: REGIONAL TRENDS

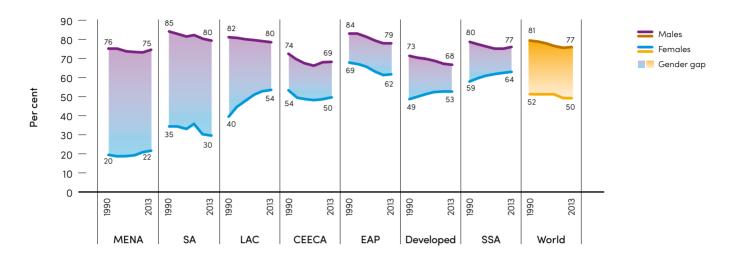
Beyond these global headlines, there is substantial regional variation. Figure 2.1 shows the trends in male and female LFPR by region between 1990 and 2013. In this period, women's LFPR increased in Latin America and the Caribbean, in sub-Saharan Africa, in Developed

Regions and to a limited extent in the Middle East and North Africa. Latin America and the Caribbean saw the largest increase in women's LFPR from 40 to 54 per cent, narrowing the gender gap from 42 to 26 percentage points. In sub-Saharan Africa, women's LFPR increased from 59 to 64 per cent during the same period, resulting in a gender gap of 13 percentage points, the lowest of all regions.

Figure 2.1

Labour force participation rate by sex and region, 1990–2013

→ Globally, women's labour force participation rates have stagnated, albeit with significant regional variation



Source: Weighted averages calculated by UN Women using data from ILO 2015c.

Note: Regions are as follows: CEECA (Central and Eastern Europe and Central Asia); Developed (Developed Regions); EAP (East Asia and the Pacific); LAC (Latin America and the Caribbean); MENA (Middle East and North Africa); SA (South Asia); SSA (sub-Saharan Africa). See UN Women's regional groupings for the list of countries and territories included in each region in Annex 7.

Meanwhile, women's LFPR decreased in Central and Eastern Europe and Central Asia, in East Asia and the Pacific as well as in South Asia, regions that account for about 60 per cent of the global female population of working age.<sup>38</sup> The decline in women's LFPR in South Asia is mostly the result of lower participation rates in India due to younger women staying in education, and a general lack of employment opportunities for women.<sup>39</sup>

In Central and Eastern Europe and Central Asia, the drop in economic output following the dismantling of state socialism and the transition to a market economy have had a negative impact on employment, despite some recovery since 2000. Since the transition, these countries have also placed less emphasis on policies that enable women to combine work and family responsibilities. The result of these factors combined is that women's LFPR has not recovered to pre-transition levels.<sup>40</sup>

### Greater opportunities or quest for survival?

Increases in women's LFPR may indicate greater opportunities for women to access paid employment. In some countries in Latin America, targeted labour market, macroeconomic and social policies have contributed to a growth in formal employment, which has benefited women (see Box 2.2).

Declining fertility rates have also played a part in increasing LFPR among women of prime working age (25–54). Globally, median female LFPR for this age group increased by 11 percentage points from 63 to 74 per cent, while median male participation rates in the same age group changed very little, from 95 to 94 per cent. During their reproductive years (between ages 20 and 44), women's labour supply reduces by the equivalent of nearly two years for each child born. Reductions in median fertility rates from 5.2 to 2.4 children per woman over the last four decades<sup>41</sup> may have increased female labour supply by 5.3 years, or 12 per cent of a woman's uninterrupted working life.<sup>42</sup>

But for some women, higher LFPR also reflect the 'distress sale of labour', whereby poverty and lack of social protection drive women into the labour market to meet survival needs.<sup>43</sup> In developing economies, coverage of unemployment insurance

is low or non-existent and few people can afford lengthy spells without a job. Instead they have to take up informal and poor-quality work.

### Gender gaps remain everywhere

As Figure 2.1 shows, women's LFPR still lags far behind that of men in all regions. For example, less than one quarter of women in the Middle East and North Africa and one third of women in South Asia participate in the labour force, compared to at least three quarters of men in each region, and there has been little change in the gender gaps since 1990.

In these regions, women's ability to undertake paid work outside the home is restricted by rigid social norms and cultural expectations about women's role within the family and in the public domain. For those women that do join the labour force, social norms also restrict the types or locations of work they can do, as well as their earnings and their capacity to retain control over them. For example, the practice of purdah or seclusion in some

communities means that women are confined to work in the home or in single-sex occupations.<sup>44</sup>

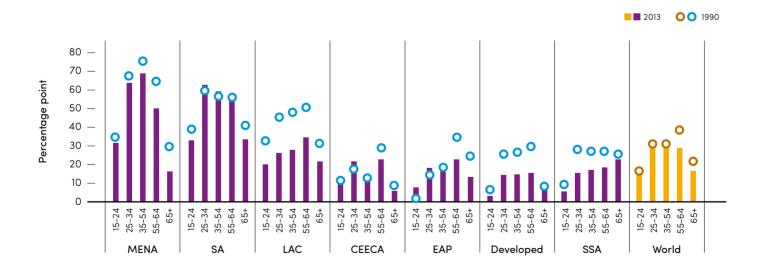
Figure 2.2 shows that gender gaps in LFPR vary by age as well as by region. Globally, gaps tend to be lower in younger age groups then increase sharply as women enter their reproductive years. Even though gender gaps have been narrowing in this age group in some regions, the large disparities in LFPR in the years when women have children indicate that combining paid and unpaid work remains a significant challenge everywhere (see Figure 2.3 and section Unpaid care and domestic work).

In most regions, gender gaps in LFPR only decline again after the age of 65, when women and men are entering retirement. The exception is sub-Saharan Africa, where 41 per cent of women and 63 per cent of men aged 65 and over are in the labour force. High rates of poverty in old age and low pension coverage make retirement an impossibility for many women and men alike, in this region.

Figure 2.2

Gender gaps in labour force participation rates by age group, 1990 and 2013

—> Gender gaps increase sharply when women are most likely to have children




Source: Weighted averages calculated by UN Women using data from ILO 2015c.

### AN EYE ON THE GAP

### The global gender gap in labour force participation

Across all regions, almost all men of prime working age (25-54 years) participate in the labour force, while rates of participation vary widely for women. The gender gap is striking and persistent: in no region has it been eliminated.



Note: The International Organization for Standardization (ISO) three letter country codes are used to stand for country name. The figures uses 2013 ILO data on average labour force participation for those aged 25 to 54, disaggregated by sex.

<sup>\* 27</sup> refers to the labour force participation gap of all working-age women and men, aged 15 years and over.



### THE REALITY

Another striking trend is the decline in LFPR among young women and men (aged 15–24), due to a growing demand for education.
Globally, the LFPR of young women fell from 51 to 39 per cent, and from 68 to 55 per cent for young men, between 1990 and 2013. The fact that young women are increasingly staying in education is a positive development that could ultimately contribute to improved labour market outcomes. However, as the next section will show, women's increased educational attainment over the past few decades has not necessarily resulted in a commensurate improvement in their labour market outcomes relative to men.

### **EDUCATION: THE GREAT EQUALIZER?**

One of the most important gains for gender equality and women's rights over the last 60 years has been the rapid increase in girls' education. <sup>47</sup> Education, particularly at secondary level, is associated with a range of positive outcomes for women and girls, including greater awareness of their rights, greater participation in decision-making, reduced probability of early marriage and childbearing, and reduced likelihood of dying during childbirth. <sup>48</sup>

Mean years of education have increased faster for women than for men in most regions, leading to narrowing gender gaps. A case in point is the Middle East and North Africa region, which, in 1950, had the lowest level of female educational attainment of all regions. By 2010, while average years of education for men had increased by a factor of seven (from 1.1 to 8.0), the average years of education for women had increased 16 times (from 0.4 to 6.5).

In developing countries, advances in educational attainment are largely the result of increases in enrolment at primary and lower secondary levels. However, advances in tertiary education over the past three decades have also been remarkable. As of 2009, female gross enrolment ratios (GER) in tertiary education were higher than male GER in Eastern Europe and Central Asia, East Asia and the Pacific, Latin America

and the Caribbean, the Middle East and North Africa and Developed Regions. This means that in a large number of countries, an entire generation of women have enjoyed higher levels of education than men.<sup>49</sup>

### Education and labour market outcomes

In relation to employment, education is often seen as the 'great equalizer', based on the idea that by creating equal opportunities for women and men, more equal labour market outcomes will follow. 50 However, the relationship between improved education levels and labour force participation in developing countries is not straightforward.

In developed countries, a clear positive relationship between education and labour force participation generally exists, but in developing countries the relationship more closely resembles a U-shaped curve. Women with primary and lower secondary schooling have relatively low rates of labour force participation compared with those with no schooling and those with tertiary education. Women with little or no education tend to come from very poor households, forcing them to accept whatever low-paid, low-skilled work is available (particularly in the absence of social security), while those with some education are more likely to be able to afford to stay out of the labour force. At the highest levels of education, particularly tertiary, the opportunity cost of not working is substantial, resulting in high rates of labour force participation among this group.51

With regards to quality of employment, higher levels of educational attainment are associated with a narrowing of gender gaps in access to formal employment and increased earnings for women. High levels of education enable women to access better paid occupations, and higherearning jobs within those occupations.<sup>52</sup>

However, rising education has not been a panacea for the disadvantages that women face in the labour market. Young women's 'transition' rates from education to employment are consistently lower than young men's, contributing

to high levels of unemployment among young women in many regions.<sup>53</sup>

In addition, gains in women's education have not had the expected positive impact on gender pay gaps. In a study of 64 countries, after accounting for gender differences in education, the size of the (adjusted) pay gap actually increased, indicating that rising female education has not

been fully or equally rewarded in the labour market.<sup>54</sup> At every level of education (including no education) women on average earn less than men. These gender gaps reflect different treatment in the labour market due to discrimination, occupational segregation and greater constraints for women in balancing employment and family responsibilities, none of which can be addressed through education alone.<sup>55</sup>

# TOWARDS SUBSTANTIVE EQUALITY IN PAID AND UNPAID WORK

Unequal outcomes for women in the labour market are the biggest contributor to their overall socio-economic disadvantage. Over a lifetime, differences in employment rates and pay combine to create large cumulative income differences between women and men. Data from France, Germany, Sweden and Turkey suggest

that women earn between 31 and 75 per cent less than men over their lifetimes (see Box 2.4). The gender gap in lifetime income is likely to be especially wide in countries such as Turkey, where women's labour force participation is low, and in developing countries where social protection coverage is very limited.

**BOX 2.4** 

Accumulating socio-economic disadvantage: Gender gaps in lifetime income

Income inequality between women and men is usually measured in terms of gender gaps in pay per hour, week, month or year. These data provide a snapshot, but they do not tell us anything about how women's disadvantage accumulates over their lifetimes. Gender pay gaps, as well as differences in labour force participation rates, types of employment (informal vs. formal, wage vs. self-employment), levels of education and experience, and the generosity of social transfers, all contribute to gaps in women's and men's income over the longer term.

In a study on Germany, France, Sweden and Turkey, the factors that generate or mitigate gender gaps in lifetime income were assessed using actuarial methods.<sup>56</sup> These countries have diverse policy regimes: Sweden has a 'universal' and relatively gender-egalitarian welfare regime; France and Germany are two 'conservative', social insurance-based welfare regimes; and Turkey is a middle-income country with patchy social security coverage. The gender gaps in labour force participation in the four countries also vary widely. At one end of the scale, in Sweden, 60 per cent of women were in the labour force in 2013 (compared to 68 per cent of men); while in Turkey, in the same year, only 29 per cent of women were in the labour force (compared to 71 per cent of men).<sup>57</sup>

Gender gaps in lifetime income are sizeable across all four countries. In France and Sweden, women's lifetime income after all social transfers is 31 per cent lower than men's. In Germany, women can expect to earn 49 per cent less than men, while in Turkey, a woman is likely to earn just 25 per cent of a man's income over her lifetime.

Women's lower levels of labour market participation, which are in part the result of their unpaid care and domestic responsibilities, are the most important factor in explaining the gender gap in lifetime income. For example, in Germany, by the age of 45, a woman who has given birth to one child can expect to earn up to US\$285,000 less than a woman who has worked full time, without interruption.<sup>58</sup>

The results show that social transfer systems—such as pensions and family allowances, alongside comprehensive policies to support women's employment, including childcare services and parental leave can make a critical contribution to reducing gender gaps in lifetime income (see Chapter 3).

While the results of this study are only for four countries, those for France, Germany and Sweden they may be indicative of the range of gender gaps in lifetime income in developed countries. The results for Turkey demonstrate what might be expected in countries where women's labour force participation is low, or in contexts where the majority of women work in informal jobs and social security coverage is limited.

Women's employment options are hugely limited by societal expectations that burden them with disproportionate responsibility for unpaid care and domestic work. Without adequate support, they may 'choose' part-time or informal work that can be combined with these unpaid responsibilities. Labour market institutions and practices also channel women into a narrow range of gender segregated occupations at lower levels in the employment hierarchy, leading to gender-based pay differentials. And because women typically earn less than their male partners, household decisions tend

to reinforce a division of labour where men 'specialize' in paid work while women 'specialize' in homemaking.

Redressing women's socio-economic disadvantage requires concerted action on three fronts to break this cycle. First, a reorganization of unpaid care and domestic work is required; second, efforts are needed to break down occupational segregation in the labour force; and third, gender pay gaps need to be reduced. The next three sections analyse the challenges and assess progress in these three areas.

### UNPAID CARE AND DOMESTIC WORK: THE FOUNDATION FOR ALL ECONOMIC ACTIVITY

Unpaid care and domestic work contributes to human well-being and to overall economic development through nurturing people who are fit, productive and capable of learning and creativity.<sup>59</sup> Unpaid care and domestic work produces and reproduces the labour force on a day-to-day basis and over generations for the market, but conventional analyses of employment and labour markets tend to ignore it altogether (see Box 2.5).<sup>60</sup>

### **BOX 2.5**

### **Unpaid work: A note on terminology**

Unpaid work includes a diverse range of activities that are carried out predominantly by women without remuneration. There are three broad categories referred to in this report.<sup>61</sup>

- Unpaid work in a family business, involving the production of goods or services for sale on the market for no direct pay, which is referred to as contributing family work
- Unpaid work that involves the production of goods for self-consumption (e.g., collecting water or firewood)
- Unpaid work that involves the provision of services for self-consumption (e.g., cooking or cleaning as well as person-to-person care)

This Report uses the concept of unpaid care and domestic work to include the latter two types of work. In addition to person-to-person care (such as feeding a child or bathing a frail elderly person) and domestic work, this also includes other activities (such as the collection of water or firewood) that are critical for 'reproducing' people on a day-to-day basis, particularly in low-income settings.

Despite its enormous value, unpaid care and domestic work remains largely invisible in standard measures of the economy (see Chapter 4). While unpaid work in family businesses is routinely included in calculations of gross domestic product (GDP), unpaid care and domestic work, as defined in this report, is rarely included in what is known as the System of National Accounts (SNA) production boundary.

Although the collection of water and firewood has officially formed part of the SNA production boundary since 1993, this is rarely followed through in practice. All other unpaid care and domestic work at the household level continues to be referred to in the SNA as a 'self-contained activity with limited repercussions on the rest of the economy.' 62

This Report takes a fundamentally different view: that the unpaid provision of services in households for own consumption is a form of work that has immediate repercussions for economies, large and small, through its impact on the wider labour force. This perspective is gaining ground: in 2013, the International Conference of Labour Statisticians (ICLS) agreed some important changes in how work and employment are defined and measured. It was decided that unpaid care and domestic work will now be categorized as work, which should lead to better measurement and valuation of these activities in the future (see Box 2.3).<sup>63</sup>

### The unequal distribution of unpaid care and domestic work

Across all economies and cultures, women and girls carry out the bulk of unpaid care and domestic work. Globally, women do nearly 2.5 times as much of this work as men, with large gender disparities in time spent cooking, cleaning and caring for household members (see Annex 3). 64 Women's involvement in this work varies greatly across countries depending on the extent and coverage of public services such as water and sanitation, energy, health and childcare. Within countries, there are also significant variations in the amount of unpaid care and domestic work carried out by women based on age, income, location and the presence of young children in the household.65

For example, in Algeria, women in rural areas do 5.5 hours of unpaid care and domestic work per day, compared to 5.1 hours for urban women, rising to 7.3 hours a day for women with children younger than 4 years. Men's contribution to domestic work remains constant at less than one hour per day across all these categories. 66 In Pakistan, rural women do 4.9 hours of unpaid care and domestic work per day compared to 0.5 hours for rural men. 67

The broader economic and social context also makes a difference to women's unpaid care and domestic work. Health crises such as the HIV pandemic and the more recent outbreak of the Ebola virus disease create additional unpaid care and domestic work burdens, as well as health risks, for women (see Box 3.7). Where health systems are under-resourced or over-stretched, home-based carers, predominantly women, take up the slack with little support or remuneration (see story: A seat at the table). 68 Austerity measures adopted following the global financial crisis have further increased the burden of unpaid care and domestic work, particularly for poor women who are often the most reliant on public services. 69

# Responsibility for care limits women's economic opportunities

Women's disproportionate responsibility for unpaid care and domestic work limits their participation in the labour force. In the European Union (EU), in 2013, 25 per cent of women compared to only 3 per cent of men cite care and other family responsibilities as the reason for not being in the labour force. The impact of women's care responsibilities on labour market outcomes is also reflected in significant differences between employment rates of women with and without children.

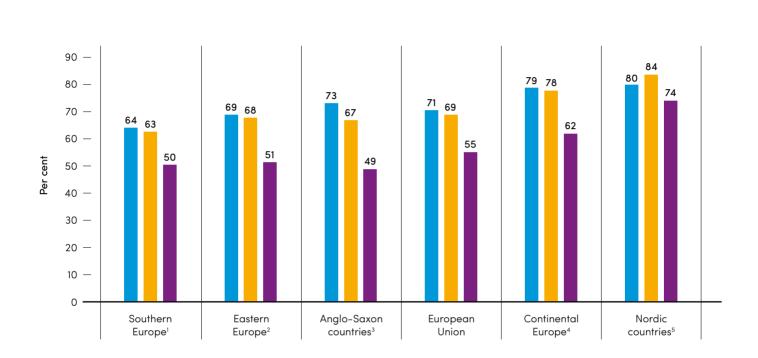
Policy can also make a huge difference here: EU countries that provide comprehensive support to working parents have higher rates of female employment than countries without such policies.<sup>71</sup> The provision of childcare services is strongly associated with higher rates of women's employment, but policies to promote paid parental leave also have a significant impact.<sup>72</sup>

Figure 2.4 compares employment rates of mothers in EU countries, according to different types of family policy regimes and the number of children they have. At one end of the scale, in the Nordic countries, where comprehensive support for working parents includes generous paid leave, high quality public childcare services and flexible working options, women with children have higher than average employment rates. At the other end of the scale, in Southern Europe, where such support is minimal, women with children are least likely to be employed. The differences in employment rates between countries are particularly wide for women with two or more children.

In developing countries, being married, as well as the presence of young children in the household are associated with lower employment rates for women but higher rates for men.<sup>73</sup> For example, in Mexico, 46 per cent of women aged 25–34 in households with very young children were in the labour force in 2010 compared to 55 per cent of women in households without children. The figures for men were 99 and 96 per cent, respectively.<sup>74</sup>

Inadequate childcare support
Survey data from 31 developing countries
illustrate the problems faced by working women

Figure 2.4 Average maternal employment rates by number of children in European Union countries, by family policy regime, 2013 → In Europe, women's employment rates are much higher in countries where family-friendly policies are in place



Source: UN Women calculations using data from Eurostat 2015.

Note: Family policy regime classification as in Thévenon 2011:

- 1. Limited assistance to families.
- 2. Long leave but low cash benefits and childcare for children under age 3.
- 3. Period of paid leave is short, with support targeted to low-income, single-parent families and families with preschool children.

  4. High financial support but limited service provision to support dual-earner families with children under age 3.
- 5. Continuous, strong support for working parents of children under age 3.

in accessing childcare. When asked who minds their children while they are at work, 39 per cent of working women with children under the age of 6 said that they themselves care for them. Only 4 per cent of those surveyed reported using organized childcare or nursery arrangements, as shown in Figure 2.5. Among the poorest women,

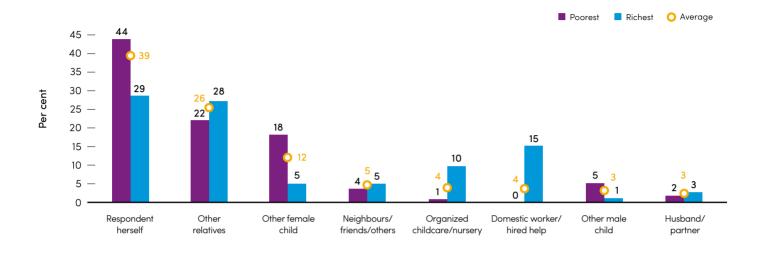
a negligible 1 per cent used such facilities, with many relying on other relatives or older daughters to provide care. The fact that so many women, especially the poorest, have to mind their children at their workplace influences what kind of work they can do, as well as the quality of care that their children receive.

2 children 3+ children

Figure 2.5

Typical childcare arrangement for employed women with children under age 6

→ Very few employed women in developing countries have access to organized childcare or nurseries



Source: Unweighted averages calculated by UN Women using data from ICF International 2015.

Note: N=31 developing countries. Surveys were conducted between 1995 and 2002. This indicator corresponds to the percentage of respondents answering the question "Who looks after your child(ren) while you are at work?"

#### The impact of elder care

As populations are ageing, there are also rising demands to provide care for the sick and elderly. In Organisation for Economic Co-operation and Development (OECD) countries, more than 10 per cent of adults aged 50 and over, of whom two thirds are women, provide some form of informal care—typically unpaid—to the sick or elderly. This figure is set to rise by 20 to 30 per cent by 2050 in some countries. As with childcare, care of the sick and elderly impacts negatively on women's employment options. In the United States, for example, a study found that women aged 55 to 67 who provided unpaid care to their parents reduced their work hours by 41 per cent, on average. The sick and elderly work hours by 41 per cent, on average.

Meanwhile, governments, particularly those in developing countries, have not consistently

addressed elderly care as a policy issue. Two thirds of the global population aged 60 and over live in developing countries, and by 2050 this share is projected to rise to 80 per cent.<sup>77</sup> The issue of elder care will therefore become increasingly important and, if left unaddressed, will continue to be a significant impediment to women's employment opportunities (see Chapter 3).

# Recognizing, reducing and redistributing women's unpaid care and domestic work

Governments in developing countries can take a range of measures to recognize, reduce and redistribute women's unpaid care and domestic work. These include: investments in basic social services and infrastructure, particularly health care, and water and sanitation, which are critical to reducing the drudgery of this work; and

provision of childcare services, which can enable women to participate in paid work. These policy areas are explored in more detail in Chapter 3.<sup>78</sup>

Investments in electricity and energy infrastructure, such as clean cook-stoves are also essential. Some 1.3 billion people lack basic electricity to light their homes, while almost 3 billion people worldwide rely on solid fuels for cooking and heating. Women and girls, especially those in rural areas, spend many hours collecting wood, charcoal, animal manure and crop residues for this purpose. Traditional biomass-burning cook-stoves are the primary contributor to indoor air pollution, which is responsible for more than 4 million deaths annually, but in addition, these deficits impose unpaid work burdens that limit the time women and girls have available for paid work, education and leisure.

A comprehensive system of paid parental leave is also needed to facilitate women's access to labour markets, including: maternity leave, which allows mothers to recover from childbirth and care for young infants during the first weeks of their lives; paternity leave, which enables fathers to support their partners in the weeks following the birth; and parental leave, which can be taken by mothers or fathers over a longer period of time.

# Maternity leave: Some progress but inadequate coverage

The ILO Maternity Protection Convention (No. 183) provides that mothers, including those in informal work, are entitled to maternity leave of not less than 14 weeks, which should be paid for collectively (i.e., not only by employers) at a rate of at least two thirds of previous pay. 82 Virtually every country in the world has adopted some form of maternity protection legislation, but only 63 countries comply with these ILO minimum standards. 83 Even where laws are in place, practical obstacles prevent women from claiming their rights: it is estimated that only 28 per cent of employed women worldwide enjoy any paid maternity leave in practice. 84

Within the developing world, Latin American countries have made considerable progress in complying with the ILO standard of 14 weeks paid maternity leave and in ensuring that more women, including those in informal work, are eligible. In Brazil, rural and domestic workers gained the right to maternity leave in 1991 and, following a court ruling in 2012, temporary workers are now also eligible. Chile and Costa Rica also grant rights to maternity leave to temporary workers. Yet, even where informal workers are legally entitled to take maternity leave, take-up is often low.85 Ensuring that maternity leave benefits are comparatively generous, preferably with full replacement of previous earnings, alongside efforts to extend coverage and monitor implementation, is important to reduce the barriers for low-income women to access their entitlements.

While maternity leave provision can support women to remain in paid employment, substantive equality also requires policies to address gender stereotypes associated with caregiving and to promote more equal sharing of unpaid work. Short leaves from the labour force can strengthen women's labour market attachment, but longer leaves can lead to detachment and a deterioration of skills. Longer leaves also increase the risk of employers discriminating against pregnant women or women of childbearing age. For all of these reasons, the introduction of policies to make paternity or parental leave both available and attractive to fathers is important.

# Parental and paternity leave: Challenging gender stereotypes

In 2013, provisions for paternity leave and parental leave were in place in 80 and 66 countries, respectively. However, entitlements tend to be very limited and variable—sometimes just one or two days of unpaid leave. 88 In 1974, Sweden became the first country in the world to grant parental leave as a family entitlement that both parents could share. Over the next 15 years, Denmark, Finland, Iceland and Norway followed suit. 89

Today, parental leave is commonplace in Developed Regions and Central and Eastern Europe and Central Asia. It is rare in other regions and, where it does exist, is usually unpaid. In Latin America, for example, where there has been good progress on extending maternity provision, attempts to extend paternity or shared parental leave have been very limited. This 'maternalist' approach leaves traditional gender roles firmly intact and potentially reinforces women's role as the main caregiver for children. In the state of t

In addition, the provision of gender-neutral parental leave does not automatically lead to gender equality in take-up. Even where policies allow sharing of parental leave, mothers still take the majority of this time.<sup>92</sup> Studies find that men are stigmatized for taking their leave entitlements and considered less worthy of promotion.<sup>93</sup> In

response to low take-up, Norway was the first country to pioneer so-called 'daddy quotas', where portions of non-transferable leave are taken on a 'use-or-lose' basis. Such quotas have since been replicated in several countries, and evidence on take-up of leave shows that these measures make a difference. In Iceland, for example, 84 per cent of fathers took their full three-month quota of leave in 2007.94 Such policies may also increase men's longer-term willingness to assume care responsibilities.95

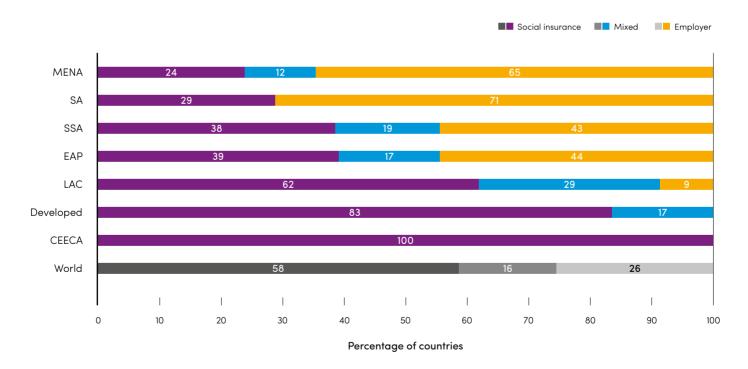
### Financing maternity, paternity and parental leave

The generosity of leave benefits, as well as how they are financed, matter for gender equality. First, all leave should be paid at a relatively high percentage of normal salaries (or 'replacement rates') to prevent loss of earnings for mothers,

Figure 2.6

Financing of maternity leave by region, 2013

—> In a quarter of countries, employers alone fund maternity leave



Source: UN Women calculations using data from ILO 2014d

especially those on low incomes who would not otherwise be able to afford to take leave. <sup>96</sup> In Developed Regions and Central and Eastern Europe and Central Asia, replacement rates of at least two thirds of previous pay are the norm, but such rates are much less common in developing countries. <sup>97</sup> Where applied to paternity and parental leaves, high replacements rates are also important to encourage men to take up their entitlements given that they usually earn higher wages than women. <sup>98</sup> High rates also send a strong message that care work is socially valued.

Second, collective financing for paid parental leave through general taxation or social insurance systems is preferable to financing by individual employers, which may make them reluctant to hire women of reproductive age. <sup>99</sup> Currently, maternity leave is funded through social security contributions in 58 per cent of countries, by employers in 26 per cent and through a mix of government and employer contributions in the remaining countries (see Figure 2.6). <sup>100</sup> Employers are responsible for funding leave in most countries in the Middle East and North Africa and South Asia. These are also regions where the majority of countries do not meet the ILO standard of 14 weeks paid maternity leave and where women's LFPR is particularly low.

### **Recommendations**

Policies to recognize, reduce and redistribute unpaid care and domestic work are vital to advancing substantive equality. Public investments in basic infrastructure and family-friendly policies broaden women's paid employment options, thereby redressing their socio-economic disadvantage. Promoting more equal sharing of unpaid care and domestic work between women and men would also help to address stereotypes and change social norms, with the potential to transform both labour markets and households alike. To move towards substantive equality, governments need to:

 Invest in basic infrastructure and services (water and sanitation, health, electricity and clean cook-stoves) to reduce women's unpaid care and domestic work burdens and liberate time for productive activities and leisure (see Chapter 3)

- Extend coverage of childcare services in line with the needs of working parents (see Chapter 3)
- Work towards comprehensive paid leave systems, including maternity leave of at least 14 weeks, paternity leave and parental leave that can be shared between parents
- Extend coverage of maternity, paternity and parental leave entitlements to informal workers, along with measures to ensure implementation
- Ensure that leave is paid at a minimum of two thirds of previous earnings, so that poorer women and men can afford to take it
- Finance leave through collective mechanisms such as social security contributions and/or general taxation
- Incentivize fathers to take up paternity and parental leave, including through 'use-or-lose' quotas.

## ADDRESSING PERVASIVE OCCUPATIONAL SEGREGATION

Increased participation in the labour force does not guarantee a level playing field for women in terms of their labour market outcomes. Gender-based occupational segregation—whereby women and men tend to be employed in different occupations (horizontal segregation) and at different levels, grades or positions of seniority (vertical segregation)—is a key factor in women's socioeconomic disadvantage.<sup>101</sup> It is prevalent in both formal and informal employment.

# Patterns and consequences of occupational segregation

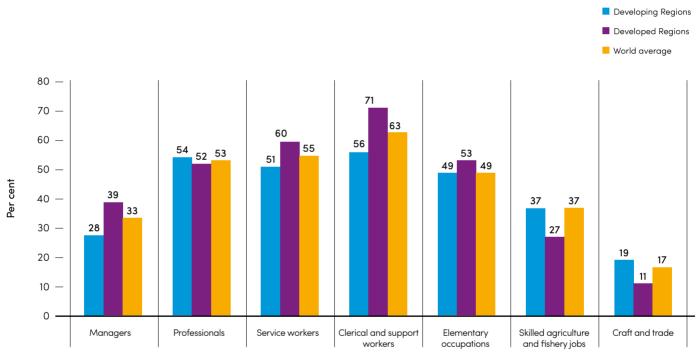
Occupational segregation is widespread, persistent and relatively resistant to change even as countries develop economically. The negative consequences of occupational segregation are multiple and far-reaching, including on the quality of work women can access and the valuation of

their skills. Its most pernicious impact, overall, is in maintaining pervasive gender pay gaps.<sup>103</sup> The exclusion of large sections of the labour force from certain jobs is also a waste of human talent with negative consequences for the economy as a whole.<sup>104</sup>

Figure 2.7 presents data on occupational segregation by region, showing that it is both prevalent and has a strikingly similar pattern across developed and developing regions. Each occupational category includes both formal and informal workers.

Figure 2.7
Share of women in total employment in select occupational groups, 2013

→ Patterns of occupational segregation are similar in all countries, with women over-represented in clerical and support roles



Source: UN Women calculations using occupation data from ILO 2015a.

Note: Data are weighted averages calculated for 99 countries of which 74 are in Developing Regions, and 25 are in Developed Regions, using the latest available data for each country.

Globally, women are over-represented in clerical and support positions (63 per cent) and in service and sales roles (55 per cent) compared to managerial occupations (33 per cent). They are under-represented in skilled work in agriculture and fisheries (37 per cent) and in craft and trade occupations (17 per cent). At 53 per cent, women's

share of professional occupations is significant in all regions, but there is also marked gender segregation within this category.<sup>105</sup> For example, data for the United States shows that among health-care professionals, women are 36 per cent of physicians and surgeons compared to 90 per cent of registered nurses.<sup>106</sup>

Like formal work, informal employment is highly segregated along gender lines. The category of 'elementary' occupations in Figure 2.7 includes many informal jobs, with women concentrated in domestic work and cleaning while men are more likely to be in low-skilled mining and manufacturing work.

### Trends in occupational segregation

Over the last two decades, there has been a slight decline in the extent of occupational segregation as women have continued to move into job categories that are already quite 'mixed'. At the same time, occupations that were dominated by men to begin with have continued to offer few opportunities to

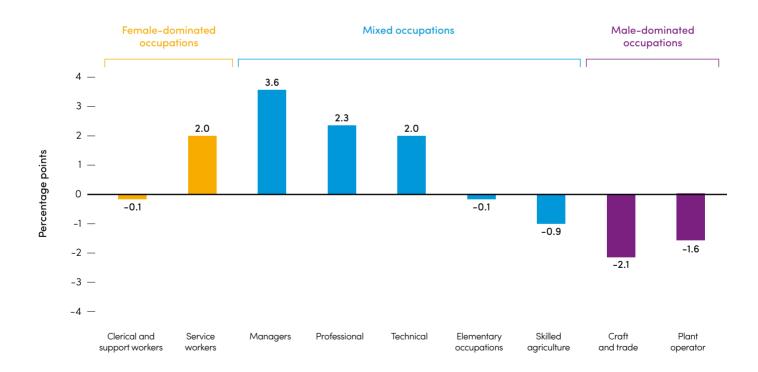
women. Predominantly female occupations, which tend to be those with lower status and pay, have remained feminized or become more so.<sup>107</sup>

Figure 2.8 shows an increase in the share of women in certain mixed occupational categories between 2000 and 2010 such as leadership and management and professional and technical occupations.

However, over the same period, women's share in male-dominated occupations—for example, craft and trade jobs and plant and machine operator and assembler positions—declined by 2.1 and 1.6 percentage points respectively. Female-dominated occupations such as clerks and service workers also saw little change.

Figure 2.8
Change in women's share of occupations, 2000–2010

→ More women have become managers and professionals, but segregation in female and male-dominated occupations has become more entrenched



Source: UN Women calculations using data from ILO 2015c.

Note: The sample size is 83 countries. The classification of occupations as mixed or female- or male-dominated follows the rule proposed by Hakim 1993, cited in Bettio and Verashchagina 2009. Female-dominated occupations are those where the female share is 15 percentage points above the share of women in total employment (i.e., 55 per cent or more); male-dominated occupations are those where the female share is 15 percentage points below their share in total employment (i.e., 25 per cent or less); and the rest are mixed. The female share calculation used to determine the sex dominated occupations are based on the latest country data. The averages used to calculate the change are unweighted.

### Causes of occupational segregation

The persistence of occupational segregation can be explained by gender differences in education, training and experience; discrimination; social norms; and the unequal distribution of unpaid care and domestic work. Deeply ingrained stereotypes about gender roles and differences in aptitudes, and the stigmatization of certain occupations, play an important part in shaping preferences and maintaining occupational segregation.

Higher levels of education are associated with a reduction in occupational segregation in the United States: analysis of data from 1970 to 2009 found the largest decreases in segregation among college graduates, but very little change among those with incomplete secondary education. This analysis also found that the pace of change during this period decreased significantly, all but stalling in the 2000s, suggesting that education is not enough on its own to eliminate the problem.

Furthermore, the differences in girls' and boys' fields of educational specialization remain entrenched and strongly influence occupational segregation. These differences start early but grow larger as young people progress through the education system. Women are more likely to study humanities, while men specialize in highly-valued technical and scientific fields. Gender differences in subject choices at school also lead to women's lower access to technical and vocational education and training (TVET) that could improve their skills and labour market outcomes. Expression of the science of the start of the science of the science

Gender-based violence perpetuates occupational segregation. Pervasive sexual harassment and other forms of violence in the workplace serve to reinforce or maintain existing hierarchies and gender power relations. For example, women may be reluctant to take up a job in a male-dominated occupation or apply for a promotion because of a real or perceived threat of harassment or violence, thereby perpetuating segregation.

A recent survey in EU countries found that 75 per cent of women in management and higher professional positions and 61 per cent of women in service sector occupations have experienced some form of sexual harassment in their lifetime.<sup>113</sup> In a study of women working in typically male trades in the United States, nearly a third reported that they frequently or always experienced sexual harassment.<sup>114</sup> While there are no comparable surveys for developing countries, several studies highlight that women are frequently targeted for sexual harassment by employers, suppliers, managers or service providers asking for sexual favours in return for timely payment or for promotion.<sup>115</sup>

Such violence impacts women at every level: women in leadership or management positions may be targeted because they present a threat to male power.<sup>116</sup> For some women, such as domestic, migrant or sex workers, abuse may be especially difficult and risky to counter because of the lack of legal protection or access to justice.<sup>117</sup>

The lack of support for childcare in developing countries and the fact that women often have to combine childcare with income earning (see Figure 2.5) contribute to their segregation in informal self-employment such as home-based work. Similarly, service sector jobs are more likely to offer work schedules aligned with unpaid care and domestic work demands (e.g., teaching) or flexible or part-time working hours (e.g., sales or clerical work) that enable women to combine paid and unpaid work. Women's employment in the service sector has risen from 36 per cent of total women's employment in 1990 to 51 per cent in 2013. The concentration of women in these roles means that these jobs are typically undervalued and come with a pay penalty.

A significant part of the growth of service sector jobs has been in paid domestic work. For example, in Latin America and the Caribbean, paid domestic work accounts for 15 per cent of the female workforce and contributed 22 per cent of the growth in female employment in the service sector in this region between 1995 and 2010. The clustering of low-income women, many of them migrants and/or from ethnic minorities, into paid domestic work has contributed to the persistence of occupational segregation at the bottom of the employment ladder. Meanwhile, better off, professional women

have benefited from the availability of cheap domestic labour to improve their own job prospects, deepening class inequality between women.<sup>121</sup>

### Addressing occupational segregation

In recognition of women's rights to work in any occupation they choose, 67 governments worldwide have legislated against gender discrimination in hiring practices (Annex 3). Governments have also repealed leaislation that restricted the types of work that women can do by, for example, banning them from working at night or in particular industries.<sup>122</sup> These laws are an important step forward in preventing direct discrimination, but further policy action is needed to achieve substantive equality, to address the indirect drivers of occupational segregation and the limits that it places on women's access to decent work. Tackling gender stereotypes about the jobs that women are 'capable' of doing and that are considered socially 'appropriate' are a crucial part of this effort.

Education, training and mentoring

Innovative approaches to education and training that challenge stereotypes and are designed to reach women and girls throughout their lives have an important role to play in addressing occupational segregation. For women who are stuck in low-paid, informal employment, lack of basic education and training can be a major barrier to accessing better quality employment. Globally, nearly 800 million adults are illiterate and lack numeracy skills, and almost two thirds of them are women.<sup>123</sup> Some groups of women are particularly disadvantaged: in Latin America, for example, indigenous women are more than twice as likely to be illiterate than non-indigenous women.<sup>124</sup> Adult and non-formal education programmes that support women to qualify in more highly-valued occupations are essential to enhancing their opportunities in labour markets (see story: Making rights real).

For women working in global value chains as wage workers or small producers, opportunities for training can help them to access more remunerative activities. Such training needs to be carefully designed to take into account women's responsibility for unpaid care and domestic work, which makes participating in the

evenings or weekends difficult, and to ensure that women working in temporary roles or as seasonal workers in value chains can afford to take part.<sup>125</sup>

Programmes that encourage girls to study sciences and technical subjects and offer career advice can effectively challenge deeply ingrained stereotypes that contribute to gender differences in subject choices. In Nigeria, for example, the Youth for Technology Foundation has established the Young Girls Science and Health Tele-Academy, which encourages girls to identify real-life challenges in their communities and to conduct scientific research and adapt engineering techniques to address them. More than half of the graduates from the Tele-Academy have gone on to study science, technology, engineering and mathematics (STEM) at university or pursue careers in these areas.<sup>126</sup>

Young women's access to TVET programmes can also be improved by providing support for their unpaid care and family responsibilities. The Joven programmes in Latin America have shown positive impacts for young women. In Peru, for example, the *Projoven* programme targeted young women and men from poor families living in urban areas, providing three months of classroom training and internships, with the explicit aim of equipping women with skills for traditionally male occupations. Trainees received a stipend, with mothers receiving double the regular amount to support their participation. After 18 months, female participants were 15 per cent more likely to be employed and they generated 93 per cent more labour income compared to non-participants with similar backgrounds. Levels of occupational segregation were also lower among participants. 127

For women who make it into traditionally maledominated occupations, support is needed to prevent the 'leaky pipeline' effect, whereby women drop out before they reach more senior positions. The African Women in Agricultural Research and Development project, for example, has provided tailored fellowships since 2008 to nearly 400 women scientists to build their skills and develop leadership capacity through mentoring and networking. With more women enrolling in agricultural science in sub-Saharan Africa, this career development

programme aims to address the greater drop-out rates of women in this field.<sup>128</sup>

### Targets and quotas

Targets and quotas are another way to break down occupational segregation and tackle stereotypes. These have been more effective in addressing vertical than horizontal segregation, since breaking down stereotypes about women's ability to take on management and leadership positions—for example, on corporate boards—is easier than encouraging men to go into occupations such as childcare, which have traditionally been seen as 'women's work' and poorly compensated.

But even where such jobs are relatively decent, encouraging men to take up feminized occupations can be difficult, as the experience of Norway illustrates. A ministerial decree passed there in the 1990s aimed to increase the representation of men among kindergarten staff to 20 per cent. <sup>129</sup> By 2010, after sustained effort by the Government, around 10 per cent of these workers were men. Even at this low level, the country had the highest proportion of male kindergarten workers in Europe. <sup>130</sup>

By contrast, Norway introduced a 40 per cent quota for women in corporate boards in 2006 that was fulfilled within two years.<sup>131</sup> This visible success has led a number of other countries to follow suit, including Belgium, Brazil, Germany, Iceland, Italy, Malaysia, the Netherlands and Spain.<sup>132</sup> Targets

and quotas have also been used to increase women's access to decision-making roles in the public sector (see section Boosting women's public sector employment, below).

Ending violence in the workplace By 2014, 125 countries had passed legislation on sexual harassment in the workplace (see Annex 3).133 The scarcity of data on the prevalence of violence against women makes it hard to assess the impact of such laws, although they undoubtedly send an important signal that such behaviour in the workplace is unacceptable. Ensuring these laws are effectively implemented requires employers to invest in workplace training of employees and managers, as well as awareness-raising on grievance procedures and support for women to take cases to court. Training has been found to be associated with a change in attitudes and increased awareness about sexual harassment, particularly among men.<sup>134</sup>

Additional measures are needed to ensure that women in informal employment are equally protected from violence and harassment. Ensuring that legislation is drafted broadly to encompass a wide range of workplaces, including homes where domestic workers are located, and includes provisions to support these women's access to justice is critical. Investments in urban infrastructure for informal traders such as market women can also help to create safe environments for women workers (see Box 2.6).

### **BOX 2.6**

### Safer marketplaces in Port Moresby, Papua New Guinea

Women comprise 80 per cent of market vendors in Papua New Guinea's capital, Port Moresby. The markets are an important venue for women from the city as well as those from surrounding rural areas to sell their goods, generate incomes and develop social networks. However, until recently, the markets were not conducive or safe spaces for traders: waste management and water and sanitation facilities were virtually non-existent and violence against women was rife.

Some 55 per cent of female vendors interviewed in 2011 said they had experienced some form of violence in the markets and 22 per cent spoke of incidents of sexual violence. Most women did not report these crimes or seek justice. Women were also targeted for extortion, where they were forced to make payments in return for security or safekeeping and storage of produce. Police and security personnel often lacked training and in some cases were themselves implicated in the violence.

The Port Moresby Safe City Free from Violence against Women and Girls Programme is implemented by UN Women and United Nations Human Settlements Programme (UN Habitat) in partnership with the local authority, the police, women's organizations, vendors and customers.<sup>135</sup> It focuses on making the city's markets safe for all who use them.

Local market bylaws now include articles that address women's safety. Women vendors are returning to the markets following a first phase of infrastructure improvement. A targeted public awareness campaign on sexual harassment and sexual violence has been developed. One innovation of the programme has been a partnership between the National Capital District Commission (NCDC) and financial institutions to enable the collection of market fees via the use of mobile phone technology. This reduces women's exposure to extortion and improves revenue collection by the NCDC.

The International Trade Union Congress (ITUC) and other trades unions are calling for a new ILO convention on gender-based violence to spur stronger action on this issue by governments and employers. A convention is needed that would address all forms of violence and sexual harassment in the workplace as well as outline measures for employers to support women experiencing intimate partner violence. It would cover socio-economic and legal issues, access to justice, occupational health and safety, and education.<sup>136</sup> In 2015, with support from workers' groups and some governments, the ILO Governing Body will consider putting this issue on the agenda of a future International Labour Conference.137

#### Recommendations

Occupational segregation plays a significant part in maintaining and reinforcing women's socioeconomic disadvantage. This has a direct impact on pay and perpetuates the gender pay gap. Policies are needed that ensure women have equal access to a full range of economic opportunities and can make the best use of their talents. Governments, trade unions, educational institutions and employers need to:

- Ensure that laws are in place that prohibit discrimination against women in hiring, training and promotions and repeal laws that restrict women's access to certain occupations
- Enable women's lifelong access to education, training and mentoring, including basic literacy, on-the-job training to upgrade their skills and training in non-traditional skills to support them to move up the occupational ladder
- Provide career advice and encouragement to young women through, for example, mentoring to study STEM and other male-dominated subjects, as well as improved access to TVET
- Adopt and implement quotas and targets to reduce vertical segregation
- Address sexual harassment in the workplace through passing and implementing appropriate laws as well as through training, awarenessraising and support to women to access justice
- Galvanize further action by governments and employers through a new ILO convention on gender-based violence.

#### **CLOSING GENDER PAY GAPS**

Persistent gender pay gaps are a feature of almost all labour markets. Globally, women on average are paid 24 per cent less than men. At the regional level, the pay gap ranges from 33 per cent in South Asia to 14 per cent in the Middle East and North Africa. In this region, relatively few women are employed, but those that are tend to be highly educated and in well-paid jobs, which accounts for the lower gender pay gap (Annex 4). Since gender pay gaps can only be calculated reliably for those in wage employment, these global and regional figures understate the real extent of earnings differentials in developing countries where self-

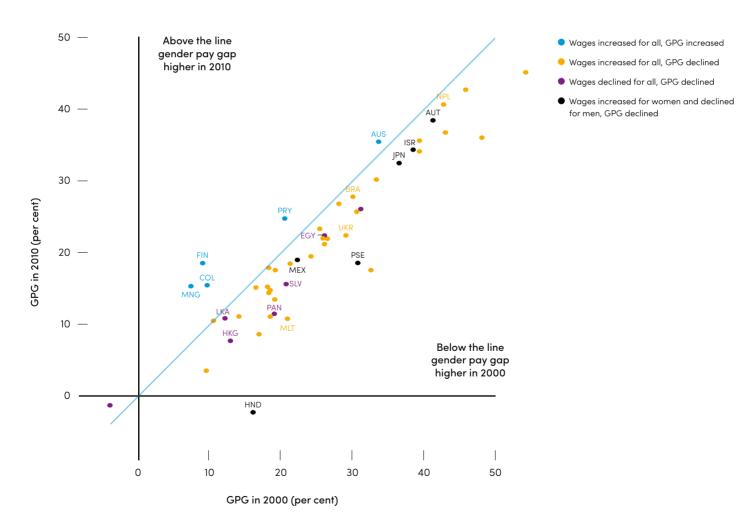
employment is prevalent.<sup>139</sup> Gender pay gaps and women's lower labour force participation, result in large cumulative gaps in lifetime income between women and men (see Box 2.4). They also contribute to women's disadvantage in pension income in later life (see Chapter 3).

### Gender pay gaps: Progress and regress

Overall, gender pay gaps have narrowed slightly in the last decade, declining between 2000 and 2010 in 45 out of 50 countries with available data (see Figure 2.9). But the pace of change has been slow and large gaps remain in most countries. In Australia, Colombia, Finland, Mongolia and Paraguay gender pay gaps have actually widened.

Figure 2.9
Unadjusted gender pay gap (GPG), 2000 and 2010

→ Gender pay gaps have narrowed in most countries, but sometimes in the context of declining wages for men



Source: UN Women calculations using nominal wage data from ILO 2015b and Consumer Price Index data from World Bank 2015d.

Note: Wage data used for this analysis refers to mean earnings of employees, and includes remuneration made in cash and in-kind for time worked, work done and paid leave.

For those countries where gender pay gaps have narrowed, it is important to look at why: is this happening in a context of overall wage growth, where women are catching up with men? Or is it happening in a context of declining wages, where living standards are falling for everyone? Figure 2.9 suggests a mixed picture.

Out of the 45 countries where gender pay gaps have declined, 32 have seen unequivocally positive change, with an overall increase in real wages and a narrowing gender pay gap, meaning that women's wages have grown faster than men's. This has been the case, for example, in Brazil, Malta, Nepal and Ukraine. Meanwhile, in five countries gender gaps have narrowed in a context of falling real wages for both women and men. In these cases, gaps have narrowed only because men's wages have fallen more dramatically than women's. This pattern—which prevails in Egypt, El Salvador, Hong Kong (SAR China), Panama and Sri Lanka —can hardly be considered progress, because instead of women catching up there is a levelling down for all.140

In the six remaining countries, the gender pay gap has narrowed in the context of rising real wages for women and falling or stagnating wages for men. This is the case in Austria, Honduras, Israel, Japan, Mexico and the State of Palestine, where women have been gaining some ground in terms of their pay while men have lost out.

The deterioration of men's wages is particularly marked for those on low incomes. In developed countries, the disappearance of manufacturing jobs due to technological progress and the decline of traditional industries, coupled with the reduced influence of organized labour, has led to downward pressure on the wages of less educated male workers. 141 In developing countries, globalization and trade liberalization have increased skill-premiums for a minority of highly educated workers. But for the majority of lowerskilled workers, greater capital mobility, declining unionization and lack of regulation have kept earnings at low levels. 142

# 'Glass ceilings' and 'sticky floors': variations in gender pay gaps

The largest gender pay gaps are usually found at the top of the wage distribution—the 'glass ceiling' for highly skilled women workers—and at the bottom—the 'sticky floor' for women working in the lowest paid jobs. As a corollary, gender pay gaps tend to be larger in countries where the overall distribution of wages is more unequal. In the OECD, for example, gender pay gaps are smaller in the Nordic countries where overall wage inequalities (or wage dispersion) are lower.

In a study of 26 European countries, a glass ceiling was found in 11 countries and a sticky floor in 12. In three countries—Germany, the Netherlands and Norway—women at both ends of the wage distribution faced large gender pay gaps. 145 Similar patterns are found in many developing regions if education is taken as a proxy for socio-economic status. Gender pay gaps tend to be large for workers without education but are even larger for those with secondary and postsecondary education.<sup>146</sup> They are also often wider in informal compared to formal employment. In sub-Saharan Africa, for example, the gender pay gap is 28 per cent in informal employment, where the majority of women work, compared to 6 per cent for formal workers.147

With regard to rural-urban differences, gender pay gaps are sometimes wider in urban areas. This may be because employment options in rural areas for both women and men are quite limited and low paid across the board, while urban areas may offer a wider range of work opportunities, albeit with greater pay differentials.148 For example, in South Asia, urban women earn 42 per cent less than their male counterparts; while rural women earn 28 per cent less than rural men. Both women and men have lower than average earnings in rural areas and, in absolute terms, rural women are at the bottom of the earnings ladder.<sup>149</sup> In parts of Latin America, gender pay gaps are compounded by ethnicity, resulting in indigenous women being particularly disadvantaged.150

### Causes of gender pay gaps

In looking for the causes of gender pay gaps, standard economic analyses often attempt to isolate direct or 'pure' discrimination by controlling for a host of factors that influence women's and men's pay, including education and work experience. While 'pure' discrimination is associated with employers who deliberately choose to pay women less than men for the same jobs, other components of the gender pay gap are often attributed to gendered preferences (i.e., women 'preferring' jobs in less remunerative sectors) or choices (i.e., women acquiring less work experience because they 'choose' to take time off to care for dependents).<sup>151</sup>

However, this idea is questionable, because educational achievements, career 'choices' and employment trajectories are themselves shaped by an environment that assigns the bulk of unpaid care and domestic work to women and stereotypes that cluster women into undervalued occupations. <sup>152</sup> An emphasis on 'pure' discrimination therefore ignores all forms of indirect discrimination that women experience over their life course.

The subjects that women study (e.g., humanities, health and social work) are undervalued compared to the ones that men choose (e.g., engineering, science and agriculture) even though societies need teachers and nurses just as much as they need scientists and engineers. As discussed in the previous section, differences in subject choices in turn lead to occupational segregation, which is a major cause of the gender pay gap: in 33 lowand middle-income countries, gender differences in occupation and sector of employment account for 10-50 per cent of the observed gender pay gap.<sup>153</sup> Research in the United States has found that where occupational segregation declined, so did gender pay gaps.<sup>154</sup> The two phenomena are hence intimately linked.

Parenthood and marriage also impose a pay penalty on women while they award a bonus to men. In the United Kingdom and the United States, for example, as much as 40 to 50 per cent of the gender gap in pay can be attributed to parenthood and marriage. In both countries, while the overall gender pay gap has been narrowing overall, the parenthood pay gap is increasing. In the United States, unmarried women earn 96 cents to an unmarried man's dollar, but married women with at least one child earn 76 cents to the married father's dollar. In sub-Saharan Africa and South Asia, the presence of children in the household is associated with gender pay gaps of 31 per cent and 35 per cent, respectively, compared to 4 per cent and 14 per cent for women living in households without children. Is In the overall gender pay gaps of 31 per cent and 14 per cent for women living in households without children.

#### Closing gender pay gaps

Addressing gender pay gaps requires a range of interventions that address both 'pure' and indirect discrimination. Family-friendly policies are shown to reduce the gender pay gap in EU countries, with a stronger impact on the 'glass ceiling', than on the 'sticky floor'. Where workers are organized, collective bargaining agreements help to reduce wage dispersion and inequality and can therefore narrow gender disparities in pay. 159

One avenue that has been widely pursued is equal pay legislation, which has in some cases been enforced through the courts (see Box 2.7). Given the extent of occupational segregation, laws should specify equal pay for work of equal value rather than only applying to situations where women and men are doing exactly the same job, which are rare. However, assessing what constitutes work of equal value is a complex task, especially when women's work is systematically undervalued.<sup>160</sup>

In many European countries where equal pay legislation has been in place for several decades, but where gender pay gaps have remained stubbornly persistent, policy makers have made additional provisions to spur action by employers in the public and private sectors. For example, in Germany, the Federal Ministry for Family Affairs, Senior Citizens, Women and Youth has developed a tool called Logib-D to help companies analyse pay and staffing structures to determine the existence and extent of gender pay gaps. Tailored packages of support are available to companies to help

### **BOX 2.7**

### Unions fight for equal pay for work of equal value

Unison is the United Kingdom's largest public sector union, representing 1.3 million workers, two thirds of them women. In 2013, it reached a groundbreaking equal pay agreement with Birmingham City Council, directly benefiting approximately 11,000 women council workers. <sup>161</sup> It claimed that the Council had systematically discriminated against women working as cooks, cleaners and care assistants, paying them less in bonuses and benefits than male colleagues doing equivalent jobs as road cleaners and refuse collectors. Initially the Council argued that the time limit for taking the case had expired. So, in 2012, the workers took the case to the UK Supreme Court, which ruled that the case should be heard in the civil courts rather than in an employment tribunal, giving them a time limit of six years rather than six months to bring their claim. <sup>162</sup> As a result of this ruling, which has far-reaching implications for workers seeking redress for gender-based pay inequality in other sectors, Birmingham City Council agreed to settle the claim, costing an estimated \$1.8 billion. <sup>163</sup>

Between 2010 and 2012, in a historic case on equal pay initiated by the Australian Services Union, the Government's employment ombudsman, Fair Work Australia (FWA), ruled in favour of 150,000 workers in the social and community services sector. FWA decided that gender had been an important factor in undervaluing the sector's largely feminized workforce, which provides services to vulnerable children, sick and older people, disabled people, refugees and survivors of violence. As a result of the case, it was agreed that workers would receive pay increases of between 23 and 45 per cent over eight years, for which the Federal Government committed around \$1.8 billion. Unions hope the case will help establish an equal pay standard in other industries.

them to reduce any gaps found. Logib-D is now available in the Czech Republic, Israel, Luxembourg and Switzerland. Recognizing that equal pay legislation, even where it is well implemented, is not enough on its own, the German Government has also introduced new family-friendly policies to support employed women.

#### Minimum wages

Minimum wages play an essential part in addressing low pay, reducing inequality and narrowing gender pay gaps. Women tend to be over-represented in low-paid work: in 22 out of 34 countries with data, women are more likely than men to be in low-paid jobs. 168 As a result, they stand to gain the most from minimum wages, which are crucial for redressing their socioeconomic disadvantage and realizing their right to an adequate standard of living.

In OECD countries, the presence of a minimum wage, set at a relatively high level, reduces the risk of women being in low-paid work, and narrows the gender pay gap. The gender pay gap is 6 per cent in countries with a statutory minimum wage set at 40 per cent of median wages or above, 10 percentage points lower than the average gender pay gap for OECD countries. <sup>169</sup> In Brazil, the doubling of the minimum wage in the 2000s has been associated with a narrowing of the gender pay gap (see Box 2.2). A study on India estimated that if the minimum wage was extended to all wage earners, the gender pay gap would decline from 16 to 10 per cent for salaried workers and from 26 to 8 per cent for casual workers.<sup>170</sup>

Of 151 countries with data, only around half have a comprehensive minimum wage system that is applied uniformly on a national or regional basis, while the rest have multiple minimum wages that are set by industry or occupation.<sup>171</sup> Fears that minimum wages might dampen employment creation have largely proven to be unfounded.<sup>172</sup> Instead, by increasing the incomes of the poorest workers, minimum wages can help to support aggregate demand, thereby stimulating investment and creating stronger economies.<sup>173</sup>

Whether the benefits of minimum wages are realized depends on the extent of compliance, which varies widely across countries. Uniform minimum wages are generally easier to enforce, but in all cases clear information for employers and workers, rigorous labour inspection and sanctions are needed.<sup>174</sup> The level of minimum wages should also be regularly reviewed to ensure that wages increase at least in line with inflation so that they retain their real value.

In some cases, minimum wage legislation covers informal employment, where the majority of women workers are concentrated. Brazil, Costa Rica, Mexico and Peru have minimum wage legislation for all workers, irrespective of the sector or the status of the enterprises that employ them.<sup>175</sup> Chile, Portugal and Trinidad and Tobago, are among the countries that have recently extended national minimum wages to domestic workers who are often informally employed.<sup>176</sup>

In South Africa, where 15 per cent of working women are paid domestic workers,<sup>177</sup> a 2002 law established a minimum wage for domestic workers and mandated an 8 per cent wage increase for that year. The combined effect of these measures, evaluated 16 months after their introduction, was a 20 per cent increase in the wages of domestic workers.<sup>178</sup> Even in countries where informal workers are not covered by minimum wage legislation, they are able to use it as a way to negotiate better pay (the so-called 'lighthouse effect'). In one study, average earnings of informal workers increased in 8 out of 11 countries analysed following the introduction of minimum wages—for example, by 15 per cent in Mali and by 7 per cent in Peru.<sup>179</sup>

In developing countries with high seasonal unemployment peaks, employment guarantee

programmes can help raise wage levels by guaranteeing a certain amount of work at a set rate of pay, so that poor women and men are not forced to take work under exploitative conditions (see Chapter 3).

### Valuing paid care work

Paid care work, including domestic work, childcare, early childhood education, teaching, nursing and social work, are highly feminized occupations. Despite widespread acceptance of the essential role of care work, the skills required for it are often devalued, contributing to women's over-representation among low-paid workers and the persistence of gender pay gaps.<sup>180</sup>

A recent study of 12 developed and developing countries finds that paid care work often entails a 'wage penalty', meaning that care workers are not adequately compensated for their skills and experience in comparison to other workers. <sup>181</sup> In common with other 'public goods', caregiving tends to be undervalued and underpaid by the market. <sup>182</sup> Those requiring care such as children, the elderly, sick people or those with disabilities are often least able to afford to pay for the true costs of quality care services. Women, as the majority of care providers, end up subsidizing these costs through their underpaid labour.

Legal action can be taken to tackle the issue of how to properly value paid care work (see Box 2.7). However, it should not be left to the courts to take action in this area. The same 12 country study found that the undervaluation of paid care work is not inevitable and depends on the policy context. In countries with low levels of income inequality, high levels of union density and generous public spending on care, paid care workers do not suffer a pay penalty. Hoblic policies are therefore needed to ensure that care providers are properly remunerated for their work.

Equally important is adequate regulation of care work and training for workers, to maintain and upgrade their skills on a regular basis. These measures also support the recruitment and

retention of staff and are essential for maintaining the quality of care services, with benefits for workers as well as those in their care.<sup>185</sup>

#### **Recommendations**

Rising levels of education for women have not consistently led to narrowing of gender pay gaps, which have also been resistant to equal pay legislation. Additional measures are needed. To address gender inequality in pay, governments, employers and trade unions need to:

 Implement well-designed national minimum wage policies, set at an adequate level, which apply to all workers and are rigorously implemented through labour inspection and sanctions

- Reverse the systematic undervaluation of paid care work through the provision of well paid, protected public sector care jobs, by working with employers to improve regulation and standards in the care industry and by investing in professional skills and training for care workers
- Protect the space for, and enable, collective bargaining over pay and conditions, which is proven to reduce wage dispersion and inequality
- Ensure that equal pay laws are implemented through initiatives to encourage public and private companies to be more transparent and accountable for their pay structures.

# PRIORITY ARENAS TO PROMOTE SUBSTANTIVE EQUALITY AT WORK

The vast majority of women workers in developing countries are employed, or self-employed, in informal work. Measures to make informal employment more economically viable and protected are therefore a priority for tackling women's socio-economic disadvantage and advancing substantive equality. This requires a multi-faceted approach that considers the specific problems of women in different parts of the informal economy, in addition to the broader measures outlined in the previous section.

Labour market interventions such as minimum wages can be extended and enforced for some women informal workers, such as those working in domestic service or small export-oriented

production units. These policies may not, however, reach self-employed workers such as street vendors, who will benefit more from the provision of safe and sanitary spaces for marketing their goods. A different set of measures, again, are needed to improve women's rural livelihoods, with a particular focus on enabling secure access to land, extension services and markets for their products.

Policy action should also prioritize creating decent work in the public sector as a means to advance substantive equality for women. Well-remunerated, secure public sector work has the potential to generate a double dividend by boosting women's employment and extending

access to services that reduce women's unpaid care and domestic work. The following sections look at each of these arenas for action in greater detail.

#### **WOMEN IN INFORMAL EMPLOYMENT**

Realizing women's rights at work—a key component of substantive equality—requires that women can access employment with decent pay, safe working conditions and social protection. However, in large parts of the world, employment does not meet these criteria. Informal work is the norm in developing countries, in both rural and urban areas.<sup>186</sup> In South Asia, sub–Saharan Africa and East and South–East Asia (excluding China), more than 75 per cent of all jobs are informal (see Figure 2.10). The poor pay and conditions that characterize informal employment mean that these workers are more likely to live in poverty than formal workers.<sup>187</sup>

Informal workers include those who are self-employed—such as street vendors and petty traders in goods (food, small consumer items) or services (hairdressing, tailoring)—as well as subsistence farmers, who grow enough food for their families and perhaps a little extra to sell or exchange. But informal work also includes waged workers in domestic or seasonal agricultural work, as well as subcontracted industrial outworkers who work from their homes or small workshops.

One of the most vulnerable forms of informal employment is contributing family work. Globally, women are 63 per cent of these workers, who are employed without direct pay in family businesses or farms (see Box 2.3).<sup>188</sup> This limits their autonomy and decision–making role within the household, as well as their empowerment more broadly.<sup>189</sup>

#### How widespread is informal employment?

Three quarters of the world's poor people live and work in rural areas.<sup>190</sup> Most derive their

livelihoods through agricultural work, which is almost always informal.<sup>191</sup> Figure 2.10 shows that in South Asia and sub–Saharan Africa, where agriculture remains a major employer, 71 per cent and 59 per cent of employed women, respectively, are in informal agricultural employment, usually as small–scale farmers, compared to 47 per cent and 56 per cent of men.

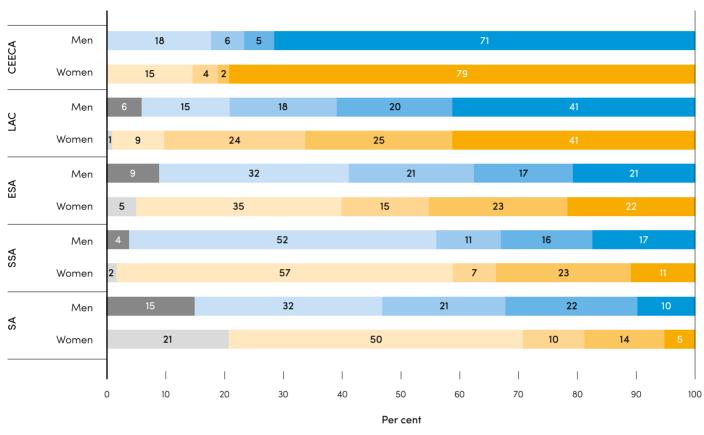
In East and South–East Asia (excluding China), one third of employed women and men are in informal agricultural self–employment. Informal wage employment in agriculture is particularly important for women in South Asia, where out–migration means that tasks previously performed by men—such as land preparation, crop cultivation, spraying pesticides, harvesting, post–harvesting and marketing of produce—are now performed by women, but for lower wages. In Information Informa

Gendered hierarchies within informal employment mean that men dominate in the more protected and remunerative jobs at the top (i.e., informal employers and informal wage workers), while women are over-represented among the least secure and lowest-paying occupations at the bottom (i.e., industrial outworkers/homeworkers and contributing family workers), as illustrated in Figure 2.11.194 In South Asia, for example, 64 per cent of women compared to 54 per cent of men are self-employed, while 36 per cent of men are in informal wage employment compared to 31 per cent of women. Even among informal selfemployed workers, women tend to be clustered in less remunerative activities. In waste-picking, for example, men usually collect the higher value scrap metal, while women collect less valuable plastics and cardboard. 195 This segmentation contributes to the wide gender pay gaps discussed above.196

Figure 2.10

Informal employment, as a share of total employment, by type and sex, 2004–2010

—> Up to 95 per cent of women's employment is informal in Developing Regions





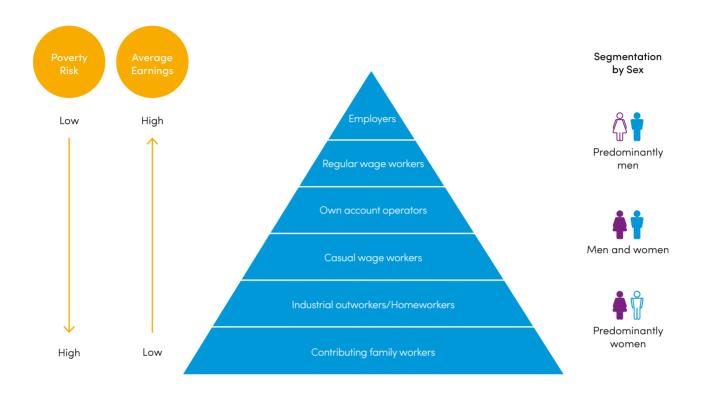
Source: UN Women calculations using data in Tables 2 and 4 in Vanek et al. 2014.

Note: Estimates for East and South-East Asia (ESA) exclude China. The Middle East and North Africa is excluded due to lack of data for these different categories. Given that agricultural employment almost always lacks social protection, these calculations assume that all agricultural employment in developing countries is informal.

Figure 2.11

Segmentation of informal employment by average earnings and sex

—> Within informal employment, women are concentrated in the least secure and lowest paid jobs



Source: WIEGO 2015a.

In Developed Regions, informal employment is often referred to as non-standard or atypical employment. These insecure forms of work, in which women are over-represented, tend to be own-account, temporary or on-call arrangements that can deprive workers of the protection offered by full-time regular employment.<sup>197</sup> In OECD countries, women constitute 44 per cent of those employed overall but two thirds of workers on involuntary temporary contracts.<sup>198</sup> There is evidence that since the economic crisis, levels of informal employment have been on the rise in some of these countries. In the United Kingdom, for example, most of the rise in total employment since 2008 is in low paid self-employment, with women accounting for 54 per cent of the

increase.<sup>199</sup> Women in this kind of employment earn on average just 35 per cent of median annual earnings in the United Kingdom, and 42 per cent less than men in the same kind of employment.<sup>200</sup>

#### Trends in informal employment

Establishing trends for informal employment is challenging: the concept itself has evolved and data are not systematically collected for all countries over time. <sup>201</sup> However, recent research on 'unprotected' employment—which shares many of the same characteristics as informal employment—points to a decline for both women and men between 2000 and 2010 (see Figure 2.12). In two countries (Ecuador and Ethiopia),

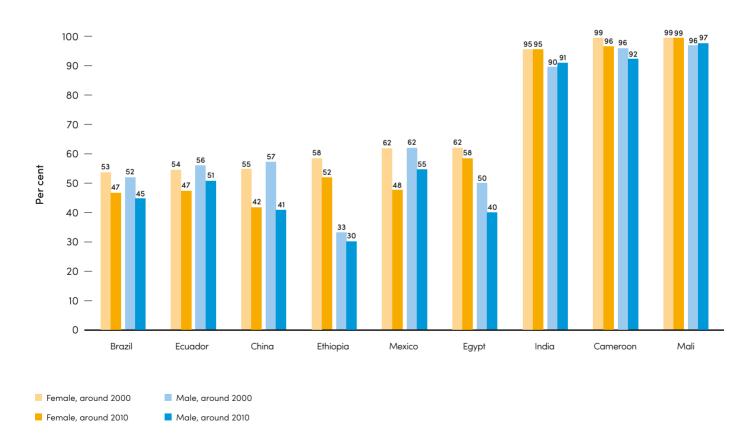
women's rates of 'unprotected' employment have declined faster than those of men. By contrast, in China, Egypt and Mexico, the proportion of men in unprotected employment has declined faster than that of women. In Brazil, similar declines were observed for women and men. In Cameroon, India and Mali, where over 90 per cent of workers are in 'unprotected' employment, this share has changed very little for either women or men.<sup>202</sup>

Declining rates of 'unprotected' employment are a sign of progress. However, they have not kept pace with increases in the labour force, with the result that the absolute number of people in 'unprotected' employment continues to rise.<sup>203</sup> In Egypt, for example, despite a reduction in 'unprotected' employment by 4 percentage points for women and 10 percentage points for men between 1998 and 2012, the actual number of women and men in this kind of work increased by 750,000 and 1 million, respectively.<sup>204</sup>

Figure 2.12

Proportion of women and men in 'unprotected' employment over the past decade (as a percentage of total non-agricultural employment), around 2000 and 2010

→ In spite of declines in some countries, 'unprotected' jobs make up a large proportion of employment



Source: Raveendran 2014; Comblon et al. 2014; Dong et al. 2014; Gammage et al. 2014 a, b; Gammage and Kraft 2014; Said, Petrovich and Khalil 2014; Kedir 2014.

Note: Values reflect variables available in individual surveys. They are not comparable across countries and may not in some cases be comparable to official country estimates that follow the ICLS definition of informality.<sup>205</sup> See endnote for definitions.

### Extending rights at work for paid domestic workers

Alongside macroeconomic policies to generate more and better jobs (explored in Chapter 4), concrete measures are needed to extend social protection to informal workers and to regulate informal work to enhance the enjoyment of basic labour rights for these workers.

Paid domestic work is a very important and expanding source of wage employment for women, but the majority of it is informal and poor quality. As of 2010, there were 53 million domestic workers worldwide, an increase of almost 20 million since 1995. The overwhelming majority, 83 per cent, are women. 206 According to the ILO, there are also nearly 12 million girls aged 5–17 in paid domestic work. 207 Domestic workers carry out their duties in the private homes of their employer, with whom they are in a subordinate and dependent relationship, and may experience psychological and physical abuse by the employer or family members. 208

About 30 per cent of domestic workers are currently excluded from national labour legislation, 43 per cent are not covered by minimum wage legislation and 36 per cent are not entitled to maternity protection. <sup>209</sup> Migrant domestic workers are especially marginalized, frequently lacking support and protection under the law in both sending and receiving countries. For example, labour law does not cover migrant domestic workers in the majority of countries in the Middle East and North Africa. These workers, mostly women, make up between one quarter and one third of an estimated 22 million migrant workers in these countries. <sup>210</sup>

Migrant domestic workers are particularly vulnerable to abuse because of their dependence on recruitment agencies and lack of reliable information on migration procedures. Once in the receiving country, they have limited freedom to change employers, because they often withhold travel and identity documents. In cases

of abuse, these workers lack access to effective redress mechanisms.<sup>211</sup>

## ILO Convention 189: A victory for domestic workers worldwide

Thanks largely to the efforts of domestic worker organizations, global and national policy makers have begun to focus on how to improve the quality of this employment. These efforts culminated in 2011, in the adoption of the ILO Domestic Workers Convention (No. 189). The convention requires States to extend basic labour rights to domestic workers, such as normal hours of work with regular periods of rest, overtime compensation, annual paid leave, minimum wages, a safe and healthy working environment and social security benefits. <sup>212</sup> To date, 17 countries have ratified the convention. <sup>213</sup>

In several countries, policy change was already underway. In the state of New York in the United States, the National Domestic Workers Alliance was successful in campaigning for one of the most progressive bills of rights for these workers in the world (see story: *On the books*).

Implementation of these improved labour standards for domestic workers remains a major challenge. Model contracts, effective labour inspection and improved access to justice are priority measures to support compliance. For example, in South Africa since 2003, employers are required to register domestic workers and make social security contributions for them. By 2008, over 633,000 domestic workers had been registered with the Unemployed Insurance Fund.<sup>214</sup> Compliance is enforced through regular inspections as well as sanctions. In the event of a dispute, domestic workers can access the Commission for Conciliation, Mediation and Arbitration.<sup>215</sup> In a similar vein, under its Migrant Workers Act of 1995, the Philippines established a fund to enable migrant workers to access legal services in cases of violations or disputes, including with employers.<sup>216</sup>

# Increasing the viability of women's urban self-employment

Self-employment makes up the majority of informal employment for women in urban and rural areas. But policy frameworks either overlook these workers or in some cases make it harder for them to make a decent living. Constraints on the productivity of the informally self-employed are rarely visible to urban planners and policy makers.

For example, homeworkers absorb many non-wage costs to provide the workplace, equipment, power and transport needed to make their products. Street vendors need reliable services such as electricity and transportation to marketplaces for timely sale of their goods. Without access to finance, it is difficult for self-employed workers to keep their businesses afloat. Even basic infrastructure is lacking and women's needs are often overlooked. For example, in 2013, the three municipal bodies of New Delhi, India,

admitted to the High Court that they had 3,712 public toilets for men and only 269 for women.<sup>217</sup> The lack of facilities affects the health of female street vendors, and many suffer from kidney ailments as a result.<sup>218</sup>

To improve working conditions for urban self-employed women and help make these precarious forms of employment more viable, action is required at municipal, regional and national levels to provide services and infrastructure, legally recognize informal workers, introduce occupational health and safety measures and provide access to finance. Urban planners need to consider the needs of informally self-employed workers and understand the home and the street as sites of production and trade (see Box 2.8).<sup>219</sup> These measures are not typically understood as labour market policies but have the potential to make a huge difference to informal women workers and their families.

# **BOX 2.8**

### Involving informal workers in local and municipal planning in India

Women are a high proportion of India's 10 million urban street vendors. In March 2014, the Indian Parliament signed into law the Street Vendors (Protection of Livelihood and Regulation of Street Vending) Act, after decades of struggle by members of the Self-Employed Women's Association (SEWA) and the National Association of Street Vendors of India (NASVI), including a four-day hunger strike.<sup>220</sup>

This law recognizes that street vendors have a positive role to play in generating employment. It seeks to balance vendors' right to work with the need to prevent urban overcrowding and unsanitary conditions, and to establish legal status for vendors to protect them from the harassment that they often face from police and the authorities.

The law mandates the involvement of street vendors in local government planning processes through their participation in Town Vending Committees alongside local government representatives, non-governmental organizations and community organizations. The Committees oversee surveys of vendors, issue certificates of vending and recommend regulations. The Act also includes a dispute resolution mechanism to resolve grievances and disputes brought by street vendors.<sup>221</sup>

For example, the legal and regulatory framework is important for waste pickers, who rely on access to waste, at dumpsites, collection points, or by going door-to-door. As waste management and recycling have become big business, however, waste pickers and their associations often cannot meet the stringent requirements of tendering processes for large municipal contracts.

Change has often come about in response to mobilizations by informal workers' movements, which have had some important successes in recent years in negotiating collectively for better terms of engagement with state and market actors. <sup>222</sup> After years of advocacy by Colombian waste pickers, the country's Constitutional Court ruled in 2011 that those in Bogota must be included in municipal sanitation planning. Bogota's waste pickers were subsequently recognized as public service providers and, as of March 2013, are paid by the city for the materials that they collect at fixed rates specified in formal contracts. <sup>223</sup>

# Improving health and safety for informal workers

Poor and dangerous working conditions are a daily fact of life for millions of workers worldwide. The impact of such conditions was tragically demonstrated in the 2013 Rana Plaza disaster, in which more than 3,600 workers were killed or injured when an eight-storey factory collapsed in Dhaka, Bangladesh (see story: *Out of the ashes*).

Self-employed informal workers also face serious hazards in the course of their daily work. A street vendor works on a busy street, exposed to noise, traffic fumes, the sun and the rain.<sup>224</sup> She may face eviction from the street or market, and this may be accompanied by violence from the authorities. The biggest risk for vendors in closed markets is fire that can destroy livelihoods. A self-employed homeworker operating out of her own home may work with poor ventilation, inadequate lighting and unsuitable working equipment.

None of these occupational sectors and places of work is covered by rules and regulations on occupational health and safety (OHS, sometimes called environmental health and safety).<sup>225</sup> Local

government also has a major role in the health and safety of workers in both private homes and public places through its responsibilities for and spending on basic infrastructure such as water, sanitation, fire services and lighting.

A Women in Informal Employment: Globalizing and Organizing (WIEGO) action-research project in five countries integrates informal workers and their workplaces in the discipline and practice of OHS.<sup>226</sup> Among other strategies, the project supports collaborations between ergonomic designers and organizations of women informal workers to produce improved equipment such as carts, gloves and sorting sticks for waste pickers. The initiative has shown the short-term effectiveness of workers' engagement in city dialogues on specific issues such as unblocking gutters and reducing fire risk. In the longer term, the challenge is to institutionalize permanent platforms for fair negotiations between city authorities and informal workers, in the interest of both better city management and more secure and safer working spaces.

Access to finance for self-employed women Access to financial services, including credit, loans and savings, is vital for low-income women but is rarely available to them. These services can help households to cope with economic shocks arising from unexpected expenses—for example, for health care, school fees or funeral costs. For selfemployed people, and especially women, access to credit can also be an essential pre-condition for their work. A survey of street vendors found that only 37 per cent of women were able to use their own capital to start up their businesses, compared to 68 per cent of men.<sup>227</sup> As well as start-up costs, vendors rely on being able to access working capital on a daily basis, since the small profits that they generate each day are often insufficient to cover the cost of buying more stock the following day.<sup>228</sup> As discussed in the next section, small-scale farmers also need access to financial services to be able to buy seeds and fertilizers, invest in equipment and so on.

Mainstream commercial banks are generally unwilling to engage with poor workers due to the

costs and risks involved in administering small loans. As a result, workers rely on exploitative moneylenders or suppliers who sell on credit at highly unfavourable rates. In response to the problem of financial exclusion, microfinance institutions have sprung up over the past few decades and have expanded rapidly in developing countries. Women tend to make up the majority of borrowers due to their perceived greater reliability in repaying the loans.<sup>229</sup> However, experience has shown that the lending practices of many microfinance institutions, particularly those that are 'for-profit' and poorly regulated, can in fact increase women's economic vulnerability and push households further into debt.<sup>230</sup>

Access to microfinance can support women's economic security when it is provided by civil society organizations as part of a holistic approach to extending opportunities and rights. A number of organizations of informal self-employed workers provide small loans and savings schemes as part of a wider package of support to their members. Examples include Didi Bahini Sewa Samaj in Nepal, which organizes home-based workers, providing training, access to markets and interestfree loans that do not require collateral.<sup>231</sup> However, even well-designed microfinance should not be a replacement for extending the reach of institutional finance. A set of inclusive financial institutions is needed such as credit cooperatives and local development and community banks. These need to be regulated and incentivized through subsidies to ensure that they are accessible to poor women and the micro-enterprises on which they depend.<sup>232</sup>

### **Recommendations**

Policies to redress women's socio-economic disadvantage must aim to increase the returns to informal work, improve working conditions and eliminate the violence and abuse these workers face. Domestic workers must be protected by the full range of labour laws. Including women informal workers in urban planning and decision-making can help boost their agency, voice and participation and ensure that city environments support rather than undermine their work. Priorities for public action include:

- Extend social protection measures such as health care and pension schemes to women in informal employment (see Chapter 3)
- Ratify ILO Convention 189 to recognize the rights of domestic workers to decent working conditions, adequate pay, freedom from violence and abuse, and access to social protection
- Broaden the scope of occupational health and safety regulations to include informal workers, recognizing the particular hazards that women face as homeworkers, street vendors and waste-pickers
- Invest in urban and rural infrastructure such as electricity, water and sanitation, and transport, as well as safe marketplaces with secure storage facilities
- Facilitate access to financial services for women informal workers, including credit and savings.

# INCREASING RETURNS TO WOMEN'S SMALL-SCALE FARMING

The viability of rural livelihoods in developing countries has been under pressure since the early 1980s.<sup>233</sup> Structural adjustment policies led to the scaling back of state support for agriculture in many countries, including in the provision of marketing, credit, inputs and extension services, as well as investment in infrastructure, irrigation and research. Development aid for agriculture also declined during this period. Private traders and credit providers have not filled the gap left by state withdrawal, with poor farmers and those in remote areas particularly affected.<sup>234</sup>

In recent years, rising and volatile global food prices, in part driven by financial speculation, as well as the large-scale dispossession of agricultural land have combined to produce adverse outcomes for poor and marginalized farmers, especially women (see Box 2.9).<sup>235</sup> Climate change has also impacted negatively on agricultural production and prices, compounding

the problems faced by poor people living in rural areas.<sup>236</sup> As a result of these factors, some governments, particularly in sub-Saharan Africa, are beginning to recognize the need to take a more active role in the governance of markets in rural areas and in the provision of support to the agricultural sector. In some cases, these efforts have specifically focused on supporting small-scale farmers, including women.<sup>237</sup>

Given the importance of women's agricultural employment in rural areas, policies to make smallscale farming more productive and viable are essential for redressing women's socio-economic disadvantage in agrarian settings. Investments in rural infrastructure, including water and sanitation, and social services, such as health care, are also needed (see Chapter 3). In addition, secure land rights, bolstered by changes to marital property regimes are needed. Greatly improved access to agricultural inputs, services and markets to increase the returns to women's farming activities, should also be priorities. Support to women's collective action and public procurement programmes can be instrumental to increasing women's access to markets.

# **BOX 2.9**

### Impacts of land dispossession on women in Indonesia

The expansion of oil palm plantations has been a major cause of land dispossession and deforestation in South-East Asia since the 1980s, but the recent boom in biofuels has accelerated the trend.<sup>238</sup> Millions of hectares of forest have been cleared in Indonesia, land that is typically held under customary tenure by rural populations who depend on it for their livelihoods but whose claims are not recognized by the state.<sup>239</sup>

In the Hibun Dayak community in West Kalimantan, the provincial government granted long-term land use concessions to private companies for oil palm plantations. Compensation schemes for dispossessed villagers involved incorporating them as contract farmers, or 'out-growers', on small plots surrounding the main plantation and on highly unfavourable terms.

Before the concessions were granted, customary norms specified no gender differentiation in inheritance rights for individually owned land: whichever child cared for the parents inherited the most land. The State's compensation system undermined the property rights that women had previously enjoyed. Only 'household heads' were registered as out-growers and, as a result, just 6 out of 98 of the contract farmers were women (who were either divorced or widowed).

The effects on gender relations have been profound. Before the plantations there was a relatively balanced division of labour between women and men in subsistence and cash-crop production. Afterwards, women became responsible for the most labour-intensive work, such as maintaining the trees, on land they had no control over. This led to escalating domestic conflict over the control of oil palm income and an increase in violence against women. Women's reproductive work was also placed under strain by the enclosure of common property resources: various kinds of local fruit and vegetables that were part of the local diet became scarce, and raw materials for craft production were lost when the forests were destroyed.

Grievances mounted in the villages as it took years for families to have their rights to compensation plots of land recognized. Villagers blockaded and harvested part of the plantation and filed a court case. While women were excluded from formal political arenas, such as the local union, they were informally active in asserting their rights. These efforts have resulted in a number of villages receiving compensation plots, but apparently little more.

# Increasing women's access to and control over land

Women face systematic disadvantage in land rights because of laws, customs and norms that either exclude them from tenure or ownership or make their rights contingent on the relationship with a male relative or spouse. This has particular implications in sub-Saharan Africa and South Asia, where large numbers of women rely on land for their livelihoods. Strengthening women's rights over land and other productive resources is critical not only to their productivity in the short term but also to expand their broader economic agency and provide protection against shocks.<sup>240</sup>

### Reforming marital property regimes

Appropriate legal frameworks and gender-sensitive policies are needed to strengthen women's land rights. First, recognizing claims to property acquired within marriage can increase women's ownership of assets because women, especially when married, are less likely than men to be able to acquire individual assets. Such claims recognize women's paid and unpaid contributions to the household by considering assets acquired during marriage as the joint property of the couple.

Recent research on individual-level asset ownership found that women fare much better in marital systems with joint or common property (such as in Ecuador) than under those with 'separation of property' (as in Ghana and the state of Karnataka, in India). Under marital regimes that stipulate a 'separation of property', in the event of dissolution of the marriage all property is treated as individually owned. In Ghana and Karnataka, women are 36 per cent and 20 per cent of landowners, respectively.

By contrast in Ecuador, where children of both sexes inherit land and a 'partial community' of property prevails (whereby all property, except for inheritances, acquired by either spouse during the marriage belongs to both of them jointly), women constitute the majority of landowners at 52 per cent.<sup>241</sup>

# Gender-sensitive land titling and reform programmes

Land reform and titling programmes can also help women gain access to land if they are systematically designed with gender equality considerations in mind. Two factors make a difference.

The first is joint titling. Individual titles can potentially increase women's autonomy and help to rebalance unequal gender power relations in the household and may be appropriate in some cases. However, the majority of poor women rely on their membership of the household for their livelihoods and survival. Efforts to ensure women's access to resources within the household, through joint titling, inheritance rights for daughters and copies of title deeds, should therefore be given priority.<sup>242</sup> The second area requiring policy attention is efforts to bolster women's agency, voice and participation, both through representation in decision-making bodies that administer land rights and via autonomous women's organizations that monitor the process and demand accountability.<sup>243</sup>

The land registration process in Rwanda initiated in the mid-2000s gave legally married women equal ownership rights over household parcels of land. A 2011 study found that women in a formal union were 17 percentage points more likely to be regarded as joint landowners after the reform than before.<sup>244</sup>

Women's organizations, such as the Rwandan Women's Network and *Haguruka*, collaborated with local authorities to monitor land registrations and sensitize officials and communities about the changes.<sup>245</sup> However, the same study found an 8 percentage point decrease in the likelihood of informally married women having documented land ownership, highlighting the importance of being sensitive to existing customary arrangements in reform processes.<sup>246</sup>

Top-down land titling programmes that either undermine women's existing land rights, ignore the constraints posed to women by existing customary tenure arrangements and land governance institutions, or fail to create widespread public awareness are unlikely to secure rights for women. In some cases, poorly designed land titling programmes have triggered waves of speculative land acquisition that have primarily benefited local elites at the expense of those with less secure claims on land, including women and migrants.<sup>247</sup>

In some sub–Saharan African countries, efforts to make use of 'traditional' or customary institutions to reform land tenure have been problematic for women, who sometimes lack rights or decision—making power within customary systems. Formal recognition of such institutions by governments or international development agencies can confer greater legitimacy on them than they previously enjoyed, which may further entrench women's disadvantage and lack of agency.<sup>248</sup>

### Securing rural women's livelihoods

Legal and policy efforts to strengthen women's land rights over agricultural land are important, but secure land tenure alone cannot end rural women's poverty. <sup>249</sup> In Ethiopia, for example, even where women hold a land certificate or are informally acknowledged to control land, social norms dictate that they cannot plough the land themselves. <sup>250</sup> Female-headed households are therefore forced to sharecrop their land, which means they earn much less than households that have access to male labour. Therefore, alongside land tenure reform, other policy measures are needed to improve the returns to women's agricultural employment and enterprises.

# Increasing women's access to agricultural services, markets and finance

Agricultural extension services provide vital support for women farmers to increase their productivity and incomes. The reach of these services is often inadequate overall, but women are especially likely to miss out. In Ghana, for example, on average only 12 per cent of male-headed households and less than 2 per cent of female-headed households reported receiving extension advice.<sup>251</sup> In some cases, a lack of female extension workers means that it is not socially acceptable for women to receive these services.<sup>252</sup> Exclusion from extension activities is a particular problem in the context of climate change, with less predictable rainfall and more crop failures making it especially important that small-scale farmers get the support they need to adapt.

Women also face numerous barriers in accessing markets, including lack of capacity to produce sufficient volume or quality of produce; lack of secure markets or established relationships with buyers; problems with transport; restrictions on mobility; and lack of time due to unpaid work burdens.<sup>253</sup> Where women do engage directly with markets, they are often confined to specific products, market segments or locations. In global value chains, contract-farming arrangements are rarely made directly with women farmers.<sup>254</sup>

Participation in cooperatives or other collective action groups can deliver clear economic benefits to rural women and give them greater control over income and even land.<sup>255</sup> In Mali, for example, women have created their own cooperatives in the shea butter sector over the past two decades, resulting in improved quality of the product and increased annual earnings for members.<sup>256</sup> Women's participation in the cooperatives has contributed to shifts in perceptions on gender roles, including greater recognition and opportunities for them to negotiate with community leaders to sustain their activities.<sup>257</sup>

Well-designed rural savings groups targeting women have a role to play in increasing their access to finance, alongside institutional finance provided by the state such as community and development banks.<sup>258</sup> These groups have strong potential to contribute to increases in women's earnings and productivity, particularly when linked to market opportunities.<sup>259</sup> Participation can strengthen women's social capital, reduce their vulnerability to shocks and improve their financial management and leadership skills.<sup>260</sup> It can also enable the accumulation of individual and joint assets that women control directly. Membership links women with few resources to the services provided by more formal cooperatives, where their representation—particularly in leadership positions—is typically low.<sup>261</sup>

In order for women to benefit from membership of collective action groups, national policies are required that stipulate women's and men's equal right to be members. Local bylaws and membership criteria may also need to be reviewed to enable women to join in their own right.

# Strategic use of subsidies and public procurement

Input subsidies on fertilizers and seeds were largely dismantled during the structural adjustment reforms of the 1980s. Critics argue that subsidies distort prices and mainly benefit well-off producers and agribusinesses. In the late 1990s, a reverse trend developed for 'smart', more targeted subsidies, which have the potential to deliver broader economic and social benefits.<sup>262</sup>

Countries such as Ghana, Kenya, Mali, Nigeria, Rwanda, Senegal and United Republic of Tanzania have recently introduced new input subsidy programmes. The Government of Malawi has been implementing a Farm Input Subsidy Programme (FISP) since 2005, targeting poor small-scale farmers who have land but cannot afford to buy inputs at market prices. While some studies have found that women are still disadvantaged when it comes to receipt of these subsidies, others have found that access to subsidized fertilizer improves the outcomes for female-controlled plots and increases the probability of female-headed households cultivating higher-yielding crop varieties.<sup>263</sup>

Public procurement from small-scale farmers is gaining ground as a policy approach. Ensuring that women agricultural producers can benefit from such procurement opportunities can help to redress the disadvantage they face in agricultural markets. The World Food Programme's Purchase for Progress (P4P) programme procures staple food commodities for food aid from small-scale farmers. It was piloted between 2008 and 2013 in 20 countries, with the aim that 500,000 small-scale farmers would take part and that half of them would be women.<sup>264</sup> Although the 50 per cent target has not been met, it is reported that since a gender strategy was put in place to overcome the constraints to women's participation, P4P has facilitated women's involvement in farmers' organizations, improved women's access to credit, increased incomes, strengthened skills and provided time-saving technology.<sup>265</sup>

Brazil has made extensive use of public procurement from small-scale farmers as part of the country's comprehensive food security policy (*Fome Zero*). Implemented since 2003, it has contributed to the sustained decline in hunger in rural areas, especially among female-headed households. Since 2009, it is a requirement that a minimum of 30 per cent of the financial resources transferred by the Government to states and municipalities to implement the National School Feeding Programme, which covers 49 million children, must be used to buy food sourced from family-based farms, including indigenous communities. Far and service in part of part

### **Recommendations**

After years of neglect, there is greater recognition among policy makers that the state needs to take a more pro-active role in the governance of markets in agrarian economies to support rural livelihoods. In order to redress women's socio-economic disadvantage, it is critical that public action recognizes the particular needs of women working in these contexts, who are almost all informal workers, many of them in small-scale agriculture.

#### Governments should:

- Ensure that women have secure access to land through introducing gender-sensitive land reform programmes such as joint titling initiatives
- Involve women's organizations in policy design and implementation to ensure that gender concerns are adequately addressed
- Reform other parts of the legal framework, including marital property regimes and inheritance laws, to help ensure that women and girls have equal access to assets and land
- Increase women's access to agricultural extension services, including through the recruitment of female agents who, in some contexts, can be more effective at reaching women farmers
- Facilitate women's access to markets by, for example, targeting them to be providers for public procurement programmes and school feeding programmes
- Support women's collective action in rural areas so that women can access productive resources such as finance, training, processing technologies and irrigation systems.

# BOOSTING WOMEN'S PUBLIC SECTOR EMPLOYMENT

Policies to generate employment generally target the private sector as the main engine for employment growth. But the public sector is also an important source of jobs, as well as providing services that benefit both the economy and society more broadly. Women working in the public sector are concentrated in health, education and care services, which both support and reduce women's unpaid care and domestic work.<sup>268</sup>

Public sector workers are essential to efforts to boost economic growth and to regulate markets. For

example, as noted in the previous section, agricultural extension workers help to increase the agricultural productivity of small-scale farmers.<sup>269</sup> In addition, tax officials can ensure efficient revenue collection, essential for funding infrastructure and public services, while labour inspectors monitor the implementation of labour market regulations such as minimum wages.

The public sector has historically been an important source of formal wage employment for women, providing decent pay, good employment conditions, job security and pension contributions linked to high levels of unionization and opportunities for collective bargaining.<sup>270</sup> As such, it can play an important role in setting and advancing standards for gender equality policies for the private sector.

### Women's share of public sector employment

Women are on average 57 per cent of government employees in OECD countries.<sup>271</sup> The latest ILO data for 49 developing and transition countries show wide variation in women's share of employment in public administration, ranging from 19 per cent in Guinea to 70 per cent in Slovenia. Overall, the share of women in public sector employment exceeded their share in total employment in 46 out of 64 countries.<sup>272</sup>

However, women employed in the public sector tend to be clustered in junior and lower-paying positions as well as in typically feminized sectors such as education and health.<sup>273</sup> In some developing countries, female health- and care-workers are paid below the minimum wage—for example, Pakistan's Lady Health Workers (see Chapter 3)—or are even employed on a voluntary basis, as in the case of Anganwadi childcare workers in India.<sup>274</sup>

Meanwhile, in all regions, women remain underrepresented in the most senior decision-making positions in the public sector. In the 15 OECD countries with data, women hold 29 per cent of top management positions.<sup>275</sup> Similarly, a recent study by the United Nations Development Programme (UNDP) showed that women are 30 per cent or more of those in decision-making positions in only 5 out of 35 developing countries and territories (Botswana, Colombia, Costa Rica, Croatia and South Africa).<sup>276</sup> A number of countries, including Colombia, Mongolia, the Philippines and South Sudan, have applied quotas or targets for women's employment in the public sector. In Colombia, for example, a quota set at 30 per cent has been exceeded, with women holding 40 per cent of decision–making positions in public administration in 2011.<sup>277</sup>

Women have faced particular barriers to entering public sector employment in post-conflict situations. Gender equality and social sectors, areas where women are more likely to be employed, are often deprioritized in the process of rebuilding state infrastructure and restoring basic government functions.<sup>278</sup> In response to this, the United Nations Secretary-General's 2010 report on *Women's Participation in Peacebuilding* emphasizes the importance of women's employment in public institutions in its 7-Point Action Plan.<sup>279</sup>

# The impacts of austerity and outsourcing on public sector employment

Austerity policies implemented in the aftermath of the economic crisis have led to a sharp

downward trend in public sector employment. Between 2008 and 2011, governments in 27 out of 45 countries with data put in place cuts or freezes to public sector wages, including the majority of EU countries. <sup>280</sup> Cutting jobs as part of these cost-saving measures has particularly negative implications for women's employment opportunities as they are more likely to be in temporary and part-time positions, which are more vulnerable to redundancy (see Chapter 4).

Another widespread trend in the public sector in both developing and developed countries is the increase in outsourcing of public services to private companies, which may not adhere to established public sector terms and conditions of employment. The blurring of the distinction between formal and informal employment as a result of outsourcing is leading to growing insecurity of public sector employment and increasing the complexity of employment relationships.<sup>281</sup> Outsourcing frequently occurs in industries where women are concentrated such as catering, cleaning or care work (see Box 2.10).

# **BOX 2.10**

### Outsourcing of public sector jobs at the University of Cape Town

The University of Cape Town (UCT), like many other universities, is mainly financed by government and student fees but struggles to raise sufficient funds to provide quality teaching, research and other services. It therefore looked at cost-cutting options in order to balance the books and outsourced a number of services. In 1999, despite resistance from workers, who are mainly low-paid black women, general cleaning operations at UCT were outsourced to a private company called Supercare, which is one of the largest contract cleaning companies in South Africa.

As employees of Supercare, the cleaners were no longer directly employed by UCT and instead found themselves in a triangular employment relationship. This arrangement, whereby a sub-contracted company provides workers and pays their wages while the work that they do is determined by the organization contracting the services, is increasingly commonplace.

The Supercare cleaners lost significant benefits as a result of the outsourcing, including access to relatively generous medical aid and retirement funds, which previously had been cross-subsidized by higher-paid workers at the University. The workers were also put on fixed-term rather than permanent contracts.

Despite being dispersed across several campuses and different buildings, the Supercare workers organized to demand their rights. Partly as a result of the pressure they applied, the University drew up a progressive code of conduct for contracted companies that led to significant increases in pay. However, the employers used the introduction of the code of conduct to increase the cleaners' ordinary working hours from 40 to 45 hours per week, which they were expected to work without any overtime being paid. After a two-year struggle, the cleaners' hours reverted back to 40 hours per week and compensation was finally agreed for various forms of underpayment over several years.

In spite of this victory, the Supercare workers' troubles are far from over. The process of outsourcing led to the cleaners' formal jobs effectively being informalized, and even with the University's code of conduct in place, the result has been a considerable loss of benefits and job security for these workers.<sup>282</sup>

Outsourcing is not inevitable and can be reversed. As a result of a similar campaign to that described in Box 2.10, mounted by cleaners, staff and students at the Queen Mary University of London, outsourced cleaners were brought back in-house. The cleaners, who had previously been paid the minimum wage with few entitlements, achieved significant pay rises and gained the right to sick pay, holidays, an annually negotiated pay increase and access to an employer-contribution pension scheme.<sup>283</sup> There have also been wider benefits: the University's decision has stimulated improvements in productivity and service delivery with very little increase in costs.<sup>284</sup>

# Expanding women's public sector employment

Scaling up public services to achieve women's rights will require the creation of new jobs. Globally, 10.3 million additional health workers (physicians, nurses and midwifery personnel) are required to ensure the effective delivery of universal health care, the majority in Asia (7.1 million) and Africa (2.8 million).<sup>285</sup> United Nations Educational, Scientific and Cultural Organization (UNESCO) estimates that 27 million more teachers will be needed worldwide to achieve universal primary education by 2030.<sup>286</sup> This presents a major opportunity to create decent employment for women in these sectors, as well as in elder- and childcare services.

Capitalizing on this opportunity would generate a double dividend, by providing support both for

human well-being as well as employment and wider economic benefits.<sup>287</sup> Locating care jobs within the public sector is likely to ensure better pay and conditions for care workers.<sup>288</sup> Having more women in public sector jobs can also facilitate efforts to increase women's and girls' access to public services. Cross-country studies show a positive correlation between gender parity in school enrolment and the proportion of female teachers, for example.<sup>289</sup>

There are a number of examples of governments creating employment through public investments in social services. In the Republic of Korea, the Government has significantly expanded social care provision since 2000 through universal long-term insurance schemes for the elderly and publicly subsidized childcare services. In Ecuador, the Government has increased investments in public services hand-in-hand with an expansion of public employment and the elimination of outsourcing practices, which has improved pay and conditions for workers.<sup>290</sup>

### Recommendations

Expanding public sector employment in paid care jobs, as well as in public administration more broadly, can make a significant contribution to substantive equality. Well-resourced public services support and reduce women's unpaid work and can provide good quality jobs for women, thereby redressing their socio-economic disadvantage.

Increasing the capacity of governments to implement labour market regulations and collect taxes also supports the realization of rights by ensuring that work is decent and that social services can be adequately financed. Policy priorities for governments include:

- Recognize the potential for decent employment creation in the public sector and ensure that women can access these jobs
- Protect existing public sector jobs from unnecessary austerity cuts and, where cuts

- have to be made, ensure that they do not disproportionately fall on women's jobs
- Avoid outsourcing public sector jobs to private companies and instead work with trade unions to increase the effectiveness of service delivery whilst also protecting workers' rights
- Ensure that women are fairly represented at senior and management levels of public sector employment. Quotas can play a part in making this happen.

# WOMEN'S ORGANIZING FOR SUBSTANTIVE EQUALITY AT WORK

This chapter has outlined an ambitious agenda to bring about transformation in labour markets so that women can access decent, paid employment that is compatible with unpaid care and domestic work and that provides safe and healthy working conditions, adequate pay and access to social protection. To achieve these changes, action needs to be taken on many fronts by a range of actors including policy makers, employers and civil society organizations, in particular trade unions.

Collective action make a difference to improving women's access to decent work. For example, as Chapter 1 shows, women's organizing has played an essential part in legal reform to prohibit discrimination in the workplace and to introduce childcare services;<sup>291</sup> countries with strong union coverage and collective bargaining tend to have lower gender pay gaps;<sup>292</sup> women's organizations have been instrumental in winning improvements

to working conditions and pay (see Box 2.11); collective action through cooperatives, as in rural areas in sub-Saharan Africa, has helped women to pool resources, realize economies of scale and access markets;<sup>293</sup> and savings and self-help groups have been shown to support women's livelihoods and strengthen their agency, voice and participation in households and communities more broadly.<sup>294</sup>

Women have been active in both mainstream trade unions and in other organizations of informal workers that have sprung up in recent decades, particularly in developing countries. In the mainstream, women have joined the longstanding fight for workers' rights on issues such as adequate pay and working hours, but they have also brought new concerns to the table such as gender pay gaps, sexual harassment in the workplace, safe and affordable transport and childcare services.

In recent years, globalization and economic liberalization have undermined the power of organized labour, and some governments have marginalized trade unions from economic policy making. Unions also face intensified hostility from some corporations and employers, who have recently called into question the legal basis of the right to strike, the most fundamental right of all workers. <sup>295</sup> In this hostile environment, women trade unionists have played an important role in renewing the movement to make it more representative, democratic and relevant in today's world. <sup>296</sup> They have argued that one way to reassert the power and influence of organized labour is to represent workers in all their diversity.

# WOMEN WORKERS AND THE TRADE UNION MOVEMENT

The international trade union movement has played a pivotal role in expanding the reach and scope of workers' rights worldwide. However, historically and in common with many social movements, trade unions have often failed to be inclusive of women, seeing women's rights issues as less of a priority. Women have thus faced a struggle for voice and recognition on two fronts: to be heard by employers and also by trade unions themselves.

Although global data on trade union membership by sex are not systematically collected, there is evidence of increases in women's membership. A 2012 review of 39 developing and developed countries found that women were at least 40 per cent of members in two thirds of countries reviewed and that women's membership increased between the early and late 2000s in the majority.<sup>297</sup>

There are a number of factors that may be influencing this shift. Changes in employment patterns have led to a decline in private sector unionism, which has tended to be male-dominated. In its place, unions of the public sector, where large numbers of women work, have become much more important. For example, Public Services International (PSI) brings together 669 unions in 154 countries, representing 20 million public sector workers of whom two thirds are women. PSI campaigns on many familiar labour issues such

as precarious work and the impact of privatization of public services, but it also takes up issues such as literacy and affordable access to water that are of particular relevance to women.

In spite of increasing representation as members and greater take-up of gender issues, with some notable exceptions women remain under-represented in union leadership.<sup>298</sup> An ILO study in 2002 found that women were a negligible 1 per cent of representatives on union decision-making bodies.<sup>299</sup> A 2014 survey of EU trade unions showed a more positive picture, but it still found that women comprised only 10 per cent of presidents and 25 per cent of vice-presidents and general secretaries.<sup>300</sup> The lack of women in senior positions in trade unions mirrors the problems in other sectors: the culture of trade unions remains male-dominated, with 'old boys' networks' exerting strong influence on who can get to the top. Women's responsibility for unpaid care and domestic work makes it difficult for them to devote time to the networking activities needed to build support for their leadership. Women are often expected to fulfil administrative roles and are less likely to be identified as leadership material or given training and opportunities to develop these skills.301

Quotas and reserved seats for decision-making positions can help to overcome barriers to women's leadership. However, where women do reach the top, whether they are able to change the culture of trade unions and effectively represent women's rights issues depends on the extent to which they have built support from the bottom up. As well as promoting their leadership, it is also necessary to create space for women's caucuses, divisions and committees within union structures to foster, support and hold to account those in decision-making positions. This approach to amplifying women's voices in civil society organizations has been used very successfully in the international peasants' movement *Via Campesina* (see Box 1.6).<sup>302</sup>

# WOMEN AND INFORMAL WORKER ORGANIZING

While women's membership has been increasing and trade unions have become better at incorporating gender concerns into campaigns and collective

bargaining, women in informal employment have, in parallel, opted to form their own organizations to represent their interests.<sup>303</sup>

Informal workers confront many challenges in their efforts to organize. For self-employed informal workers, the traditional employer-employee relationship, which is the basis for collective bargaining, does not exist. For women working on the lowest rungs of global value chains—for example, in garment factories—negotiating on conditions with local factory owners may have limited impact when the downward pressure on pay and conditions of work originates many miles away with parent companies in the North (see story: Out of the ashes). Furthermore, informal workers frequently do their jobs in dispersed workplaces, making it difficult to come together to build a collective identity and coordinate campaigns.304

Some informal work—such as sex work and waste picking—is stigmatized, which may make these workers reluctant even to identify what they do as work. Some informal workers face multiple forms of discrimination and exclusion—for example, migrants often contend with hostility from the authorities as well as from other workers, who perceive that they are undercutting their jobs.<sup>305</sup>

Addressing these challenges calls for diverse, context-specific strategies. Alongside gender differences, class, caste, race, ethnic and nationality divisions have to be skillfully negotiated and incorporated into strategies built around shared identities and goals. What organizations of informal workers have in common are the overarching priorities to seek redress for the socioeconomic disadvantage they face, by making work more viable and remunerative and to combat stigma and redefine social norms (see Box 2.11).

# **BOX 2.11**

### Women informal workers organizing for change

Organizations of women informal workers often start with initiatives to meet their immediate, practical needs and to empower members to see themselves as workers with rights, as a basis for building a collective identity. In the longer term, the aim is to support women to negotiate for change with employers, subcontracting firms and buyers, national and local governments or even the general public.

The largest and best known organization of informal workers is the Self-Employed Women's Association (SEWA), which was established in India in 1972. Today, SEWA counts almost 2 million members spanning diverse forms of informal work. The organization provides a range of services to members—including savings and credit, health and childcare, insurance, legal aid and capacity building—to enable women to become self-reliant.<sup>307</sup> SEWA also supports members in negotiations with employers to improve working conditions. For example, SEWA Delhi, in partnership with the UK-based Ethical Trading Initiative (ETI), negotiated with lead firms to buy directly from home-based workers rather than through intermediaries in the supply chain. This enabled sub-contracted workers to become self-employed, with their own producer group, and to negotiate better rates for their goods.<sup>308</sup>

In Brazil, the Domestic Workers' Federation (FENATRAD) has been at the forefront of efforts to improve working conditions for the country's 7 million domestic workers, resulting in successive legal reforms to advance their rights. Alongside these campaigns, FENATRAD has used radio, evening courses and networking in communities, families and churches to link with hard-to-reach and isolated domestic workers.

The *Veshya Anyay Mukti Parishad* (VAMP) sex workers' collective in India has promoted dialogue between sex workers and the public in order to transform perceptions and remove stigma surrounding their work. VAMP has forged a common identity among diverse women engaged in sex work and has sought to redefine their struggles in broad rights-based terms rather than just focusing on sexual health. Collective action among sex workers has been vital for their capacity to change their own and others' perceptions of their work, claim their rights and demand equal treatment as human beings, workers and citizens. As a result, these women are gaining recognition not only as sex workers, but as educators on HIV, breadwinners and upwardly mobile women.<sup>311</sup>

### **Recommendations**

To achieve the transformation of labour markets required for substantive equality, women must be centrally involved in influencing and shaping their workplaces. In order to strengthen women's agency, voice and participation, priorities for governments, donors, international organizations and trade unions include:

- Ensure a conducive legal framework for women's collective action around economic and social rights, including the right to collective bargaining and the right to strike
- Scale up funding for women's labour organizations, particularly those that represent marginalized or stigmatized informal workers, to improve working conditions and realize

- rights. Overseas development aid from governments or private donors can play a particularly important role in supporting organizations that need to remain independent from their own governments
- Create spaces for women's organizing, such as caucuses and committees within mainstream trade unions and other workers' organizations, to build women's capacity and mainstream gender equality issues
- Increase the representation of women—
  including those in informal and part-time
  employment—in trade unions, especially in
  decision-making positions, and ensure that
  women's rights issues are consistently taken up
  in collective bargaining agreements.

# **CONCLUSIONS**

Paid work can be a foundation for substantive equality for women, but only when it is compatible with women's and men's shared responsibility for unpaid care and domestic work; when it gives women enough time for leisure and learning; and when it provides earnings that are sufficient to maintain an adequate standard of living. This kind of work is the fundamental basis for

women's economic empowerment, with the potential to provide resources, respect and agency.

However, governments in all regions have struggled to generate enough decent employment in recent years, a period when the capacity of organized labour to negotiate better wages and employment conditions has also diminished. In this difficult global context, women continue to face gender-specific barriers to accessing labour markets. Efforts to create a 'level playing field' by removing legal impediments to women's employment and ensuring equal access to education have not been enough, on their own, to close gender gaps in participation and pay.

The conventional view that regulation 'distorts' labour markets and dampens job creation has been widely refuted. This opens up space for a much more proactive set of policies to increase the quantity and improve the quality of employment available. As Chapter 4 highlights, getting the macroeconomic policy environment right is critically important for this endeavour. The policy framework must be designed in a way that supports substantive equality for women. Strengthening women's agency, voice and participation as a central part of defining an agenda for change, through trade unions and other workers' organizations that represent women's diverse experiences at work, is one way to meet that challenge.

Measures to redress women's socio-economic disadvantage should be a priority. Where they are set at the right level and properly implemented, minimum wages have a particularly important impact in raising the incomes of the poorest women workers and are also shown to narrow gender pay gaps. Extending the coverage of minimum wages as well as social protection, including pensions and health care, to all workers is also vital for providing a basic level of income security. For millions of informally self-employed women, measures to move them from survival-oriented activities to owning viable and profitable businesses are needed, from extending legal recognition to investing in urban infrastructure; from guaranteeing access to land and markets to making financial services accessible for all.

But these measures will only be effective if stereotypes, stigma and violence against women are also addressed. Much of women's disadvantage in labour markets stems from persistent stereotypes about the kind of work that is suitable for them. Gender stereotypes, which define caregiving as quintessentially female, have been much harder to dislodge than those that prescribe breadwinning as a male domain. In the absence of adequate care services, the result has often been greater uptake of paid work among women, but little change in their unpaid work responsibilities, with negative impacts on the quality of work they can accept and their quality of life more broadly.

Gender stereotypes also feed occupational segregation, channelling women into a limited set of jobs that mirror their unpaid caring roles and are undervalued as a result. Hierarchies in the workplace are often maintained by violent means, including sexual harassment, which reinforces male power and deters women from moving into 'non-traditional' jobs or up the occupational ladder.

Addressing these issues requires a fundamental rethink of how paid employment and unpaid care and domestic work are organized, starting with a more even distribution of unpaid care and domestic work between women and men and between households and society. Radically altering the way that women's work is valued in society would also mean recognizing the enormous contribution that paid care jobs in teaching, nursing and domestic work make to the everyday functioning of economies and societies and properly compensating women for this work.

Employment and social policies are intrinsically linked, and both are critical for the realization of economic and social rights and substantive equality for women. Even if the agenda for change outlined in this chapter was fully implemented, social protection and public services are needed to guarantee the full range of rights, whether women participate in paid work or not. Social transfers, such as pensions and child benefits, are imperative for supporting families with children and providing income security over the life course. And social services, such as health-, elder- and childcare, and water and sanitation are not only crucial for women, but also contribute to the daily and intergenerational reproduction of a healthy workforce. It is to this set of policy issues that the Report now turns in Chapter 3.

/3

# MAKING SOCIAL POLICY WORK FOR WOMEN





# SHAPING A REVOLUTION

Transforming social protection for women in Egypt

Women's empowerment is at the heart of the Egyptian Conditional Cash Transfer (CCT) programme. Born in a turbulent political climate, the programme has survived the upheaval of the Arab Spring revolution and subsequent political turmoil, and delivered results for some of Egypt's most marginalized women.

In the programme, low-income families get financial support from the Egyptian government as long as they meet certain conditions on school attendance, regular visits to health clinics and nutrition.

Launched in 2008, it was the first of its kind in the Arab world, but it was not a new idea: across Latin America, CCT programmes have long been hailed for reducing poverty. These CCTs are aimed at women but not designed with women's rights in mind, and feminists have argued the duty of fulfilling the necessary conditions to qualify for payment can become a burden for women, increasing their workloads and reinforcing the stereotypical notion that unpaid care work is their responsibility.

A family in Cairo's Ain El-Sira neighbourhood

Photo: Pathways of Women's Empowerment/Heba Gowayed

The team behind the Egyptian programme, led by Dr. Hania Sholkamy, a feminist researcher from the Social Research Centre at the American University in Cairo, took the existing CCT policy framework and rebuilt it with women's rights as its core.

The Egyptian team decided that women should be compensated for any time spent fulfilling the conditions, recognizing and rewarding their unpaid care work, and that payment should be made through bank transfers so women could keep control of their own finances. They launched a pilot scheme in 2009 with 400 families in Cairo's Ain El-Sira slum.

"We were aware of the criticisms of conditionalities, but we soon realized that, designed well, they could actually strengthen women's decision-making power in the household," says Hania. The Ain El-Sira women told the team they wanted their children to be educated, well-fed and healthy, and if the state was endorsing their wishes, this gave them license to spend money in the ways they thought most important.

"We talked to the women in the area, we talked to social workers, and developed our programme in consultation with women and with field workers who also happened to be women themselves," says Hania.

Perhaps the most significant change came when the women were issued with their bankcards. When they went to collect them, the bank manager closed the branch and called the police because he had never seen poor women in his bank. After some diplomacy, Hania got the cards to the women, and then trained them how to select a pin and use a cash machine.

The team decided that women should be compensated for any time spent fulfilling the conditions, recognizing and rewarding their unpaid care work



Walking in Cairo's Ain-El-Sira neighbourhood

Photo: Pathways of Women's Empowerment/Heba Gowayed

"These women were so focused on protecting their money, on how never to lose this card, never to give this card to anyone, never to forget the pin," says Hania. The thin piece of plastic gave the women a new sense of dignity. They possessed something powerful that belonged to no one else in the family.

The role of the social workers was also key. Mostly low-income women themselves, these workers provide support and information. They also organize monthly meetings, bringing together programme participants, to cover topics including housing, voting and health.

After a year, children's school results were improving. The women were working fewer hours but in better jobs: the reliability of the payments meant they knew their minimum needs would be met, so they didn't have to take on badly paid, exploitative work for survival. More than a quarter of women who had reported domestic violence said it had stopped now that financial pressure on the family had eased and they no longer had to ask their husbands for money. The pilot was a success.

Just as the team prepared to roll out the programme to 25,000 families in 65 villages in Upper Egypt, the Arab Spring came. The project was put on hold. In 2012, the Government said they planned to scrap the entire programme, outraging the women of Ain El-Sira. "I got a phone call from the head of security at the Ministry of Social Affairs telling me that these women were protesting and were barricading the building," Hania smiles. "They'd got on public transport and taken themselves to the Ministry to demand the programme not be scrapped." In the end their protests proved fruitless. The programme was deemed against the interest of Egypt. There was no longer political will for it.

Yet the idea for the programme remained in people's minds. When the regime changed once more in June 2013, a new minister was appointed, Ghada Wali, who in her former role at UNDP had helped Sholkamy raise funds to cover research costs. She invited Sholkamy back to relaunch the programme and it's now finally going national, with a budget allocation to cover half a million families in six months.

For Hania, it's been a steep learning curve. "Initially I was hoping no one would realize that this money is going to women, that it would just be under the radar, but the revolution meant we were put under tremendous scrutiny," she says. "Now at every juncture you're never sure if this will continue or not." But if the team can continue their work, she says, its momentum will become unstoppable.



Hania Sholkamy, lead researcher of Egypt's CCT programme Photo: UN Women/Ryan Brown

"These things have to build like sedimentation. You need to have layer upon layer of people who have a vested interest in empowering women."

"These things have to build like sedimentation. You need to have layer upon layer of people who have a vested interest in empowering women, particularly poor women, all working in union, building up one thing after the other. That's when you have an achievement on which there can be no U-turn."

# IN BRIEF

- Demographic, family and household structures are experiencing major shifts in both developed and developing countries with implications for income security and care provision. Social policies need to adapt to the reality of population ageing, single parenthood and migration.
- Currently, 73 per cent of the world's population have only partial or no social protection. Women are over-represented in this group.
- The best way to realize economic and social rights for all, without discrimination, is through a comprehensive approach to social policy that combines universal access to social services with adequate social transfer systems in a 'social protection floor' (SPF).
- Policy makers designing national SPFs should conduct a thorough assessment of care needs to make sure that SPFs contribute to the recognition, reduction and redistribution of unpaid care and domestic work.

- Social transfers can reduce poverty and inequality and increase women's access to personal income. To achieve this, benefit levels should be high enough and regularly adjusted to guarantee the right to an adequate standard of living.
- Accessible and affordable social services are also essential for substantive equality for women. Their effect on poverty and inequality can be even greater than that of social transfer systems.
- Social services are particularly important to alleviate demands on women and girls to provide unpaid care and domestic work. Public investments in health, water, sanitation and care services, in particular, need to be increased.
- Together, social transfers and services can be a powerful tool to redress women's socio-economic disadvantage resulting from unpaid care responsibilities and unequal employment opportunities. In order to do so, however, they need to be transformed to better respond to women's rights.

# INTRODUCTION

Social policy is fundamental to the quest for social justice, women's rights and gender equality.

Defined broadly as a set of public interventions that affect the welfare and well-being of citizens, social policy is typically understood to cover issues such as income security, health, housing and

education. It is therefore crucial to the reduction of poverty and inequality, the strengthening of human capabilities and the realization of human rights, the enjoyment of which has long been enshrined in international human rights treaties (see Box 3.1).

# **BOX 3.1**

### Economic and social rights: Interlinked and indivisible

The International Covenant on Economic, Social and Cultural Rights (ICESCR) clearly stipulates a series of economic and social rights, including:

- The right to social security (article 9)
- The right to an adequate standard of living, including adequate food, clothing and housing (article 11)
- The right to the highest attainable standard of physical and mental health (article 12)
- The right to education (article 13)

In 2010, the United Nations General Assembly also recognized that safe and clean drinking water and sanitation was a human right 'essential for the full enjoyment of life and all human rights', reinforcing an earlier clarification by the Committee on Economic, Social and Cultural Rights (CESCR) that the right to water was part of the right to an adequate standard of living and the right to health.

Although the above rights are separately codified, in practice their realization is highly interdependent. For example, realizing the right to health requires not only accessible and affordable health services but also the availability of food, water and sanitation, clothing and housing; access to quality education; and protection from risk and contingencies such as maternity, illness or work-related accidents through adequate social security.

States are obliged to ensure that women and men can equally enjoy these rights without discrimination (article 3). The CESCR has also clarified that the realization of these rights depends on the accessibility, affordability, acceptability and quality of related social services as well as on the adequacy of transfer payments such as pensions, family allowances or unemployment benefits.

As Chapter 2 has shown, paid employment does not always provide a route out of poverty. Nor does it automatically lead to women's empowerment or protect them from economic dependence. To guarantee women's right to an adequate standard of living, employment policies aimed at the generation and regulation of decent work have to be accompanied by social protection and social services that provide income security and enable people to live their lives in dignity.

### Towards a universal social protection floor

Recently, the United Nations Social Protection Floor (SPF) Initiative has given substance to the rights outlined here, as well as a concrete strategy for their progressive realization. The SPF proposes a nationally defined set of minimum guarantees, including basic income security for children, working-age adults, older people and people with disabilities, as well as basic social services for all.<sup>4</sup> This initiative holds significant promise for women, who are over-represented among those excluded from existing social protection schemes.

Gender inequality in access to social services and social protection is particularly marked where public provision is weak, since women's lower access to income and assets means that they are less able than men to join private insurance schemes and more likely to be deterred by user fees for social services.<sup>5</sup> There are fears that the lingering economic crisis and ensuing fiscal austerity measures will have similar effects to those of structural adjustment programmes in the 1980s and 1990s, which had devastating social consequences, particularly for women and children.<sup>6</sup>

In the absence of adequate public support, women and men, especially in low-income households, are forced to rely on informal social networks.<sup>7</sup> Dependence on kinship, family and community can be deeply problematic for women. On the one hand, informal networks rely heavily on women's unpaid care and domestic work. On the other hand, women's own needs for support are rarely adequately acknowledged and addressed due to prevailing social norms and gender power relations. In addition, family and household

structures are rapidly changing in ways that affect the potential for informal support within and between households (see Box 3.2).

Greater state involvement does not, in and of itself, ensure equitable outcomes from social policy. Examples abound of gender gaps in access to state-run social protection schemes and gender-biased delivery of social services. Social protection and social services are sometimes delivered in ways that stereotype or stigmatize women—especially those who are poor, disabled, indigenous or from an ethnic minority—or burden them with additional unpaid labour. Yet, the state 'remains the only actor able to extract the vast resources from society that make possible significant distributive and redistributive policies and (...) the most readily available route for poor social groups to influence the conditions of their own lives'.8

National SPFs can be a powerful tool for redressing women's socio-economic disadvantage. But in order to advance substantive equality, their design needs to account for the gender, as well as other, sources of discrimination, that prevent women from enjoying their socioeconomic rights on the same basis as men. For example, women's disproportionate responsibility for unpaid care and domestic work impedes their enjoyment of rights to work, rest and leisure, social security, education and health.9 This needs to be acknowledged in the design and implementation of SPFs by addressing stereotyping, stigma and violence through measures that reduce genderspecific risks and responsibilities. Equally, women's rights to income security and to access basic social services cannot hinge on a presumed relationship to a male breadwinner, which risks either exposing them to abuse, humiliation or violence or excluding them from these rights. In order to prevent unwanted economic dependence, social policies must treat women as individual rightbearers. Greater efforts are also needed to make the delivery of social services—such as education, health, housing and water and sanitation responsive to the specific needs of women and girls. As this chapter shows, strengthening women's agency, voice and participation in

social policy design and delivery can improve state responsiveness to women's needs and accountability for gender equality.

Investing in social protection and social services seems daunting in the prevailing economic climate. but it is by no means impossible. In fact, some countries, such as Argentina and China, have scaled up their investments in social protection in response to the recent economic crises.<sup>10</sup> Even for the poorest countries, providing a basic benefit package along the lines of the United Nations SPF is within reach. 11 It has been estimated, for example. that the introduction of universal social pensions would cost around 1 per cent of gross domestic product (GDP) per year in most countries of sub-Saharan Africa. In Viet Nam, a package for children under 16 years consisting of a family allowance per child equivalent to 50 per cent of the minimum wage plus additional educational services and one meal per day would cost 0.8 per cent of GDP.

In many low-income countries, the introduction of these benefits will have to proceed gradually and alongside increased efforts to expand fiscal space (see Chapter 4). Governments and donors need to weigh the immediate costs of such social investments against their long-term benefits: adequate social protection can prevent the depletion of skills during times of widespread unemployment and ensure continued investment in child nutrition, health and schooling.<sup>12</sup>

### Chapter overview

In line with the building blocks of the SPF, the chapter is divided in two parts. Figure 3.1 provides a visual overview:

The first part of this chapter focuses on social transfers. These are the typical measures through which governments provide income security to their citizens throughout their life course. The second part looks in depth at the provision of social services and essential public goods. It focuses on health care, water and sanitation and care services, where significant challenges remain to the realization of the rights of women and girls.<sup>13</sup> These areas are of paramount importance for

the achievement of substantive equality, but they have received limited attention from feminists compared to issues such as reproductive rights or violence against women. In both parts, the chapter scrutinizes existing policies and programmes from a gender perspective and highlights ways to improve their performance for the advancement of substantive equality for women. Specific attention is paid to the constraints faced by indigenous women, rural women, women with disabilities and ethnic minority and migrant women, who face multiple challenges to realizing their rights.

This chapter supports the argument—also made by other United Nations agencies—that the best way to realize economic and social rights for all without discrimination is through a comprehensive approach to social policy that combines universal access to social services with social protection through contributory and non-contributory transfer systems. While the narrow targeting of social protection to the poorest households may seem to be more affordable in the short term, building universal systems that benefit everyone can actually expand financing options by increasing the willingness of middle and higher income groups to pay taxes for well-functioning education, health or pension systems that they would also use. 15

In order to achieve substantive equality for women, the challenge is not only to redress their disadvantage in access to transfers and services already in place. Existing provision must also be transformed to take better account of gender differences in status and needs and to effectively address stereotypes, stigma and violence. This chapter highlights promising innovations across a range of policy areas that can contribute to such transformations. It underlines the vital role played by women's movements and organizations in raising new or neglected issues-including violence against women and unpaid care and domestic work—to be addressed through public policies. It also highlights the importance of women's organizations working with others, including governments, bureaucracies and parliaments, to translate their claims into concrete policy changes.

# CHAPTER STRUCTURE AND TERMINOLOGY

Well-designed social protection and social services can bolster the realization of women's rights

# **SOCIAL POLICY**

Well-designed social protection and social services can narrow gender gaps in poverty rates; enhance women's income security and access to personal income; provide a lifeline for poor women, especially single mothers; and contribute to the reduction and redistribution of unpaid care and domestic work

SOCIAL
TRANSFERS

— Child benefits

— Unemployment benefits
/ public works\*

SOCIAL SERVICES

Health services

Care Services

Water and sanitation

MODES OF ACCESS

# Non-contributory

Old-age pensions

Eligibility for transfers or access to services requires no prior contribution from beneficiaries

# Contributory

Eligibility for transfers or access to services is contingent on prior contributions to social insurance, usually covering workers in formal wage employment

### Universal

Eligibility for transfers or access to services is based on the single condition of residence

### Means-tested

Eligibility for transfers or access to services is contingent upon proof of need, usually targeting households whose income falls below a certain threshold

### Unconditional

No further requirements

### Conditional

Eligibility for transfers is contingent on the fulfilment of further conditions, such as work requirements, medical visits or school attendance

<sup>\*</sup> Public works or Employment Guarantee Schemes are not strictly speaking social transfers, since the cash benefit is usually conceived of as a wage in exchange for work participation. However, because they aim to fulfil a similar role as traditional unemployment benefits—namely enhancing income security among the unemployed—they are treated under the category of social transfers in this chapter.

# TOWARDS GENDER EQUALITY IN SOCIAL TRANSFER SYSTEMS

# SOCIAL TRANSFERS AND WOMEN'S INCOME SECURITY

Social transfers—such as child and family allowances, unemployment benefits, paid maternity and parental leave, old-age pensions and disability benefits—play a major part in reducing poverty and inequality.<sup>16</sup> From a human rights perspective, thoughtfully designed social transfer systems not only bolster the right to an adequate standard of living but also contribute to the realization of other rights, including those to education, food, health and work.<sup>17</sup> They encourage investments in skills and human capabilities, facilitate the acquisition of productive assets, stabilize demand in times of economic downturn, stimulate productive activity and assist people in looking for employment.<sup>18</sup>

Social transfers can be powerful tools for redressing women's socio-economic disadvantage. Women are particularly vulnerable to economic insecurity and financial dependence due to their unequal employment opportunities. Changes in family and household structure also have major implications for women's income security (see Box 3.2). In many parts of the world, large numbers of women raise children on their own, and the migration of both women and men raises additional challenges for the care of children or elderly parents. Informal safety nets are increasingly fragile: many households simply cannot afford to extend support to others for long periods, while community-based support is frequently minimal and precarious.19 Social transfers can mitigate these risks and lessen the effect of market-induced inequalities.

# **BOX 3.2**

Changing demographic, family and household structures: New challenges for social protection

Both developing and developed countries have experienced major shifts in patterns of family formation and living arrangements, including population ageing, the postponement of marriage, declining fertility, increasing rates of cohabitation outside marriage, a rise in same-sex unions, rising rates of divorce and a growth in single-person, female- or child-headed and multi-generational and transnational households. These shifts have led to a huge diversity in family and household structures, challenging stereotypical assumptions about the 'family' that have long underpinned social policy in different countries and regions.<sup>20</sup>

Today, about 15 per cent of children in Organisation for Economic Co-operation and Development (OECD) countries live in single-parent households—and this number is expected to grow.<sup>21</sup> Women, who head 85 per cent of these households in the OECD,<sup>22</sup> often cannot—or choose not to—rely on income transfers from a male breadwinner. Across a range of developed countries, single-mother

households are three times as likely to be poor as households where mothers live with a partner or spouse, reflecting the difficulty of combining family responsibilities with earning an adequate income.<sup>23</sup> Social policies—including income support, parental leave and childcare services—can make a big difference here.

In Latin America, the prevalence of both two-parent nuclear families and extended families declined between 1990 and 2004 and the share of single-parent households increased.<sup>24</sup> In Central America and sub-Saharan Africa, a particularly high share of children lives with only one or neither of their parents. In South Africa, for example, where childbearing often takes place outside of marriage, only 35 per cent of children were living with both parents in 2012, while 39 per cent were living with their mothers but not their fathers, 23 per cent with neither parent and 3 per cent with their fathers only.<sup>25</sup>

Demographic ageing represents a major challenge for social policy in both developing and developed countries.<sup>26</sup> Between 2013 and 2050, the global population aged 60 years or over is projected to more than double.<sup>27</sup> By 2050, nearly 8 in 10 of the world's older people will live in the less developed regions.<sup>28</sup> Migration within and across national borders also raises challenges including the organization of care, given the increasing numbers of women on the move. In China, for example, rural-urban migration of working age adults has resulted in a large left-behind population: a full 28 per cent of rural children live with only one parent, grandparents or other relatives.<sup>29</sup>

# Social transfers reduce poverty and inequality

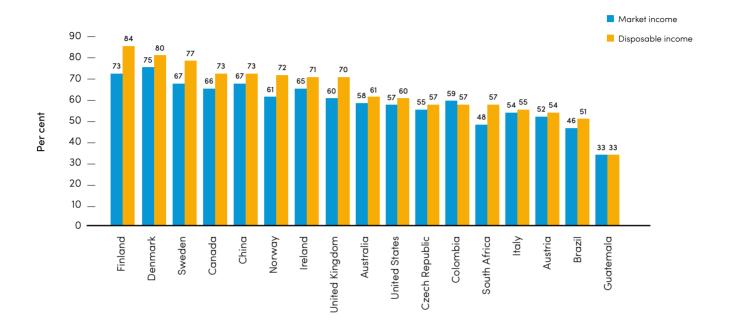
Public social transfers have a major poverty-reducing effect. A recent review of pre- and post-transfer poverty rates in 27 high-income and 10 middle-income countries shows that in developed countries, social transfers reduce by around 60 per cent the proportion of women and men living in poor households and in Latin America, they decrease female and male poverty by 30 per cent.<sup>30</sup> In South Africa transfers bring poverty rates down by 37 per cent. The poverty-reducing impact of social transfers is lower in China, India and the Republic of Korea, but still significant at 18 per cent, 11 per cent and 32 per cent, respectively.<sup>31</sup>

Social transfers also narrow the gender gap in poverty rates and increase women's access to personal income. In 28 countries where women are more likely than men to live in poor households before transfers, the gender gap in poverty narrows substantially after transfers. In Guatemala, for example, women's poverty rates are 4.2 percentage points higher than men's before transfers but almost 1 percentage point lower after transfers.

Across the 17 countries for which individual-level data on women's access to income from paid employment and social transfers are available, women's income from paid employment, before transfers lags behind men's—with the female/male ratio ranging from 33 per cent in Guatemala to 75 per cent in Denmark, as shown in Figure 3.2.<sup>32</sup> With the exception of Colombia and Guatemala, this ratio improves after social transfers are taken into account. But women's personal income continues to be substantially lower than men's everywhere, indicating that existing social transfers are insufficient to fully redress the disadvantage arising from gender inequality in labour markets.

Figure 3.2

Women's personal income as a percentage of men's before transfers (market income) and after transfers (disposable income), 2000–2010



Source: Gornick and Jäntti 2014, based on data from the Luxembourg Income Study (LIS) Database.

Note: Market income includes, for example, income from earnings (both employee and self-employed earnings) and occupational pensions (public and private). Disposable income adds, for example, state old-age and survivors benefits, unemployment benefits, short-term sickness and injury benefits, child-related benefits and family leave benefits. Both market and disposable income are net of taxes. Data refer to the most recent available during the period specified.

From a gender equality perspective, the growing emphasis on social protection in low- and middle-income countries is encouraging. Greater access to non-contributory pensions can enhance women's income security in old age, while increasing cash transfers to families with children can promote investment in girls' education as well as women's economic activity (both discussed further in this Chapter). Nevertheless, social transfer systems face serious challenges in many countries, including insufficient coverage, low benefit levels and institutional fragmentation. Meanwhile, many high-income countries are reducing social protection in response to austerity measures (see Chapter 4).<sup>33</sup>

The following sections focus on the three main types of social transfers that support income security at different stages of the life course: child and family allowances, including conditional cash transfer schemes; unemployment protection, including employment guarantee schemes; and old-age pensions, including both contributory and non-contributory schemes. For each type of transfer, different modes of benefit provision—universal and means-tested, conditional and non-conditional—are analysed through the lens of substantive equality. Finally, the sections highlight pathways for transforming social transfer systems towards greater gender equality, through women's active participation in their design, management and monitoring.

# SOCIAL TRANSFERS FOR FAMILIES WITH CHILDREN

There is growing interest among governments and donors in the potential of social policy to mitigate poverty among families, which is perceived to be especially harmful for children's long-term development.<sup>34</sup> Families with children are at higher risk of poverty due to the costs of childrearing and the difficulty of combining caregiving and paid work. Single-parent households, most of which are headed by women, face the greatest challenges (see Box 3.2). Indeed, as shown in Figure 3.3, without social transfers, more than half of single mothers and their children would be living in poverty across a range of countries.

Social transfers are essential for reducing poverty among single mothers in all countries, although their

impact varies. At one end of the spectrum, transfers in Denmark, Poland and Sweden reduce poverty among single mothers by 70–90 per cent. At the other end, transfers in India, Italy, Japan and South Africa reduce poverty among single mothers by 18–30 per cent. Although poverty rates among single mothers remain above average in almost all countries, transfers clearly do make an important difference.

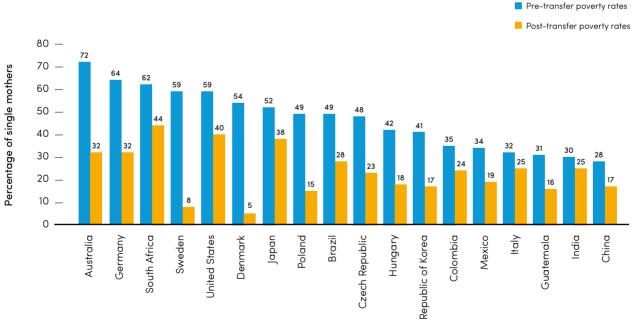
# The growth of child-related transfer programmes

Gender equality and women's income security have never been the primary objectives of child or family allowances, which are usually intended to help families shoulder some of the costs associated with raising children. Nevertheless, since they often provide a source of autonomous income for mothers and a recognition of their role in society, they have

Figure 3.3

Poverty rates among single mothers before and after transfers, percentage of single mothers, selected countries, 2000–2010

→ Social transfers are essential for reducing poverty among single mothers



Source: Gornick and Jäntti 2014, based on data from the LIS database.

Note: Data refer to the most recent available during the period specified.

the potential to contribute to the achievement of substantive equality for women.

Child-related transfers come in different shapes and sizes, including direct transfers or indirect tax benefits, universal or targeted, conditional or unconditional schemes.<sup>35</sup> Such transfers have a long history in the developed world, where they have evolved from targeted transfers for vulnerable orphans and widows to more universal benefits.<sup>36</sup> In 2012, more than half of the Organisation for Economic Co-operation and Development (OECD) countries for which data were available provided universal family benefits. Yet, faced with economic crisis and austerity, the temptation is growing for governments to turn away from universalism towards targeted benefits. For example, since 2011, the United Kingdom has frozen child benefits and transformed them from previously universal entitlements into means-tested ones.37

In developing countries, a new generation of child-related cash transfer programmes channels payments to mothers in the knowledge that women are more likely than men to prioritize children's well-beina.38 Initiated in two countries—Brazil and Mexico-in the 1990s, conditional cash transfer programmes now operate in more than two dozen countries in Africa and Asia and virtually everywhere in Latin America (see Table 3.1 for selected examples).39 There is growing evidence that cash transfers contribute to the reduction of poverty and inequality.<sup>40</sup> In most cases, receipt of benefits is conditional on ensuring school attendance, taking children to regular health checks or participating in parenting workshops. Access is also, for the most part, means tested, specifically targeting poor and vulnerable households. But exceptions exist: in Argentina, for example, a Universal Child Allowance was introduced in 2009 to make family benefits available to those who were not already covered though family allowances in the contributory system.

### Social transfers and girl's education

Conditional and unconditional transfers can also support the realization of children's rights to

education, food and health by improving school attendance, nutrition levels and immunization rates. <sup>41</sup> In some cases, through affirmation action, cash transfers have been used to redress the disadvantage faced by girls with regard to secondary school attendance. Bangladesh's Female Secondary School Stipend Programme, for example, has decreased gender disparities in enrolment and boosted girls' completion rates by providing tuition fees as well as a monthly stipend for girls. <sup>42</sup> In Mexico's *Oportunidades*, recently rebranded as *Prospera*, transfers were 10 per cent higher for girls than for boys at the onset of secondary school, which is when the risk of female drop out is highest. <sup>43</sup>

Such measures send a strong message to households and communities that girls are 'worth investing in' and can be a catalyst for the long-term realization of gender equality. 44 Better educational opportunities for girls enhance their self-esteem and life chances through increasing their lifetime earnings, delaying marriage and reducing fertility and maternal mortality rates. 45 In Malawi, for example, a cash transfer programme for girls resulted not only in higher school attendance but also in declines in early marriage and teenage pregnancy. 46

Child-related cash transfer programmes can also provide a regular and reliable source of income to women caring for children, particularly those who receive limited or no support from male partners. In a number of cases, they have been found to promote women's economic activity. In Mexico, for example, women's participation in the Oportunidades/ Prospera programme has been associated with increased investment in productive assets that they control, while the guarantee of a regular monthly stipend in Brazil eased women's access to credit and allowed many to return to education.<sup>47</sup> South Africa's Child Support Grant has been found to facilitate women's access to paid employment.<sup>48</sup> Finally, cash transfers can enhance women's self-esteem and financial security as well as giving them opportunities to access new public spaces and communicate with other women.49

Table 3.1

Cash transfer schemes for families with children in selected developing countries

Country	Cash transfer scheme	Year established	Reach	Benefit level	Conditions
Argentina	Asignación Universal por Hijo and Asignaciones Familiares	2009	Combined 10.5 million children = 85% of children	\$46 per month	Yes
Bolivia, Plurinational State of	Bono Juancito Pinto	2006	400,000 households = 19% of population	\$29 per year	Yes
Brazil	Bolsa Familia	2003	14 million households = 29% of population	\$35–284 per month depending on household size and characteristics	Yes
Ecuador	Bono de Desarrollo Humano	2003	1.2 million households = 41% of population	\$50 per month	Yes
Ghana	Livelihood Empowerment Against Poverty	2008	70,000 households = 1% of population	\$4–7 per month depending on household size and characteristics	Yes
Malawi	Social Cash Transfer Programme	2006	28,000 households = 1% of population	\$4–13 per month depending on household size and characteristics	No
Mexico	Oportunidades/ Prospera	1997	6.6 million households = 27% of population	\$25–219 per month depending on household size and characteristics	Yes
Namibia	Child Maintenance Grant	1960	86,100 children = 9% of children	\$26 per month for first child, \$13 for every additional child	Yes
South Africa	Child Support Grant	1998	11.3 million children = 55% of children	\$35 per month	Yes (since 2011)

Source: ECLAC 2014b; DFID UK 2011; Barrientos and Niño-Zarazúa 2010b; Fultz and Francis 2013; Levine et al. 2009; The Government of Ghana 2013; Patel 2011; Roca 2011.

Note: All benefit amounts are in US dollars.

### No guarantee of empowerment

However, cash transfer programmes do not always confer benefits on women and their impact is not automatically 'empowering'. Benefit levels are often too low to provide women with financial independence or a greater say in household decision–making. Evaluations of Ghana's Livelihood Empowerment Against Poverty (LEAP) programme, for example, found that, in spite of transfers being directed to women, decision–making remained with husbands, brothers and sons. <sup>50</sup> In this case, the low level of benefits was compounded by irregular and inconsistent payments.

There is also a tension between the economic support that such programmes provide, on the one hand, and the risk of reinforcing exclusion, stigma or gender stereotypes, on the other, through the use of means testing and conditionalities. Means testing raises the danger of excluding potentially eligible and vulnerable people.<sup>51</sup> The methods used are often complex and opaque, making it difficult for poor women to 'scrutinize the targeting process, claim their entitlements, and hold administrators of the programmes accountable for mistakes or errors'.52 Research on the Mexican Oportunidades/ Prospera, programme, for example, found widespread resentment and lack of understanding among non-beneficiaries over the beneficiary selection process and their exclusion from the programme, leading to social tensions and divisions within communities.53

Means-tested interventions are also more likely than universal schemes to contribute to stigmatization because they single out specific disadvantaged social groups. In the Plurinational State of Bolivia, Ecuador and South Africa, for example, cash transfers have generated stereotypes about beneficiaries being lazy or having more children in order to receive benefits. <sup>54</sup> Fear of facing discriminatory attitudes, harassment and abuse may discourage women

from accessing transfers even when they are entitled to them. The risk of stigmatization is greatest where gender inequalities intersect with other axes of disadvantage such as class, ethnicity, disability, location or race. In Ecuador's conditional cash transfer programme, *Bono de Desarrollo Humano*, for example, some indigenous women did not collect their benefits because the private guards of the financial institution mistreated them while they were queuing.<sup>55</sup>

Finally, means testing can enhance the discretionary power of programme administrators to withhold benefits or subject potential recipients to humiliating additional 'tests'. 56 Administrators may feel entitled to engage in the surveillance of beneficiaries' behaviour or inspect their homes. 57 Centralized data systems and electronic payment technologies, introduced by some countries, can reduce the risk of administrative malpractice as well as increasing the efficiency and transparency of targeting methods. 58

# Conditionalities: Neither effective nor empowering?

The conditions that mothers are expected to fulfil in cash transfer programmes—such as attending parenting workshops or taking children to health checks—reproduce gender stereotypes. Tying the receipt of transfers to mothers' childrearing performance reinforces the idea that children's well-being is a female responsibility and does nothing to encourage men's involvement in parenting. Moreover, the requirements may add to women's already heavy workloads and take away time from income-earning activities.<sup>59</sup>

Conditionalities can also exacerbate the risk of stigmatization and abuse by authorities. Requirements to take children to regular health checks or ensure school attendance are based on paternalistic, and often racially biased, assumptions about the ability of poor people to

make rational choices. Rather than reflecting negligence on the part of beneficiaries, failure to comply with programme requirements may be due to the lack of accessible services, their inadequate quality or—in the case of indigenous populations— language barriers. Evidence from the Plurinational State of Bolivia and Peru, for example, suggests that distant health facilities, long waiting times and mistreatment by staff led women to forgo maternal health services even where conditionalities encouraged their use. 61

Whether conditionalities are necessary to achieve improvements in child nutrition, health and education has become a subject of intense debate among experts and practitioners.<sup>62</sup> Support remains strong among donors and international financial institutions, but emerging research suggests that the injection of additional cash into the household might well be enough to generate positive results. 63 The South African Child Support Grant, for example—one of the few child-related transfer schemes that, until recently, was unconditional—achieved poverty reduction outcomes and improvements in children's school enrolment and attendance without the use of conditionalities.<sup>64</sup> A randomized cash transfer intervention in Malawi also found that conditional and unconditional transfers resulted in the same gains with regards to higher school enrolment and lower drop-out rates.65

Monitoring and enforcement of conditions as well as proof of compliance have significant costs for both governments and beneficiaries. If, in practice, conditionalities have no or little bearing on child development, government budgets might be better used to invest in more and better schools and primary health care centres. The desired impact of conditionalities on child well-being could also be achieved by other means including, for example, subsidized or free school meals, school-based health checks and local family health programmes that actively reach out to the poor, as is the case in Brazil.<sup>66</sup>

#### **Recommendations**

Universal child allowances are an important part of social protection floors and can help families shoulder some of the costs associated with childrearing. In order to contribute to the achievement of substantive equality, childrelated cash transfer programmes need to:

- Make women's empowerment an explicit goal rather than an accidental side effect by enhancing their income security and access to decent work opportunities
- Provide adequate benefit levels and more and better services—including health care, education and training, credit and childcare—to address women's needs headon and bolster their income security in the long term
- Work towards universal rather than meanstested programmes to avoid stigma and exclusion errors and reduce administrative costs
- Reconsider the use of conditionalities; where their contribution to social development outcomes, such as child health and survival, is questionable, these should be eliminated
- Sensitize beneficiary households, programme managers and service providers about harmful social norms and equal sharing of responsibilities.

To achieve these changes, women beneficiaries and gender equality advocates must be involved in the design, implementation and monitoring of cash transfer schemes. Recent experiences in Brazil and Egypt, for example, show that the active involvement of women's rights advocates can be a catalyst for transformation. In both cases, cash transfers were explicitly designed with women's rights in mind, tackling the limitations of existing schemes (see also Box 3.3).

# **BOX 3.3**

### Transforming conditional cash transfer schemes to empower women in Brazil and Egypt

In the State of Pernambuco in north-eastern Brazil, the *Chapéu de Palha Mulher* programme, launched in 2007, channels cash to poor rural households to combat hunger between sugar cane harvests (see story: *Making rights real*). Unlike *Bolsa Familia* (see Table 3.1), however, it supports women's economic empowerment head-on by training them to take up non-traditional jobs in the growing construction industry in the region. Specific measures include:

- The stipend is tied to classes in citizenship rights and vocational training for women
- Feminist popular educators encourage women to explore how gender stereotypes limit their ambitions, thus opening up a wider field of training options in non-traditional jobs such as welding, soldering, plumbing and electrical work
- Training sessions include information on domestic violence legislation and related services
- Childcare services, transport and meals are provided to enable women to participate in the training courses.<sup>67</sup>

In Egypt, feminist activists, academics and state officials came together to pilot a conditional cash transfer scheme in the Ain El–Sira slum in Cairo (see story: *Shaping a Revolution*). Drawing on an understanding of some of shortcomings of conventional conditional cash transfer programmes, the Ain–El–Sira pilot aimed to contest traditional gender dynamics that emphasize women's roles as mothers and ignore their productive roles and agency. Four key programme design features stand out:

- Women's participation in paid employment was encouraged, departing from previous practice that made transfers contingent on proof of unemployment
- Payments were transferred directly into women's bank accounts in order to protect the cash from possible family demands or community thefts and to give women a sense of security
- Self-monitoring tools were employed that enable women to monitor their own compliance with conditions and thereby avoid social workers gaining too much control over information
- Collective sessions were organized for groups of 15 to 20 beneficiaries to support their involvement in programme governance and facilitate ongoing collective action among women.<sup>68</sup>

# SOCIAL TRANSFERS FOR WORKING-AGE ADULTS

In most of the world's high-income countries, governments provide social transfers to women and men whose ability to participate in the labour market is constrained by sickness, disability, maternity/ paternity or unemployment. For working-age women, services such as childcare and water and sanitation (discussed in section Investment in social services) are critical to redressing their socio-economic disadvantage by enabling their participation in the workforce. In addition, child-related transfers can help them shoulder some of the costs associated with raising children (see section Social transfers for families with children), while paid maternity and parental leave ensures that income is available when parents stay at home during the first months of a child's life (see Chapter 2). This section focuses on income security for the unemployed.

In developed countries, income security for the unemployed is typically provided through temporary transfers from unemployment insurance or longterm social assistance schemes. In much of the developing world, however, such schemes either do not exist or reach only a minority, particularly where most workers are in informal self-employment, as in many sub-Saharan African and South Asian countries (see Chapter 2). Worldwide, only 12 per cent of the unemployed receive public income support. Effective coverage reaches more than 90 per cent of the unemployed in some European countries but only 7 per cent in Asia and the Pacific, 5 per cent in Latin America and the Caribbean, less than 3 per cent in the Middle East and under 1 per cent in sub-Saharan Africa. 69 At the time of writing, more than half of the countries for which data are available do not provide any statutory social protection against unemployment, although some of these countries have legally mandated severance pay.70

In some developing countries, large-scale social assistance programmes combining employment and social protection have emerged that offer a degree of income security, albeit limited, to those who are unemployed, underemployed or earning low incomes. Public works programmes or employment guarantee schemes such as those established in Argentina, Ethiopia, India and South Africa (see Table 3.2) are a form of conditional or self-targeted 'workfare' rather than rights-based welfare. Yet, these programmes can provide poor or unemployed women, as well as men, with an important source of income in the face of persistently high levels of unemployment, widespread rural poverty and economic crisis. And some programmes, such as the National Rural Employment Guarantee Scheme (NREGS) in India, may offer better conditions for women than available employment alternatives.

Public works programmes have often been introduced as temporary measures in response to natural disasters or economic crises and subsequently phased out when conditions improve. This was the case for the Unemployed Heads of Household Programme (*Plan Jefes v Jefas de Hogar* Desempleados) in Argentina, introduced during the economic crisis in 2001 and closed in 2010. Moreover, budgetary constraints often limit the scope of programmes and prevent them from reaching all of those who may require employment. The case has been made for using such schemes on a permanent basis to promote the right to work as a guaranteed entitlement, as in India's NREGS.71 In practice, few existing programmes are national in scope or provide a guaranteed entitlement, though some have become long-term interventions in response to high structural un- and underemployment or chronic food insecurity. This is the case for South Africa's Extended Public Works Programme (EPWP) and, prospectively, Ethiopia's Productive Safety Net Programme (PSNP) (see Box 3.4).

Table 3.2
Selected employment guarantee schemes in Africa, Asia and Latin America

Country	Programme	Benefits offered	Year established	Current status	% participation of women (country average)
Argentina	Plan Jefes y Jefas Desempleados	Stipends of 150 pesos in exchange of 20 hours of paid work.	2001	Ended 2010	71
Ethiopia	Productive Safety Net Programme (PSNP)	Households with able-bodied adults receive a transfer equivalent to 15kg of cereal (in cash/food) in return for five days of work per month and household member. Households whose members are unable to work (due to pregnancy, lactation, disability, illness or old age) receive the same transfer without work requirements.	2005 (pilot)	Entered third phase in 2015	40
India	National Rural Employment Guarantee Scheme (NREGS)	100 days employment in a financial year to registered rural households on demand, with minimum wages, gender parity of wages and provision of basic worksite facilities.	2005	Ongoing, enacted in legislation	48
South Africa	Expanded Public Works Programme (EPWP)	Work opportunities for poor and unemployed people, along with basic training in some sectors.	2004	Entered third phase in 2014	62

Source: The Government of South Africa 2012; Holmes et al. 2011; Kelkar 2009; The Government of India 2014; Tabbush 2010.

# Designing gender-responsive public works schemes

Women's participation rates in public works schemes have been high (see Table 3.2), reflecting the extent of women's poverty and unemployment and, in the

case of India's NREGS and South Africa's EPWP, aided by gender quotas. In 2004, South Africa's EPWP set a quota for women at 60 per cent—later reduced to 40 per cent—as well as for youth (20 per cent) and people with disabilities (2 per cent).<sup>72</sup> By 2012, women represented more than 60 per cent of participants.<sup>73</sup> In India, women comprised almost 50 per cent of participants in NREGS nationally in 2010, even though the actual proportion varied widely across states.<sup>74</sup> During the design phase, women's rights advocates achieved several important victories, including a reservation of one third of all jobs for women and the mandatory provision of childcare at all worksites,75 although lack of monitoring and enforcement has meant that these services are rarely implemented.<sup>76</sup> In some states, including Uttar Pradesh, women's organizations have been successful in making NREGS more genderresponsive and increasing women's participation rates, wages and representation in supervisory roles.77

The benefits offered by such schemes, however, have not always been sufficient to provide participants with an adequate standard of living. In the Argentinian scheme, for example. payments represented approximately 75 per cent of the monthly minimum wage up to 2002 but this gradually decreased to 10 per cent by 2010 as minimum wage levels were raised in subsequent years.<sup>78</sup> Benefit adequacy was also a major issue in the first phase of South Africa's EPWP. There was no specified minimum wage and stipends varied widely across regions and sectors, with payments in the social programmes being especially low. In 2008/2009, the average rate for social sector work, where women dominate, was R43 (US\$5.8) per day compared to R78 (\$9.6) in the more traditional infrastructure components where men dominate.<sup>79</sup> In the second phase of the programme, a minimum wage of R60 per day was introduced to address the low and varying benefit levels. This was also inflation-adjusted on an annual basis, reaching R66.34 (\$6.9) in mid-2013. This is similar to the minimum wage stipulated for domestic workers and higher than the average stipend paid during the first phase of the EPWP.80

Many public works programmes still exhibit gender biases that dilute benefits or discriminate against certain categories of women. In the Indian NREGS, for example, the guarantee of 100 days of work per rural household risks putting women at the back of the queue, given rural power inequalities. <sup>81</sup> While the

reservation rule for women helps counter gender bias, expanding the overall availability of work opportunities and defining these as an individual entitlement would benefit both women and men. Public works programmes that only offer physically demanding work are also likely to exclude some women or put them at a disadvantage where wages are linked to workload.

#### Benefits of public works participation

More positively, some design features of public works schemes have enhanced their direct and indirect benefits, including specifically for women. In the NREGS, for example, wages are set in accordance with the state minimum wage, which in some states is higher than the wages women typically receive as unskilled agricultural workers.82 The availability of work through NREGS may also have had a positive knock-on effect by 'pulling up' the wages paid to women agricultural workers in the vicinity.83 Evaluations of the Plan Jefes y Jefas programme in Argentina suggest that, while its impact on poverty is unclear, it has reduced unemployment and helped people to move into new jobs.84 Female participants particularly valued the acquisition of new skills and the greater probability of finding formal employment.85

The introduction of a social service component in South Africa's EPWP is also an important innovation that supports gender equality. Social service work opportunities offered by the programme include care of young children and home-based care for people living with HIV. This has benefited women directly since many of the social sector work opportunities have been allocated to them. It may also have benefited women and girls indirectly by alleviating the burden on unpaid family caregivers.<sup>86</sup>

Ethiopia's Productive Safety Net Programme (PSNP) vividly illustrates the potential of employment guarantee schemes to include gender-responsive elements (see Box 3.4). It also demonstrates how difficult it is to make these elements work on the ground. This underlines not only the need for gender-responsive programme design but also the importance of monitoring implementation and of effective mechanisms for improving programme performance with regards to women's rights.

## **BOX 3.4**

#### Ethiopia's PSNP: Gender-responsive design meets implementation challenges

Launched in 2005 as a key component of the country's food security strategy, the Productive Safety Net Programme (PSNP) in Ethiopia has become one of the largest social protection programmes in sub-Saharan Africa. It provides food and cash transfers to over 7 million chronically food-insecure people, particularly in rural areas, in order to smooth household consumption and prevent the depletion of household assets. For households with available labour, benefits are provided in return for work in community agriculture and infrastructure projects. For households with no available labour—due to sickness, disability, old age, pregnancy or lactation—cash and food are provided without further conditions. The public works component also aims to create infrastructure and community assets, including roads, water and fuel sources, all of which potentially benefit women. One evaluation found that road construction and improvement has facilitated access to health care, including for pregnant women seeking maternity care.<sup>87</sup>

Women represent approximately 40 per cent of public works participants. The design of the PSNP takes account of their practical needs on a number of levels.<sup>88</sup> It foresees the provision of community-based childcare services and reduced working time for women with children and provides for women to receive direct support without work requirements before and after childbirth. Responding to social norms that constrain women's ability to plough their land, it also allows for public works labour to be used to cultivate the private land-holdings of female-headed households.<sup>89</sup> In addition, public works are supposed to prioritize projects that will reduce women's work burdens.<sup>90</sup>

However, the implementation of 'women-friendly' measures was inadequate during the first and second phases of the programme, with on-site day care, reduced working time and less physically demanding tasks for women being scarcely offered. Nor does the programme address unequal gender relations at the household and community level. Participation in PSNP public works is on a household basis, as is payment, irrespective of who does the work, ignoring that women may not have equal say in decisions over how the money is spent. Similarly, at the community level, women's unequal access to agricultural extension services and credit is not addressed, and extension services continue to be designed around the needs of male farmers.

#### **Recommendations**

In order to create universal social protection floors, significant efforts are necessary to scale up unemployment protection, especially in developing countries. While unconditional support for the unemployed is preferable to maintain an adequate standard of living from a human rights perspective, the creation of public works programmes, if adequately designed, can

contribute to redressing women's socio-economic disadvantage. In order for these programmes to work for women, they need to:

 Provide a minimum level of accessible employment and adequate income support to all those who may require it, ideally backed by a legally binding and enforced entitlement

- Provide access to benefits as an individual entitlement rather than a household-based one, and use quotas or reserve spots for women to ensure equal participation
- Offer non-manual work that can be reasonably performed by women and ensure equal wages for such work
- Provide mandatory on-site childcare and other basic services while making sure that these are monitored and enforced.

#### SOCIAL TRANSFERS FOR OLDER PEOPLE

Demographic change poses a significant challenge for both income security and the provision of care for rapidly ageing populations (see section Care services). Some governments are responding more effectively to this challenge than others, as this section will show. In developed countries, these issues are hotly debated. However, about two thirds of the world's older people<sup>94</sup> live in the developing world, and by 2050 this share will have risen to nearly 80 per cent.<sup>95</sup> Globally, about half of people above the statutory retirement age are in receipt of an old-age pension while only 31 per cent of the working-age population contribute to a pension scheme.<sup>96</sup>

# Women's socio-economic disadvantage in old age

Ageing has specific implications for women and thus for gender equality outcomes. First, women tend to live longer than men. Second, they have less access than men to land and other assets that could help them maintain an adequate standard of living in old age. In India, for example, 60 per cent of women compared to 30 per cent of men have no valuable assets in their name, and few widows can count on family or community support.<sup>97</sup> Even in countries with good pension coverage, women are significantly more likely to suffer poverty in old age than men. In the EU, for example, the poverty rate of elderly

women is 37 per cent higher than that of elderly men. 98 Third, prevailing gender norms and the fact that women tend to marry or co-habit with older men mean that it is women who provide the bulk of unpaid care and domestic work for elderly spouses, as well as for parents, parents-in-law, friends and neighbours. 99

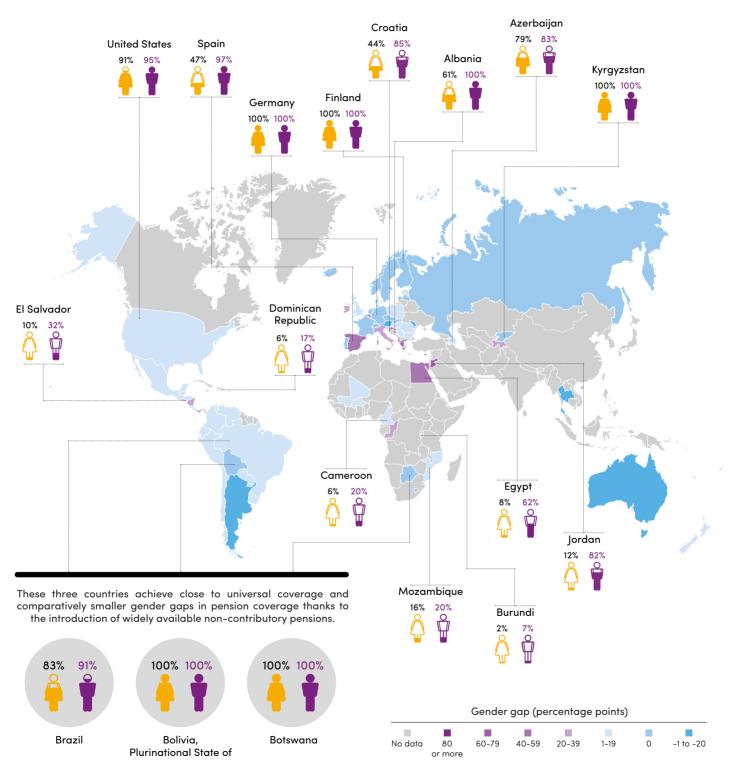
In most countries for which data are available, women are less likely than men to receive a pension in old age (see Figure 3.4), and where they do their benefit levels are usually lower. Central and Eastern Europe and Central Asia have relatively high coverage rates with some countries, such as Kyrgyzstan, having achieved universal coverage among both women and men, often thanks to the effective combination of contributory and non-contributory pensions.<sup>100</sup> Yet, important gender gaps remain in other countries in this region. In a number of countries in Latin America and the Caribbean, including the Dominican Republic and El Salvador, women's old-age coverage is less than half of the already low coverage of men. The Plurinational State of Bolivia is a notable exception, with universal coverage for both women and men owing to the introduction of a universal non-contributory pension scheme.

This is also the case of Botswana, Lesotho and Mauritius, the exceptions in sub-Saharan Africa, where coverage in most countries is low for men and almost insignificant for women. In Burundi, for example, 2 per cent or less of women above statutory pension age are in receipt of a pension compared to 7 per cent of men. The largest gender gaps in coverage, however, are found in Egypt and Jordan, where 62 per cent and 82 per cent of men, respectively, receive a pension compared to only 8 per cent and 12 per cent of women. While some European countries have achieved high coverage rates among women, their benefits levels are often only a fraction of those of men. In France, Germany, Greece and Italy, for example, women's average pension is more than 30 per cent lower than men's.<sup>101</sup>

Figure 3.4

Proportion of people above statutory pensionable age receiving an old-age pension by sex, selected countries, 2006–2012

→ In most countries, women are less likely to receive an old-age pension than men



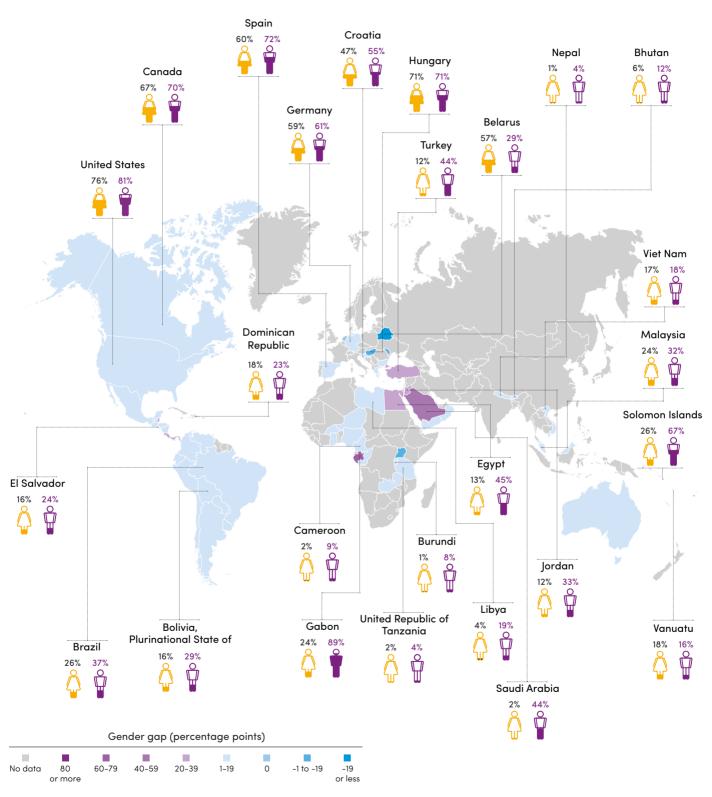
Source: ILO 2014h.

Note: Data refer to the most recent available during the period specified. See Annex 5 for a complete list of countries with data. The amount of pension benefits women and men receive differ widely across and within countries. Even if a relatively large share of women and men receive an old-age pension, there may be large gender gaps in benefit levels; or non-contributory pensions, on which women rely more strongly than men, may not be enough to lift them out of poverty (see data on benefit levels in Annex 5).

Figure 3.5

Proportion of working-age population contributing to a pension scheme by sex, selected countries, 2007-2012

→ In most countries, women are much less likely than men to contribute to a pension scheme



Source: ILO 2014h.

Note: Data refer to the most recent available during the period specified. See Annex 5 for a complete list of countries with data.

Gender gaps in pension outcomes reflect women's and men's different life courses and employment histories. In addition, key pension design features systematically penalize women, further reinforcing their socio-economic disadvantage in old age. These unequal outcomes are not inevitable, however, and can be remedied by action on several fronts. Chapter 2 has already outlined actions to facilitate women's access to decent work and to eliminate gender wage gaps. In addition, pension systems can be designed or reformed to redress women's socio-economic disadvantage in old age. First, in contributory pension schemes, access has to be equalized and gender gaps in benefit levels have to be reduced. Second, the coverage and benefit levels of statutory noncontributory social pensions needs to be increased, particularly in countries where the majority of older people currently lack any form of social protection in old age. The following sections discuss these two strategies in greater detail.

#### Gender biases in contributory pensions

Currently, women face important disadvantages in earnings-related contributory pension schemes, which are the dominant form of coverage in countries with pension provision. Women participate less in the labour market and are more likely to be unemployed or to work informally or on a part-time basis. They also tend to earn lower wages and interrupt their market-based work more often than men to take care of dependants. As Figure 3.5 shows, women are therefore under-represented among active contributors to contributory schemes in most countries.

Outside the developed world, contributory schemes exclude the majority of working-age women and men. Gender gaps vary widely, but they also tend to be greater in Developing Regions. In some countries in the Middle East and North Africa, men are 10 to 20 times more likely to contribute to a pension scheme than women. While coverage rates are low for both sexes in South Asia and sub-Saharan Africa, women still face significant disadvantages vis-à-vis men. Even in countries with relatively high coverage rates, such as Gabon, a much smaller share of women (24 per cent) than

men (89 per cent) contributes to social security. In Latin America and the Caribbean as well as in East Asia and the Pacific, gender gaps are smaller but remain significant. In the Dominican Republic, for example, 23 per cent of men are active contributors to pensions compared to 18 per cent of women.<sup>103</sup>

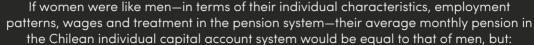
Large gender gaps are also evident in pension benefits derived from earnings-related schemes, and they are wider for women with children. In France, for example, the gender gap in pensions (relative to average pensions for all men) is 19 per cent for women who have no children, 31 per cent for women who have one or two children and 50 per cent for women who have three or more children.<sup>104</sup> These gaps not only undermine gender equality in old age but also women's right to an adequate standard of living. In relative terms, mean pension income for single women is iust above or equal to the poverty line in several European countries, including the Czech Republic, Estonia, Germany, Iceland, Latvia, Slovenia and the United Kingdom.<sup>105</sup>

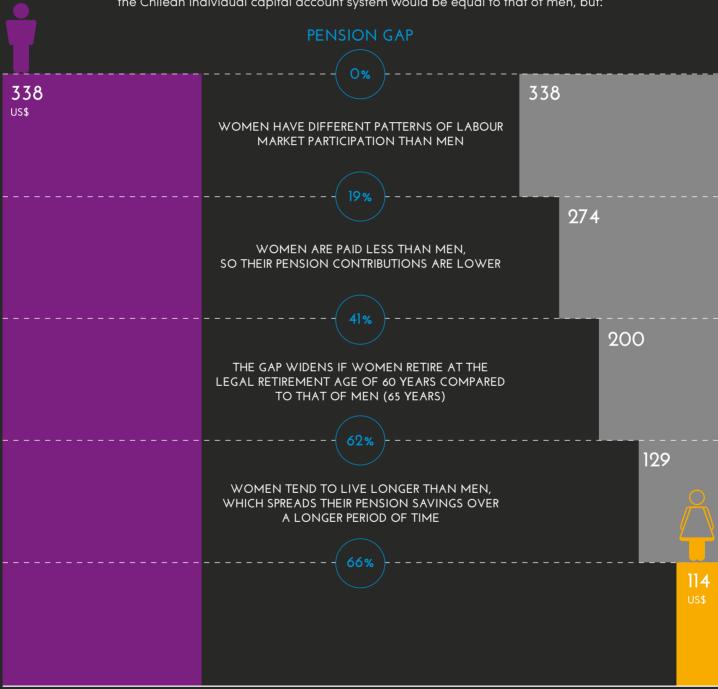
#### The shift to individual capital accounts

In at least 26 countries, mainly in Latin America and Central and Eastern Europe and Central Asia, there has been an increase over the last two decades in individual capital account schemes, many of them privately managed, following the earlier experience of Chile in 1981 and the advice of international financial institutions such as the World Bank.<sup>106</sup> The shift from social insurance to individual capital accounts has had detrimental effects, specifically on women's income security in old age.<sup>107</sup> This is both because benefit levels are directly based on past contributions and because the benefit formula usually considers the number of years during which the person is expected to collect benefits, penalizing women for earlier retirement and, in some cases, their greater average longevity through the use of gender-specific actuarial tables. In Chile, for example, the combination of these factors creates a gender gap of 66 per cent in pensions derived from the individual capital account system (see Figure 3.6).

## WOMEN'S PENSION ATTRITION AND THE GENDER PENSION GAP

Individual savings accounts system, Chile





Multiple factors contribute to create a gender pension gap, so that in reality, women's pensions equal only about one third of men's pensions

But even where individual capital account systems have already been introduced, much can be done to redress women's socio-economic disadvantage. Chile's 2008 pension reform, led by President Michelle Bachelet, introduced a number of

gender-sensitive measures and reversed some of the negative impacts of earlier policies (see Box 3.5). Bachelet's leadership and commitment to advancing gender equality were crucial to the success of the reform process.<sup>108</sup>

## **BOX 3.5**

#### Redressing women's socio-economic disadvantage in Chile's 2008 pension reform

In the early 1980s, Chile carried out a major pension reform that introduced privately administered individual capital accounts and gradually phased out publicly managed social security schemes. This shift had a particularly adverse impact on women's pension entitlements. Minimum pensions for those with limited individual savings required long contributory records (20 years), reducing women's access to these benefits, while non-contributory pensions were low and tightly targeted. By the mid-2000s, only 55 per cent of women over 65 years of age were in receipt of an old-age pension compared to 71 per cent of men. Gender gaps in the level of benefits derived from the individual capital account system were also large (see Figure 3.6).

When Michelle Bachelet stood as a Presidential candidate in 2006, she promised to undertake a profound review of the pension system. Once elected, she used her presidential powers to ensure that women's access to pension benefits was central to the reform project, mandating the pension reform commission to eliminate gender discrimination from the pension system. Although this ambitious objective was not fully achieved, the 2008 reform did significantly enhance women's income security in old age by:

- Extending the reach of non-contributory pensions to 60 per cent of the lowest-income households. In 2013, more than 70 per cent of all non-contributory benefits went to women.<sup>110</sup>
- Recognizing employment interruptions due to childrearing through care credits for mothers, which have been estimated to increase women's average pensions by as much as 20 per cent.<sup>111</sup>
- Creating provision for pension splitting on divorce, whereby the main (usually male) spouse's pension
  funds accumulated during marriage are split upon separation if the divorce judge considers that one
  of the two parties faces economic disadvantage.

These advances notwithstanding, the scope of gender-sensitive pension reforms has been limited by the country's privatized pension system. Indeed, the administration was reluctant to overhaul the individual capital account system, fearing turmoil in the financial markets and facing opposition from powerful business interests including private pension fund administrators. While the expansion of non-contributory benefits provided a less-contested reform path, this choice left unaddressed one of the most discriminatory features of the Chilean pension system: gender-specific actuarial tables. It remains to be seen whether the commission recently established to look at further reforms of the pension system will address this issue during Bachelet's second term (2014–2018).

Meanwhile, pension reforms in many countries in Europe are eroding entitlements. France, Greece, Ireland, Italy and Spain have tightened eligibility rules, strengthened the link between contributions and earnings or shifted their benefit formulas from final salary to average lifetime earnings. In other countries, benefit indexation has been reduced or frozen. These measures are likely to have a disproportionate impact on women. To mitigate this risk, some countries have introduced measures to strengthen women's pension entitlements alongside broader cost-containment reforms. In Spain, for example, recent reforms raised the retirement age as well as the number of years of contributions required for a full pension, but they also increased survivor benefits and care credits.<sup>113</sup>

#### Reforming contributory pension systems

Key features of pension design, including eligibility requirements and a pension formulas, affect how much gender inequalities in the labour market spill over into old age. As a general rule, the closer the link between pension entitlements and past employment and contribution records, the greater women's socioeconomic disadvantage vis-à-vis men.

In contributory schemes, individuals are typically entitled to benefit at retirement age if they comply with a minimum number of years of work and/ or contributions, sometimes referred to as the 'vesting period'. Long vesting periods can limit women's access to retirement benefits if there are no adequate mechanisms in place to compensate for time dedicated to unpaid care and domestic work. In Argentina, for example, when the vesting period was increased to 30 years in the early 1990s, women's coverage dropped from 73 per cent to 65 per cent.<sup>114</sup> The trend was reversed a decade later when contributory requirements were waived, increasing overall access and reducing the gender gap in pension coverage. In addition, many countries have traditionally set the retirement age for women up to five years before that of men (Annex 5).115 This can have negative outcomes for women's income security in systems where entitlements are strongly linked to contributions, as in the Chilean individual capital account system (see Figure 3.6).

Benefit formulas specify how benefit levels are calculated for each pensioner, typically based on past contributions or earnings. Formulas that closely reflect earnings and contributory histories tend to generate lower benefits for women than men, while the inclusion of flat or redistributive components tend to favour women. The period of earnings taken into account is also relevant for gender equality as is the existence of minimum benefits and mechanisms for indexation, meaning that pensions are regularly adjusted to inflation or wage increases. When benefits are calculated based on average lifetime earnings rather than final salary, for example, the penalties for time spent out of the labour market will be greater. When benefits are not indexed, pensioners may struggle to maintain living standards when the cost of living rises. Since women live longer than men, they face higher risks of depreciation of the value of their pensions.<sup>116</sup>

#### Care credits

Care-related contribution credits are another important policy tool to improve the adequacy of old-age pensions for women. They are widely used in developed countries and have recently been introduced in some developing countries too. Care credits acknowledge and compensate for contributions that were lost due to time spent out of the labour force—usually by women—caring for dependants. They can be provided irrespective of whether the care is provided to children, the elderly, the sick or people with disabilities, although in practice credits are primarily awarded for caring for children.<sup>117</sup> In Uruguay, for example, women are credited with one year of contributions per child, up to a maximum of five children. Since 2010, mothers in the Plurinational State of Bolivia benefit from a care credit equivalent to one year of contributions per child, up to a maximum of three children. The credit can be used to get better benefits or to retire earlier.<sup>118</sup>

Care credits are a valuable tool to improve women's pensions in contributory systems, as part of a wider package of equality-enhancing measures, and contribute to redressing women's socio-economic disadvantage in old age. They are less relevant in countries with low contributory

coverage. In these cases, women will benefit most from the introduction of universal and adequate non-contributory pensions discussed in the next section.

To be effective in redressing disadvantage, care credits need to be sufficiently generous to compensate for time spent on childrearing or other care-related employment breaks. At current levels, child credits show positive but limited impacts on women's pension outcomes. In a number of OECD and EU countries, for example, mothers' pensions would decrease by 3 to 7 percentage points on average if these credits did not exist.<sup>119</sup> Where care credits are based on the minimum wage, as in Chile and Poland, this effectively penalizes women who earn above the minimum for periods spent out of the labour market.<sup>120</sup>

In many pension schemes, care credits are paid to the main caregivers independent of their sex. In practice, however, credits accrue to women to a much greater extent than men, given that women take on the larger share of caring work. In Finland

and Sweden, care credits are linked with 'use-or-lose' leave and cash benefits for fathers, thus encouraging men to take on a greater sharing of caregiving and enabling transformative change in gender relations.<sup>121</sup> By contrast, most of the newly created care credits in Latin America are targeted to mothers, excluding fathers or other caregivers. This is a missed opportunity to challenge gender stereotypes.

#### The rising importance of social pensions

The relevance of non-contributory pensions—also referred to as basic or social pensions—is increasingly recognized. Social pensions are particularly significant in countries where the coverage of contributory social insurance schemes is limited and the majority of the labour force is in informal employment. Because individuals with limited contributory records tend to be concentrated among low-income groups, non-contributory social pensions are essential for old-age poverty prevention.

Collective action by older women and men has been a key influence on both the introduction and the improvement of social pensions (see Box 3.6).<sup>122</sup>

## **BOX 3.6**

#### Advocating for social pensions: Civil society strategies in the Philippines

In the Philippines, older people's associations—with the support of HelpAge International—successfully lobbied the Government to introduce social pensions in 2010. Older women have been at the forefront of these mobilizations.

The Coalition of Services for the Elderly (COSE)—a local non-governmental organization—started its advocacy efforts for the introduction of social pensions in 2007. COSE drafted a social pensions bill, identified and approached potential sponsors in the legislature and mobilized its supporters to attend parliamentary committee hearings. These efforts were preceded by several years spent gathering evidence and building grassroots support through participatory research.

Although convinced that a universal social pension is the best approach, COSE opted for a meanstested scheme in the bill as a more realistic goal. COSE lobbied individual legislators, generated media coverage and used special occasions such as the International Day of Older Persons, to rally older people in support of the campaign. In early 2010, demonstrators gathered in large numbers outside the presidential palace to make sure that the President signed the bill in the face of objections from the Ministry of Finance. Older people's collective action was key to the eventual passing of the Expanded Senior Citizens Act in 2010.

Since then, COSE has monitored the implementation of the law and developed concrete proposals for improving its delivery. Key challenges in this regard include the low value of the pension (\$12/month) as well as its very narrow targeting. Currently the pension is only available to senior citizens aged over 77 years who are frail or disabled and without either regular support from their family or other pension benefits. In 2014, the Government doubled the budget for social pensions, meaning that it can be extended to a greater number of people.<sup>123</sup>

#### Women benefit from universal pensions

By 2014, HelpAge International had registered more than 100 social pension schemes around the world, with varying design, scope and impact.<sup>124</sup> Women benefit disproportionately from the introduction of such schemes, given their greater longevity and large–scale exclusion from contributory pension schemes.

In some countries—including the Plurinational State of Bolivia, Botswana, Mauritius, Namibia, Thailand and rural Brazil—access is granted as a universal right to all older persons. In the Plurinational State of Bolivia, for example, *Renta Dignidad* has helped to make pension coverage almost universal—a significant achievement in a country that previously had very limited social protection for old age. Women are the majority of recipients of *Renta Dignidad* as well as of Mauritius' Basic Retirement Pension and Chile's *Pensión Básica Solidaria*. 125

In other countries, access is conditional on a pensions test and granted only if the applicant is not entitled to any other type of pension—be it contributory or based on widowhood or disability (e.g., Kyrgyzstan, Lesotho, Mexico and Nepal). Still others make access conditional on a means test with varying income thresholds, usually defined at the household level (e.g., Bangladesh, Chile, South Africa and Ukraine).

Women are most effectively reached as individuals by universal schemes that are either offered to all citizens or residents or that consider only whether the individual beneficiary is in receipt of any other pension. Universal or pension-tested benefits bolster women's economic autonomy, strengthening their voice and agency within households and raising their social status.<sup>126</sup> In contrast, means-tested pensions often require that households—rather than individuals—have no other income source. This means that they exclude women who live in households above the income threshold even if they have no access to personal income. This assumes that income from cohabiting spouses or other family members will be shared fairly, which is not always the case.

The benefit levels of social pensions are almost always lower than those derived from contributory schemes, where men are over-represented.

Annex 5 illustrates the enormous variation across countries in the level of benefits offered by basic pension schemes. In Mauritius, for example, which has had a universal social pension scheme since 1958, the Basic Retirement Pension amounts to around \$118 per month, equivalent to about five times the poverty line. By contrast, the Indira Gandhi National Old Age Pension in India and the Old-Age Allowance in Bangladesh offer benefits of around \$3 per month—corresponding to only

22 per cent of the poverty line. To the extent that women rely more heavily on non-contributory benefits than men, the adequacy of these benefits is of major concern from a gender equality perspective.<sup>127</sup>

#### **Recommendations**

The specific types of reforms required to redress women's socio-economic disadvantage in old age depend on the economic and social context as well as on the extent and form of existing coverage. Combining contributory and non-contributory old-age pensions can be an effective way to advance towards national social protection floors. Universal social pensions are the best way to ensure an adequate standard of living for all older people, women and men, but they are particularly important for women, who have less access to contributory benefits, savings and assets in old age than men. For pension reforms to effectively support gender equality it is crucial to:

- Mobilize older women and engage them, as well as women's rights activists, in debates on pension reform
- Extend the reach of social pensions, particularly in low-income countries where

- the majority of older people currently lack any form of social protection in old age
- Pending the introduction of universal systems, choose pension testing over means testing based on household income to ensure that all women who do not have a pension of their own benefit from social pensions
- If means testing is chosen, adjust income thresholds to reflect the number of older people in the household and ensure that all eligible elderly people receive a social pension in their own name
- Equalize access to contributory pension schemes where these enjoy broad coverage and reduce gender gaps in benefit levels by adapting eligibility criteria and benefit formulas to women's life course and employment patterns
- Make care credits available to all caregivers, regardless of their sex, to compensate for contributions 'lost' during periods out of the labour force to look after dependants (whether children or elderly, sick or disabled family members).

# INVESTMENT IN SOCIAL SERVICES: A LINCHPIN OF GENDER EQUALITY

# SOCIAL SERVICES AND THE REALIZATION OF WOMEN'S RIGHTS

Public investment in accessible and affordable good quality social services—including health, education, water and sanitation, as well as care provision—is

key to the realization of economic and social rights, including the right to an adequate standard of living.<sup>128</sup> Evidence shows that the effect of social services on poverty and inequality can exceed that of social transfers. Across OECD countries, in-kind social services increase disposable income by

around 30 per cent, compared to 23 per cent for social transfers in cash, almost halving poverty and reducing inequality by an average of 20 per cent.<sup>129</sup> In Brazil and Mexico, education and health services contribute twice as much to reducing income inequality as taxes and social transfers combined.<sup>130</sup>

Social services are particularly important for women. Because of their reproductive and other gender-specific health needs, women rely on public health services to a far greater extent than men. They also tend to perform the bulk of unpaid health care, accompanying children and other relatives on medical visits and caring for sick family members at home. Where basic social services are lacking and care needs are great, women and girls' unpaid workloads increase. Conversely, investment in basic services can reduce the demands of unpaid care and domestic work on women, freeing up time for other activities. A study from rural Senegal found, for example, that the time savinas associated with small piped water systems and increased water availability allowed women to enhance productive activities and initiate new enterprises.<sup>131</sup> A study of urban Morocco, in turn, showed that connection to the water grid increased women's time for leisure, including social activities with neighbours and watching television.<sup>132</sup>

#### Glaring disparities in service provision

Millions of women and men are daily denied their rights to decent social services because of a lack of adequate public investment. Governments face

enormous challenges to ensuring the availability, accessibility and quality of social services for all, without discrimination. On average, public per capita health expenditure increased between 2000 and 2010 in most regions, but there are huge disparities in levels of expenditure and the share of GDP devoted to health care between developed and developing regions. In 2012, governments in the developed regions spent over 5,500 per capita on the health of their citizens (8.1 per cent of GDP), while the average numbers for South Asia and sub-Saharan Africa were as low as \$202 and \$159 (PPP) per capita (1.5 per cent and 3 per cent of GDP, respectively).<sup>133</sup>

Low levels of spending on health translate into serious shortcomings in service delivery, including staff shortages and poor motivation, which are particular problems in rural areas. In sub-Saharan Africa, there are fewer than one physician per 1,000 people and on average, one nurse and/or midwife per 1,000 people, while developed regions have 16 and 9 times as many, respectively. 134 According to the International Labour Organization (ILO), 135 10 million additional health workers are required globally to ensure the delivery of health services for all, most of them in Asia (7 million) and Africa (3 million). Health facilities also often lack essential equipment and medicines, or even energy or water supplies. 136 The devastating consequences of underinvestment in health and other social services have become tragically clear with the ongoing Ebola epidemic in sub-Saharan Africa (see Box 3.7).

## **BOX 3.7**

#### Underinvestment in social services and the gender dimensions of Ebola

By February 2015, the Ebola outbreak had claimed the lives of more than 9,000 people, mainly in Guinea, Liberia and Sierra Leone.<sup>137</sup> Lack of access to safe water, sanitation and other infrastructure as well as poor housing and overcrowding in urban slums have contributed to the rapid spread of the epidemic.<sup>138</sup> And weakened by fiscal constraint, reductions in public sector employment and premature decentralization, health systems have struggled to respond.<sup>139</sup> Ebola has taken a particularly harsh toll

on women and girls. Because they are over-represented among caregivers, nurses and cross-border traders, women have an increased risk of exposure, and more women than men have contracted the virus in Guinea and Sierra Leone. Some reports also claim that women are dying from Ebola in much greater numbers than are men. In addition, observations from the field point to a series of indirect consequences for women. Because medical staff are focused on Ebola and because many people are afraid of getting infected if they visit health facilities, women are not receiving treatment for other conditions; and childbirth has become more risky because maternal health clinics have had to close or pregnant women choose to stay home to give birth.

Affordability and accessibility are major issues, particularly for women who are less able to pay user fees or travel costs to reach facilities. Poor service quality as well as discriminatory social norms, stigmatization and fear of violence may also deter women and girls from using education, health, water or sanitation facilities. Addressing these barriers is essential to ensure their equal enjoyment of rights.

Women have organized to improve their access to and delivery of social services through their involvement in water or school management committees, local health councils and patient forums.<sup>143</sup> Ensuring the transformation of social services in the long term requires government action to hold service providers to account on gender equality outcomes. Such action must be bolstered by making information freely available to citizens, regularly monitoring the performance of providers as well as rewarding responsiveness and sanctioning neglect of women's needs. Vigilant users and civil society organizations are also crucial to counter strategies by conservative lobbies or vested interests to subvert gender equality mandates during implementation. This is particularly important where service provision is contested, as is the case for sexual and reproductive health.<sup>144</sup>

The remainder of the chapter focuses on three types of social services: health, care and water and sanitation. It reviews the extent to which current policy and provision in each of these areas supports gender equality and the realization of women's economic and social rights.

#### **HEALTH SERVICES**

Biological differences between women and men—as well as socially determined differences in their rights, roles and responsibilities—have an impact on their health risks and status. 145

For example, although women across the globe tend to live longer than men, for both biological and behavioural reasons, their lives are not necessarily healthier. Lack of control over resources, the burden of unpaid care and domestic work and gender-based violence all undermine well-being among women. In some countries, gender-based discrimination dampens the general pattern of greater female longevity, such that female life expectancy at birth is similar to that of males. 146

The right to health is enshrined in a number of human rights treaties and instruments (see Box 3.8). It goes beyond access to health services to encompass a range of factors influencing whether people can lead healthy lives. It is intimately connected to other economic and social rights, including rights to food, social protection, housing, water and sanitation as well as rights at work. For example, women's greater morbidity in old age may be magnified by their lesser access to pensions, while women's health risks during pregnancy are affected by the availability of paid maternity provision and health and safety conditions at work (see Chapter 2), as well as by their access to antenatal care.

## **BOX 3.8**

#### The right to health

The right to health has been enshrined in a number of international treaties and conventions, including the Universal Declaration of Human Rights (article 25(1)) and the International Covenant on Social, Economic and Cultural Rights (article 12 (2d)).

The Convention on the Elimination of all Forms of Discrimination against Women (CEDAW) explicitly states that 'States Parties shall take all appropriate measures to eliminate discrimination against women in the field of health care in order to ensure, on a basis of equality of men and women, access to health care services, including those related to family planning' (article 12). The International Conference on Population and Development in Cairo (1994) and the Fourth World Conference on Women in Beijing (1995) further clarified that women's right to health includes reproductive health and rights.

The right to health contains both freedoms and entitlements. Freedoms include the right to be free from non-consensual medical treatment, such as medical experiments and forced sterilization. Entitlements include the right of access to health facilities, goods and services on a non-discriminatory basis, the right to prevention, treatment and control of diseases and the right to participate in health-related decision-making at the national and community levels. Health facilities, goods and services must be provided so that they are available, accessible, acceptable and of good quality for all without discrimination.

#### Improving women's access to health care

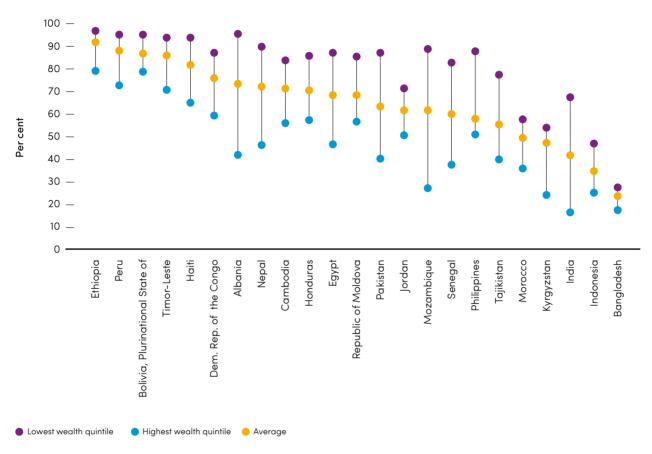
Overcoming financial barriers to access to health care is an important first step towards the enjoyment of the right to health by all. Every year, about 100 million people are pushed below the poverty line as a result of catastrophic health costs, and even relatively small payments can result in financial catastrophe.<sup>147</sup> Affordable health care is particularly important for women because they have less access to personal income, face costly health conditions, such as pregnancy and childbirth, and are often responsible for the health care of family members. As Figure 3.7 shows, across regions low-income women face major barriers to accessing health care to a far greater extent than high-income women.

But even for better-off women, barriers to accessing health can be significant: in the Plurinational State of Bolivia, Democratic Republic of the Congo, Ethiopia, Haiti, Peru and Timor-Leste, for example, the majority of both higher- and lower-income women report major barriers. In addition to income, restrictions on mobility or the need to obtain consent from family members may limit women's and girl's access to health care, especially when health facilities are not nearby. 148 Discrimination on the basis of race and ethnicity—among other factors—can also compromise women's enjoyment of health care. In Nepal and Viet Nam, for example, ethnic and indigenous minority women are less likely than non-indigenous women to have access to contraception, antenatal care and skilled birth attendance.<sup>149</sup> Patronizing and coercive practices

Figure 3.7

Percentage of women who reported difficulties in accessing health care, by wealth quintile, 2010–2013

—> Women, particularly those from lower-income households, face major barriers to accessing health care



Source: ICF International 2015.

Note: Data refer to the most recent available during the period specified. The Demographic and Health Surveys ask survey respondents the following question: Many different factors can prevent women from getting medical advice or treatment for themselves. When you are sick and want to get medical advice or treatment, is each of the following a big problem or not? Getting permission to go to the doctor? Getting money needed for advice or treatment? The distance to the health facility? Not wanting to go alone? The data included in the figure capture the percentage of women who reported at least one of these problems.

of health providers may also keep women from consulting health services.<sup>150</sup>

Efforts to extend coverage and ensure affordability of health care are critical to address financial barriers to women's enjoyment of the right to health. Recently, many governments have begun to look at options to make health care more affordable, and the implications of different funding modalities for health services for gender equality

are reviewed below. But achieving substantive equality in health also requires improvements in the quality of services as well as broader attitudinal and institutional change to address stereotyping, stigma and violence head-on. The section therefore goes on to examines how the delivery of health care can be transformed to enable all women and girls' to have access to services, to address their specific health needs and to give them greater voice in the health system.

#### Out-of-pocket payments reinforce inequality

Most countries finance health care from a combination of sources, including government revenue, social insurance, community-based insurance, private insurance and out-of-pocket payments (OPPs). Each of these mechanisms has different implications for access to health services, for equity and for protection from the financial consequences of illness.

OPPs at the point of service delivery are a highly inefficient and inequitable way of financing health care.<sup>151</sup> In Africa, OPPs by households exceed public expenditure on health, while in richer regions such as Western Europe and North America they amount to only a small fraction of total health spending. In many countries, those living in poverty incur higher OPPs than other groups of the population because they are more often affected by sickness. Targeted measures to address the needs of poor and vulnerable groups in commercialized health systems—such as fee waivers or subsidies—have been put in place but have often proven ineffective in reducing outof-pocket expenditures.<sup>152</sup> Current cutbacks in public health expenditure threaten to increase the financial burden on households. For example, between 2007 and 2011, OPPs for health care increased by 35 per cent in the United Republic of Tanzania, 8 per cent in the Ukraine and 6 per cent in Sri Lanka.153

OPPs have also been found to reinforce women's disadvantage in access to health care. Women's OPPs have been found to be systematically higher than men's in a number of countries, including Brazil, the Dominican Republic, Ecuador, Paraguay and Peru, not only because of genderspecific health needs but also due to the greater prevalence of chronic illness and some mental health conditions among women. This also increases the likelihood of women not seeking care because of their lower capacity to pay. Although women from poor households are most likely to forego treatment, a study from Latvia also found significant gender gaps in unmet need for health services among higher-income groups. 56

recent ethnographic study in Mali further showed that, where medical treatment requires copayments, access to health care for women and children hinged on the readiness of male partners and fathers to provide the necessary cash.<sup>157</sup>

# Making health care affordable: The quest for universal coverage

Over the past two decades, several countries have started to roll out universal health coverage reforms, using a variety of approaches and funding sources to enhance affordability.<sup>158</sup> Universal health coverage is defined as ensuring that all people can use the promotive, preventive, curative, rehabilitative and palliative health services they need, of sufficient quality to be effective, while also ensuring that the use of these services does not expose the user to financial hardship.<sup>159</sup> These experiences highlight both the potential and pitfalls of different approaches in terms of achieving substantive equality for women and girls.<sup>160</sup> Gender equality outcomes can be assessed in terms of the numbers of women and men covered, as well as the types of services and degree of financial protection offered.<sup>161</sup>

Whether or not the specific health needs of women and girls are adequately addressed is particularly important when universal coverage reforms define 'essential service packages' (ESPs). Decisions on what health conditions are included can be heavily gender-biased. In the late 1990s, for example, an assessment of publicly financed ESPs in 152 countries found that delivery care and emergency obstetric care were often missing. 162 Although unsafe abortions claim the lives of thousands of women each year, safe abortion is rarely included in ESPs, even where it is legal. 163 Where reproductive health needs are included, this is often done selectively, focusing on maternal health and safe delivery while ignoring the reproductive rights of adolescent girls and older women.

Affordable health care in the United States
The approval in 2010 of the Patient Protection and
Affordable Care Act (ACA) in the United States

was a watershed, bringing the country closer to universal health coverage after decades of failed attempts. Prior to the ACA, almost 16 per cent of US citizens had no health insurance, and since private insurers had significant authority to exclude applicants, set different rates or exclude certain medical treatments, even those with insurance could find themselves without cover for needed medical services. Once the ACA is fully implemented, health insurance will be mandatory for all citizens and insurance plans will be required to include basic health services.

The Act is expected to vastly improve access to health services, including for women. It is expected, for example, that 47 million women will gain access to free preventative health care. The ACA outlaws discriminatory pricing policies of private insurers that charge higher premiums to women and people with pre-existing conditions. It establishes mandatory, full-cost coverage of reproductive and family planning services as well as preventative medical services for women such as mammograms and cervical cancer screenings. And it foresees more comprehensive services for pregnant women and mothers on Medicaid and all women on Medicare. The Medicare in the services is a service of the services for pregnant women and mothers on Medicaid and all women on Medicare.

Yet, while the ACA expands access to basic health-care services, especially for women, it falls short of universal coverage for all without discrimination. Two main avenues for extending coverage—the expansion of employer-based insurance and of Medicaid—have in the past disadvantaged women, especially unmarried, poor and ethnic minority women, and are likely to do so in the future.

First, employer-based insurance coverage allows companies to make decisions about the type of health plans they provide to workers, leading to variability in what is covered and how much employers contribute. This discretionary power was further bolstered by a 2014 Supreme Court ruling that allows certain employers to opt out of the newly introduced birth control benefits based on their religious beliefs.<sup>167</sup> Higher-paid workers

are more likely to have insurance through their employers and also to have better coverage than those in lower paid jobs. This has important gender implications given that women—especially women of colour and immigrant women—are over-represented in low-wage occupations.

Second, the eligibility rules and benefit levels of Medicaid vary and tend to be more restrictive in states that have a high proportion of women of colour in their population. 168 Undocumented immigrants are excluded altogether from purchasing insurance coverage. Finally, the reform fails to address a major strategic health need of women by precluding any federal funding for abortion. As a result, the 'right to choose' will remain unaffordable for many, particularly those on low incomes.

Expanding health coverage in Thailand In Thailand, the Government introduced the Universal Coverage Scheme (UCS) starting in 2001. Under this scheme, general revenue is used to pay the contributions of 80 per cent of the population, i.e., all those who are not already covered by public social insurance for private sector employees and civil servants. 169 The introduction of the UCS followed a number of unsuccessful attempts to extend social insurance coverage to informal workers, who represent about 62 per cent of the workforce.<sup>170</sup> The UCS enrols entire households and offers a relatively comprehensive benefit package, including a wide range of sexual and reproductive health services such as safe abortion in the case of rape and health risks.<sup>171</sup> Because the state assumes almost the total cost of coverage for the majority of the population, 172 the Thai system is comparable to the tax-financed health systems of Malaysia, Sri Lanka or the United Kingdom, which provide high levels of financial protection.173

The UCS has achieved impressive results. By 2010, total health coverage had reached 98 per cent of the population and the share of OPPs

in total health expenditure had fallen from 27 per cent in 2002 to 14 per cent. Service utilization has increased among the previously uninsured, especially poor women of childbearing age and their infants.<sup>174</sup> This dramatic progress is not only the result of the UCS as investment in the expansion of primary health-care centres, particularly in rural areas, has also ensured that universal coverage translates into access to services on the ground.<sup>175</sup> Despite being formally covered under the UCS, however, some groups continue to experience access barriers. These include older women, women living in remote areas, as well as women and men from ethnic minority and migrant communities.<sup>176</sup>

# Scaling up community-based health insurance in Rwanda

In contrast to tax- or social insurance-financed schemes at the national level, community-based health insurance (CBHI) targets lower-income populations with weak contributory capacity, often at the local level. CBHI schemes vary considerably but are usually based on solidarity among individuals with common geographic, occupational, ethnic, religious or gender characteristics, with risk being shared within that specific community. Membership is voluntary and, in most cases, CBHI schemes are run on a non-profit and participatory basis.<sup>177</sup>

CBHI schemes typically offer limited service packages and often exclude key health needs such as routine sexual and reproductive health services.<sup>178</sup> Progress in extending coverage can also be painfully slow. In the United Republic of Tanzania, for example, it took social and community-based insurance schemes a decade to enrol only 17 per cent of the population.<sup>179</sup> In Ghana, where community-based plans were absorbed into the National Health Insurance Scheme (NHIS) from 2003 onwards, almost two thirds of the population remained without coverage in 2011.180 Even when premiums are set at low levels, CBHI schemes often fail to reach the poorest groups: 39 per cent of women and 32 per cent of men in Ghana reported that they had not registered with the NHIS because the premium was too expensive.<sup>181</sup>

The experience of CBHI in Rwanda has been more positive. CBHI schemes have been part of an overall strategy of the Government to rebuild the country's health system after the 1994 genocide. Mutuelles de Santé were piloted in three districts in 1999 and later extended to other districts. The Mutuelles enrol entire households and provide a minimum service package at the primary care level as well as a complementary services package at district level. Users contribute through co-payments, 182 but the poorest quarter of the population is exempt thanks to international donor funding. The service package includes family planning. antenatal and postnatal care, childbirth, HIV testing and treatment as well as prescribed drugs. By 2011/2012, the coverage of the Mutuelles had reached 91 per cent of the population.<sup>183</sup> Together with pre-existing private and social insurance schemes, this has brought Rwanda close to universal coverage within a decade.

The reforms in Rwanda have significantly reduced financial barriers to health-care access for women and expanded their uptake of services. The share of women who reported lack of money as the main barrier to accessing health care declined from 71 per cent in 2005 to 53 per cent in 2010. In the same period, skilled birth attendance increased from 39 per cent to 69 per cent and women's use of modern contraceptive methods from 10 per cent to 25 per cent. Gaps in access between women from rural and urban areas and between women from higherand lower-income groups have narrowed substantially and access has expanded for all groups.<sup>184</sup> Box 3.9 highlights the dramatic impact of these changes on maternal mortality rates. These achievements have been bolstered by significant investments in health infrastructure and service delivery, heavily supported by international donors.<sup>185</sup> A performance-based financing system rewards service providers for better patient follow-up. Improved indicators and monitoring systems track progress in health outcomes, including, for example, the proportion of women delivering at health facilities.<sup>186</sup>

#### Rwanda's rapid decline in maternal mortality

In 2013, sub-Saharan African countries accounted for an estimated 62 per cent of maternal deaths worldwide. Most of the complications responsible for women's deaths during pregnancy and childbirth can be prevented by enhancing access to family planning, effective antenatal care and skilled birth attendance, including emergency obstetric care. However, take-up of these services is hampered by lack of information, inaccessible facilities and prohibitive costs. And shortcomings in the quality of care result in failures to diagnose and treat pregnancy-related complications.

Rwanda's experience shows that these barriers can be overcome. Following the 1994 genocide, it was among the poorest countries in the world, its health system lay in ruins and maternal mortality rates were well above the regional average. Yet, as shown in Figure 3.8, Rwanda has reduced the number of maternal deaths faster than most other countries in sub-Saharan Africa, from 1,400 deaths per 100,000 live births in 1990 to 310 in 2013. Along with Cabo Verde, Eritrea and Equatorial Guinea, Rwanda is one of only four countries in the region that are on track towards meeting the Millennium Development Goal (MDG) target of reducing maternal mortality by three quarters between 1990 and 2015. 188

Figure 3.8

Trends in the maternal mortality ratio: Rwanda and sub-Saharan Africa regional average, 1990-2013

—> Maternal mortality in Rwanda has declined faster than the regional average



Source: WHO et al. 2014

A combination of measures lies behind this impressive progress:189

- The rapid roll out of health insurance removed financial barriers to accessing services, in particular for ambulance transfers to higher-level facilities for emergency interventions
- The nationwide expansion of adequately equipped public health centres with decentralized management allows for performance-based financing
- Well-trained community health workers (CHWs) provide antenatal care and delivery services in health centres as well as promoting hygiene, health insurance and family planning
- New mobile technologies help CHWs track pregnancies and enable a quick response to pregnancyrelated complications and referral for emergency obstetric care if needed
- CHWs and other health-care professionals are given incentives to meet maternal and child health targets and provide quality care, with regular visits to monitor compliance
- Participatory processes at the local level, which provide a mechanism to feedback problems and lessons into policy, are essential to enhancing accountability in the health system as a whole.

Overall, universal health coverage is an important step in the right direction and one from which women can benefit. But the experiences of Rwanda and Thailand demonstrate that in order to be effective, significant subsidies from general taxation or international aid are required to make up for the limited contributory capacity among low-income women and men. In both cases, the impressive improvements in health outcomes, particularly for women, are also the result of longer-term investments in decentralized health services and the development of administrative capacity to manage these effectively. This suggests that contributory social or community insurance schemes may not be the most effective way to achieve affordable access to health care, particularly in low-income countries where the amount of contributions that can be extracted from informal workers and other low-income groups is usually low.<sup>190</sup> Instead, resources could be invested directly in the extension and operation of public health facilities with the aim of building national health systems that are free at the point of service delivery.

#### Towards gender-responsive service delivery

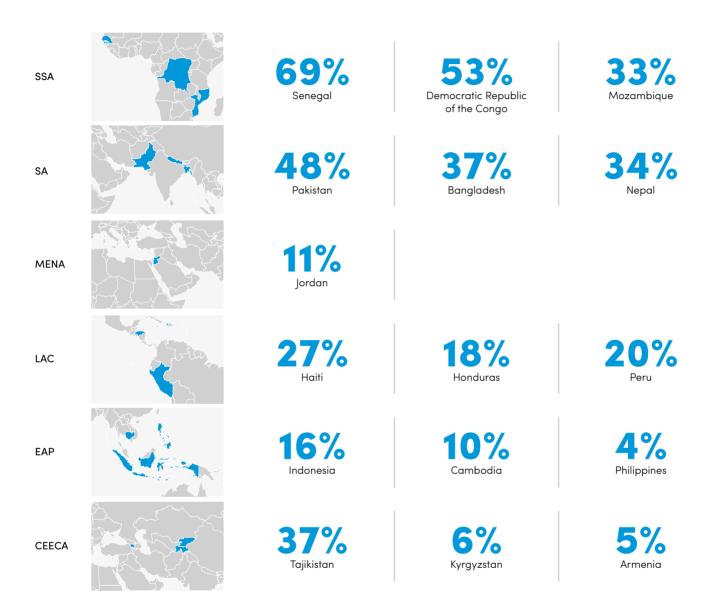
Affordability is not the only barrier to equitable access to health care for women and girls. Gender-based differences and structural inequalities—including those resulting from stigma, stereotypes and violence—also need to be addressed at the service delivery level. Gender norms and biases shape how women perceive their own health and influence whether and how they can act on their own health needs. At the household level, women's health problems may be neglected because of the relatively low value attached to their lives, and resources for health care may be allocated preferentially to male household members. 192

Women also often need to obtain consent from family members to seek medical care. Figure 3.9 shows that, across a range of countries, a significant proportion of women do not decide independently on their health care—more than two thirds of women in Senegal, for example.

Figure 3.9

Proportion of women who say they do not make the final decision on their own health care, 2010-2013

—> In many countries, women's autonomy in relation to seeking health care is constrained



Source: ICF International 2015.

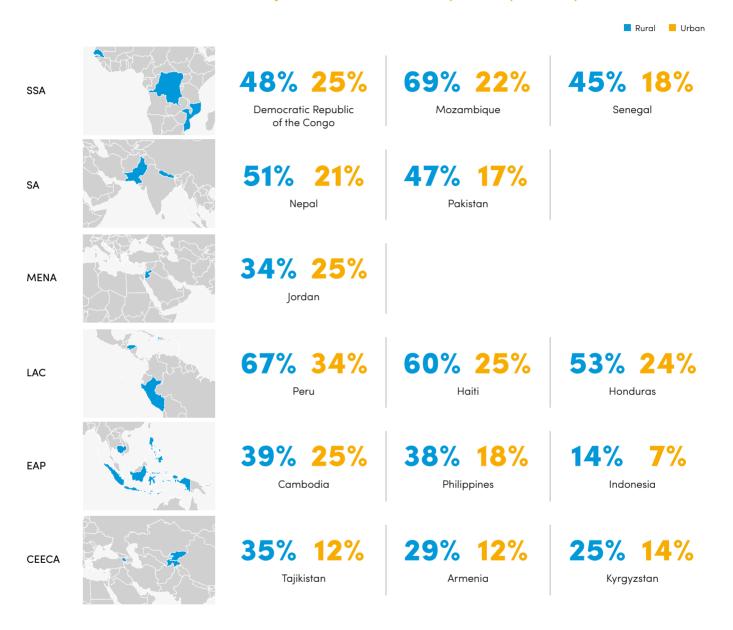
Note: Data refer to the most recent available during the period specified. The data included in this figure captures the percentage of women who reported not having a final say alone or jointly (with husband/partner or other person) in their own health care. Regions are as follows: CEECA (Central and Eastern Europe and Central Asia); Developed (Developed Regions); EAP (East Asia and the Pacific); LAC (Latin America and the Caribbean); MENA (Middle East and North Africa); SA (South Asia); SSA (sub-Saharan Africa). See UN Women's regional groupings for the list of countries and territories included in each region in Annex 7.

Women's access to health services may also be affected by the location, opening hours and staffing of health services. As Figure 3.10 shows, where services are far away, women may face transportation costs or safety risks that prevent them from seeking care, particularly if they live in rural areas. In some communities, women's ability to move freely in public spaces is restricted, making it difficult for them to attend medical facilities outside their homes or to receive confidential medical advice.

Figure 3.10

Percentage of women who reported difficulties in accessing health care because of the distance to health facility, by location, 2010–2014

→ Distant health care services are a major barrier to access for many women, particularly those in rural areas



Source: ICF International 2015.

Note: Data refer to the most recent available during the period specified. The data included in the figure captures the percentage of women who reported distance to the health facility as a problem in answering a question in the DHS on factors limiting access to health care (see note to Figure 3.7).

Finally, women may be reluctant to consult doctors of the opposite sex or be culturally discouraged from doing so. In such cases, lack of female health staff constitutes a significant access barrier. In the Plurinational State of Bolivia,

Ethiopia, Maldives, Peru, São Tomé and Príncipe and Timor-Leste, for example, half or more of the women reporting difficulties in accessing health care cite concerns over the availability of a female health provider.<sup>193</sup>

#### Breaking down institutional barriers

Different measures can be taken to overcome these barriers. Multi-purpose clinics that integrate services—for example, sexual and reproductive health services alongside paediatric care—can save time for women who are in charge of children or other dependents. This increases the likelihood that women will seek advice or treatment for their own health problems. 194 Upgrading village—level health centres, training community—based health workers for home visits and setting up systems for reliable emergency transport can make an important difference for women in rural areas, as the experience of Rwanda shows (see Box 3.9).

Outreach services can improve access, privacy and confidentiality for women who experience limits on their mobility or on their interaction with male care providers. In Pakistan, for example, the Lady Health Workers (LHW) programme provides door-to-door health services mainly for rural women who are unable to visit health facilities. Established in 1993, the programme has trained more than 100,000 women as community health workers (CHWs) who provide information, basic services and access to further care. The programme has been effective in improving maternal and child health care, including antenatal services and skilled assistance at birth. Positive outcomes include increased child immunization rates and greater uptake of contraceptives.<sup>195</sup> The LHW programme has also strengthened the skills and capacities as well as income-earning opportunities of the women who are trained as CHWs. In a context where employment options for women are very limited, this has enhanced women's status within their communities and households.196

# Addressing stereotypes, stigma and violence

Professional, respectful and non-abusive patient-provider relations are an important aspect of quality health care broadly and of gender-responsive service delivery specifically. For example, aggressive treatment of women during labour by overworked and underpaid health staff has been documented in maternity wards in Latin America and the Caribbean and sub-Saharan Africa.<sup>197</sup> Action is needed to combat stigma,

discrimination and abuse against women and girls who are seeking care.

The redesign of medical curricula and the provision of on-the-job training can address such problems and also enhance understanding among health providers of how gender norms and roles affect women's health. Domestic violence is a case in point. Health-care providers have a critical role to play in detecting abuse and in caring for women who experience violence. Yet, without proper training and clear screening protocols or referral mechanisms, health personnel are often unable to identify and adequately support victims. They may also fail to respond in the face of obvious signs or even blame women victims, particularly in societies where violence against women is condoned.

In the Dominican Republic, Profamilia, an affiliate of the International Planned Parenthood Federation, developed a comprehensive model for addressing this issue within its network of clinics. 199 The organization began training all clinic staff. developed a standard process for screening clients and created on-site spaces for psychological and legal counselling. Internal evaluations show that the programme changed the perception of service providers towards domestic violence, leading to a dramatic drop in the tendency to blame the victim. The experiences of women seeking care in their clinics also improved. Progress has also been made in the Pacific, where recent prevalence studies have detected high levels of violence against women (see Box 3.10).

Women's organizations have often been at the forefront of uncovering and denouncing service delivery failures in health care, spurring important reforms. The mobilization of poor and marginalized women against low-quality maternal health services in Uttar Pradesh (India), for example, ushered in tangible improvements, including a reduction in demands for informal payments.<sup>200</sup> In Peru, feminist lawyers and women's rights organizations worked together to uncover mass sterilization campaigns that systematically targeted indigenous women in poor, rural communities, as part of a broader family planning programme. Their advocacy spurred an investigation by the national human rights

## **BOX 3.10**

#### Addressing violence against women through the health system: The case of Kiribati

Recent research on the prevalence of violence against women in the Pacific has been critical to spurring policy change, including in the health system. Prevalence studies from the Pacific Islands, supported by the United Nations Population Fund (UNFPA), the Secretariat of the Pacific Community and the Governments of Australia and New Zealand, show that in 5 out of 10 countries for which data are available, intimate partner violence affects more than one out of two women. At 68 per cent, Kiribati has the highest rates of intimate partner violence in the region. In addition, 11 per cent of Kiribati women aged 15–49 reported physical violence by men other than their partners, most commonly by male family members including fathers or stepfathers, and 10 per cent reported having experienced non-partner sexual violence. The detrimental impacts of violence on women's physical, sexual and mental health are well documented, including unwanted pregnancies, unsafe abortions, miscarriages, sexually transmitted diseases, emotional distress and thoughts of suicide.

In response, the Government of Kiribati has started to integrate the issue of violence against women into sexual and reproductive health programming by, for example, setting up a Women's and Children's Health facility in South Tarawa—close to a referral hospital and a shelter—that will support referral between psycho-social support, legal aid and health care. Gender-based violence coordinators have been put in place in the Ministry of Health and the Ministry of Women, Youth and Social Affairs to support health promotion to outer islands, capacity building and improved availability of emergency contraceptives. Health providers have been trained, with support from UNFPA and the Auckland University of Technology, to follow a women-centred approach, allowing survivors to speak, finding solutions that they feel are safe for them and connecting them with other services. Special measures have been put in place to reach adolescents through community outreach, peer education and comprehensive sexuality education programmes. Improvements in health information systems, including standardized procedures for monthly reporting and for the assessment and management of violence against women, will help track progress.<sup>201</sup>

commission that eventually led to the programme's reform.<sup>202</sup> These and similar efforts pave the way for the wider transformation of health services to enable women's enjoyment of their right to health.

It is important to note, however, that the barriers to women and girls' equal enjoyment of the right to health cannot be dismantled by the health system alone. For adolescent girls to realize their sexual and reproductive rights, for example, sex education in schools can be just as essential as access to confidential counselling and affordable contraception in health centres.<sup>203</sup> Substantive

equality in health requires broader changes in social norms and gender power relations as well as enabling policies that enhance women's and girls' rights and status.

#### Recommendations

The transformation of health systems towards the achievement of substantive equality for women requires financial, geographical and social access barriers for women and girls to be removed and their health needs to be addressed head-on. In line with the social protection floor, national health systems that provide universal, affordable health

care for all are the best way to ensure affordability and can be built gradually. To eliminate all barriers for women and girls, health systems need to:

- Remove out-of-pocket payments and replace them with different financing mechanisms
- Gradually move towards universal coverage that is affordable for all through national health systems or the effective combination of insurance contributions and public funding
- Provide a basic level of care free of charge to all, independent of labour market and family status; at a minimum, sexual and reproductive health services should be available and affordable for all women and girls
- Invest in health service delivery, including in basic infrastructure, staff and essential medicines, to make universal coverage effective on the ground
- Upgrade village-level health centres, train community-based health workers for home visits and set up systems for reliable emergency transport to better reach women in rural areas
- Train health staff in women's rights and in the delivery of women-centred services
- Institutionalize mechanisms to enhance the accountability of service providers to women and girls, including effective monitoring and incentive systems, to make health services more gender-responsive.

#### **CARE SERVICES**

Care for dependent people—children, people with disabilities, the frail elderly, the chronically ill and others who need assistance in daily living—is intimately connected with health and other social services. This connection is particularly visible in the case of care for people with HIV and AIDS. Family and community caregivers in Kenya, Uganda, Zimbabwe and other countries in sub-Saharan Africa, for example, have been vocal in

their demands for better health services, including access to anti-retroviral therapy, as well as for greater recognition and support of their unpaid caregiving (see story: A seat at the table).

#### The right to care and to be cared for

The international human rights framework has little to say on the right to care. Children's right to care is explicitly recognized in the Convention on the Rights of the Child, 204 for example, but there is little clarity on how this right is to be realized in ways that are equitable and do not infringe on women's rights to an adequate standard of living, work, rest and so forth. The tendency has been to assume that mothers or other female family members are available to meet the care needs of children and other dependants on an unpaid basis.

Feminists have long proposed that the rights to give and receive care should be recognized as human rights.<sup>205</sup> More recently, interest in unpaid care and domestic work and its implications for women's human rights has also been growing within the United Nations system. In her landmark report on unpaid care and domestic work, poverty and human rights, then United Nations Special Rapporteur on extreme poverty and human rights, Magdalena Sepúlveda, argued that 'heavy and unequal care responsibilities are a major barrier to gender equality and to women's equal enjoyment of human rights, and, in many cases, condemn women to poverty. Therefore, the failure of States to adequately provide, fund, support and regulate care contradicts their human rights obligations, by creating and exacerbating inequalities and threatening women's rights enjoyment.'206

Against this backdrop, available, accessible and affordable care services have a double role to play. On the one hand, these services can promote the autonomy, rights and capabilities of those who need care and support. This has been a long-standing demand of disability rights movements, for example. These movements have also denounced the fact that social services are often provided in ways that curtail rights by restricting the autonomy and preventing the full participation

of people with disabilities in their communities. People with disabilities are subjected to degrading procedures and confinement in institutions, often with high rates of abuse. Activists have also directly challenged the notion of care itself as disempowering and objectifying of people with disabilities, especially if it is conceived of as a oneway flow of giving and receiving (see Box 3.11).

## **BOX 3.11**

#### Care and the rights of people with disabilities

Research and advocacy on care have focused primarily on the rights and needs of caregivers, both paid and unpaid. They have highlighted the emotional and financial costs of caring and constructed a comprehensive policy agenda around greater recognition and material support for carers in terms of time, money and services.<sup>207</sup> The rights and needs of care receivers, in contrast, have received relatively little attention in debates around care.<sup>208</sup> The disability movement has forcefully exposed this bias.

People with disabilities have broadened the policy agenda on care by identifying themselves as subjects of rights, not objects of care.<sup>209</sup> Furthermore, they have drawn attention to the fact that people with disabilities are often caregivers themselves.<sup>210</sup> In the fight for their human rights, people with disabilities have emphasized the importance of empowerment, autonomy and self-determination both in their lives and in how their support needs are met.<sup>211</sup>

These challenges may seem to pit the rights of caregivers against those of care receivers. In fact, however, both constituencies share common histories, goals and interests. Both have struggled against oppression, inequality and discrimination. Both suffer from a lack of entitlements and social support systems that would protect them against impoverishment and exploitation.<sup>212</sup> While each side has its specific concerns, there is a common agenda to be built around recognition and resources.

For example, transformations in the physical and social infrastructure, by providing better and more accessible transport options, enhance the autonomy of people with disabilities while at the same time reducing the demands on those who support them. Alliances must be forged between the disability rights movement and organized caregivers around common demands for affordable, accessible and adequate services and infrastructure to work towards 'a fulfilling life both for the carer and the cared-for.'

On the other hand, care services can reduce the time constraints faced by those—especially women—who perform the bulk of unpaid care and domestic work on a day-to-day basis. As such, they play a pivotal role in promoting substantive equality for women. The availability of care services can help redress women's socio-economic disadvantage by enhancing their ability to engage in paid work. Care services also contribute to the transformation of gender stereotypes by allowing women to move out of the home and into the public domain. In doing so, they can enable women's enjoyment of a range of

rights, including the rights to work, education, health and participation.

In order to play these roles, care services must be affordable, accessible, of appropriate quality and respectful of the rights and dignity of both caregivers and care receivers.<sup>214</sup> These conditions are far from being met at present.

#### Early childhood education and care

In most countries care services are still scarce, and where they exist their coverage and quality is often

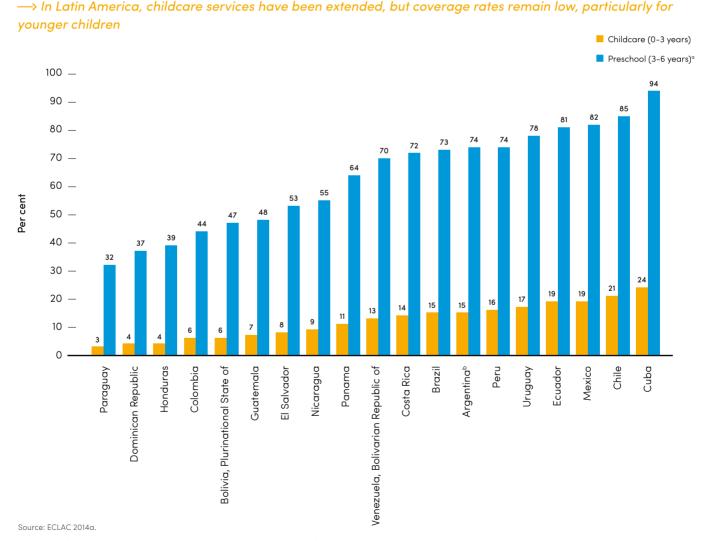
uneven. Data on early childhood education and care (ECEC) services illustrate this point. Across OECD countries, for example, coverage of ECEC services for children aged 0–2 years, when the care burden on women is largest, lags far behind coverage for children aged 3–5 years. Coverage for 3–5-year-olds is above 70 per cent in most OECD countries and close to universal in some, whilst average coverage for 0–2-year-olds is only about 33 per cent, with important variations across countries. Coverage is particularly low among Eastern European countries, where public support for family-friendly policies declined significantly with the transition from state socialism to a market economy. Meanwhile, the Nordic countries, the

Netherlands and France, Malta and the Republic of Korea achieve high levels of coverage among the under-3s.

In addition, care services for under-3s are rarely provided free of charge and costs vary as widely as coverage rates. In OECD countries, the average cost of full-time care for 2-year-old children is just over 16 per cent of average earnings, but this ranges from less than 5 per cent in Greece to over 30 per cent in Switzerland. The high cost of childcare may restrict women's ability to work outside the home or force parents to opt for informal care arrangements, which offer varying levels of quality and are often dependent on relatively low-paid female workers.<sup>217</sup>

Figure 3.11

Net enrolment rates in pre-school and childcare, in Latin America and the Caribbean, 2012



Note: Data refer to the most recent available. a. For pre-school education net enrolment was estimated based on linear models using household surveys in countries with available information. The age groups vary depending on the official school starting age of each country. b. Urban areas only

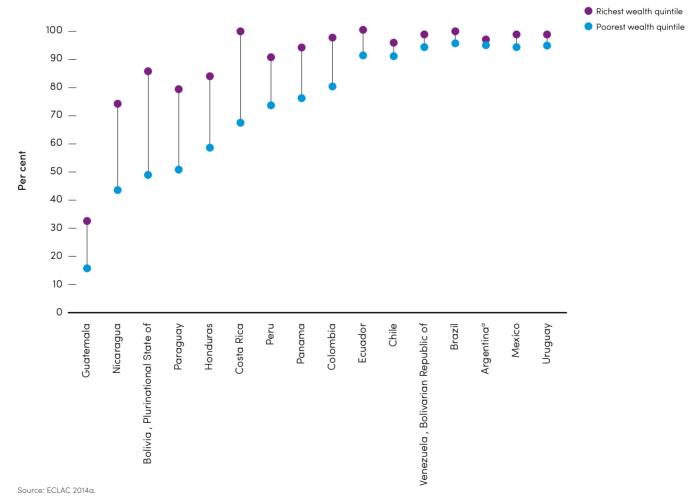
Public investment in ECEC services has been gaining ground on the policy agenda of both developed and developing countries. In Europe, there has been a gradual shift in spending over the last 15 years away from child-related financial transfers in favour of ECEC services, along with greater efforts to direct expenditure towards younger children.<sup>218</sup> Even countries such as Germany and the Netherlands—often considered strongholds of traditional family policies—have made significant investments in the expansion of childcare services for under-3s.<sup>219</sup>

East Asia and the Pacific as well as Latin America and the Caribbean have also seen significant progress in the expansion of ECEC services. Pre–primary enrolment for children in these two regions jumped by 30 and 21 percentage points, respectively, between 1999 and 2012.<sup>220</sup> Figures 3.11 and 3.12 show, however, that in Latin America and the Caribbean, where more detailed data are available, average coverage for under–3s remains at very low levels and inequalities across income groups are significant. Some countries in the region have made important strides to scale up ECEC services and also succeeded in reducing income–based inequalities in access to these services, as discussed further below. Argentina, Brazil, Chile, Mexico and Uruguay have invested in provision both at the preschool (3–6 years) and day-care (0–3 years) levels.<sup>221</sup>

Figure 3.12

Pre-school attendance rates by income quintile in Latin American countries, 2006–2012

→ In Latin America, children from higher income households are more likely to be in pre-school than children from lower income households



Note: Data refer to the most recent available during the period specified. a. Urban areas only

# Balancing educational and childcare needs

In many developed countries as well as in Latin America, preschool and day-care services have developed in parallel.<sup>222</sup> The educational model of preschool services holds that children need access to schooling before reaching the age of compulsory education. This model tends to be guite universalist, that is, concerned about the early education of all children. However, it is not necessarily in tune with the needs of working parents. Indeed, preschool services often run only part-time programmes. Daycare provision, by contrast, is based on a workfamily conciliation model aimed at enabling parents to work outside the home and protect their offspring while they do so. However, unlike preschool services, which are offered to all children, this type of provision has tended to be more targeted, focusing on children from lowincome or vulnerable households.

Recent efforts to expand ECEC services in Chile and Mexico illustrate this split. In Mexico, preschool services for 3-5-year-old children are integrated into the broader educational system, with preschool enrolment mandatory for this age group since 2002. This strategy, which has also been pursued in Argentina, has helped raise attendance and reduce coverage gaps between high- and low-income groups. However, reflecting their educational mission, most preschools run only half-day programmes, limiting the extent to which they can free working parents from their childcare responsibilities. Access to formal, full-time day care, especially for younger children, has been largely restricted to women in formal employment.<sup>223</sup>

To remedy this shortcoming, in 2007 the Mexican Government launched the Federal Day-Care Programme for Working Mothers (*Programa de Guarderías y Estancias Infantiles para Apoyar a Madres Trabajadoras*). This programme promotes the creation of home- or community-based day-care centres for children from low-income households, where parents have no access to other day-care services. The *Hogares* 

Comunitarios in Colombia and Guatemala follow a similar approach.<sup>224</sup> In Mexico, parents are supported through a voucher system that reduces user fees on a sliding scale based on household income. The achievements in terms of expanded coverage have been remarkable. The programme now constitutes the single most important source of day care for children under the age of 4, running 84 per cent of day-care centres in the country and absorbing 56 per cent of total enrolment for that age group.

The programme is an important step towards universal access to childcare services. However, there are concerns over the quality of services. The programme has a significantly lower budget than services available to formal workers who contribute to social security, and there are lower requirements in terms of staff educational credentials and basic infrastructure. The quality of jobs that have been created is also questionable. Paid caregivers and their assistants are self-employed and thus lack access to social protection. Caregivers have complained about the low level of subsidies, suggesting that it is difficult to both comply with programme delivery requirements and earn a decent wage.<sup>225</sup>

Chile has also made progress in terms of equalizing access to childcare services, especially since 2006. In contrast to Mexico, day-care services were expanded by increasing the availability of tax-financed public services for 0-3-year-old children from lower-income households. As a result, coverage increased from 17 per cent in 2006 to 26 per cent in 2011 and the gap in access to these services between socio-economic groups has also decreased.<sup>226</sup> In addition, efforts have been made to provide services in ways that meet the needs of working mothers by ensuring that the majority of newly created childcare centres offer full-day and extended schedules. Yet, in common with Mexico, day-care services for under-3s are followed by a preschool system for 4- and 5-year-old children that offers largely part-time programmes and operates on a school year calendar, with extensive holidays.

#### Care of dependent adults

As shown above, ageing represents a growing challenge for the provision of income security through adequate pension schemes. It also creates new requirements for care. Some developed countries, including Denmark, Norway and Sweden, provide tax-financed long-term care services for the elderly, while both Japan (since 2000) and the Republic of Korea (2008) have introduced long-term care insurance following the example of Germany (1995). Through these systems, older people have access to a range of services depending on the intensity of their care needs, including ambulant and home-based care as well as institutionally based day care and residential and nursing homes.<sup>227</sup>

In general, however, policy responses to the care needs of dependent adults—including frail elderly people and people with disabilities—have been gaining ground more slowly than those responding to the needs for childcare, even in developed countries. Public expenditure on elderly care remains low.<sup>228</sup> Families, friends, neighbours and community networks provide the bulk of long-term care, with women assuming most of the related unpaid work.<sup>229</sup>

Meanwhile, in middle- and lower-income countries, services for the frail elderly and other care-

dependent adults remain very limited. In Myanmar, Thailand and Viet Nam, for example, governments have supported non-governmental organizations in the recruitment and training of volunteer caregivers and the creation of self-help groups as a way to manage the rising share of older people who require assistance.<sup>230</sup> In other countries, such as China and Singapore, legislation has been put in place to stipulate the obligation of adult children to provide care for their elderly parents by threat of jail or fines.<sup>231</sup> In both cases, state commitment in terms of funding and service delivery is minimal. As a result, there are few alternatives to unpaid family care, which can have enormous economic and psychological costs for women.

A recent survey of long-term care arrangements in China, Mexico, Nigeria and Peru found that the principal caregivers of care-dependent older people with dementia were mostly women—daughters or daughters-in-law as well as spouses—and that many of them had cut back on paid work in order to provide unpaid care and domestic (see Table 3.3).<sup>232</sup> As in high-income countries, unpaid caregiving was associated with significant psychological strain.<sup>233</sup> With the exception of households in Beijing and Lima, few could afford to hire paid caregivers to ease the burden.

Table 3.3

Care arrangements for older people in China, Mexico, Nigeria and Peru

	Peru		Mexico		China		Nigeria
	Urban	Rural	Urban	Rural	Urban	Rural	•
Principal caregiver is female	86%	89%	83%	82%	67%	50%	n/d
Principal caregiver has cut back on paid work to care	16%	23%	25%	37%	4%	48%	39%
Paid caregiver	33%	8%	4%	1%	45%	2%	2%

Source: Based on Mayston et al. 2012, Table 1.

#### Towards an integrated response: Care and the definition of national social protection floors

Care services are crucial for the achievement of substantive equality for women and girls. In order to address the rights of caregivers and care receivers comprehensively, however, a combination of investments are required: in basic social infrastructure, from water and sanitation to public transport systems; in social services, from primary health care to school feeding programmes; and in social transfers, from disability benefits to paid parental leave. This should also be kept in mind in the design of national social protection floors. Setting priorities for investment in social protection should include a thorough assessment of the needs of caregivers and care receivers to make sure that policies contribute to the recognition, reduction and redistribution of unpaid care and domestic work.

The combination of transfers and services that will best respond to this goal depends on the national context. Low-income countries with serious deficits in basic social services might choose initially to focus on expanding access to safe drinking water, particularly in rural areas, to reduce the demands on women and girls' time and energy. Middle- and high-income countries, on the other hand, might place greater emphasis on work-family conciliation policies, including parental leave and child and elderly care services. In both cases, priorities for social protection should be determined through open dialogue, involving all stakeholders, and with the active participation of women.

Uruguay has pioneered such a process with the creation of a National Care System (Sistema Nacional de Cuidados) in 2011. Starting in 2007, the Government engaged in extensive civil society consultations in order to redesign its social protection framework. Women's rights advocates have actively participated in this process, placing care squarely onto the government agenda (see Box 3.12). The ensuing National Care System is explicitly framed around gender equality and the human rights of caregivers, both paid and unpaid, as well as care receivers, including children, older people and people with disabilities.

## **BOX 3.12**

#### Towards a national care system in Uruguay: The role of women's agency

The combined actions of women's organizations, female legislators and feminist academics have been central in placing care on the public and political agenda in Uruguay. A network of women's organizations—the *Red de Género y Familia*—and feminist academics began collaborating in the mid-2000s. Together, they forged a common understanding of care from the point of view of gender equality and human rights, collected data, analysed existing policy frameworks and identified coverage gaps. The results of two time-use surveys, conducted by the National Statistical Institute, the National Women's Agency and UN Women, provided powerful evidence on the unequal distribution of unpaid care and domestic work between women and men. They also highlighted other inequalities in access to care based on income and life course stage. 235

In 2008, the *Red de Género y Familia* organized roundtable discussions in order to bring government officials, civil society organizations and care service providers together to discuss these issues. The sessions brought the insufficient and fragmented nature of existing care services to the fore, giving rise to the idea of an integrated national care system. Female members of the ruling left-wing party *Frente Amplio* successfully placed this idea on the political agenda, such that the *Frente Amplio*'s re-election platform for 2010–2014 included the promise to create a national care system. After the *Frente* regained power, the Government organized 22 debates across the country to ensure broad participation in defining the new system, including by women's organizations, pensioners, caregivers and their families, programme administrators, service providers and regional and local authorities. The Cabinet approved the ensuing proposal for the National Care System in 2011.

The proposal is ambitious and explicitly rights-based, with reference to international and regional conventions and agreements. It is universal in thrust, starting with the most disadvantaged and foreseeing the progressive expansion of benefits and services. Caregivers, both paid and unpaid, were identified as a key target group for government support alongside three groups of care receivers: preschool children, the elderly and people with disabilities. Measures have been proposed to improve the working conditions and wages of paid care workers and increasing support for unpaid family caregivers. There is also a commitment to promote a more equal sharing of care responsibilities between women and men, including through awareness-raising campaigns as well as special incentives for hiring male care service staff.<sup>236</sup>

These achievements notwithstanding, the actual implementation of the system's components has been slow. One of the key challenges is to place the system on a secure financial footing. In parallel, strategic planning processes need to be scaled up in order to ensure implementation, including concrete goals, timelines and budgets as well as a clear definition of institutional leadership for different components of the system. To achieve these outcomes, civil society coalitions need to keep up the pressure and ensure that care remains high on the political agenda.

#### **Recommendations**

Care services are an essential component of social service provision and a powerful tool for promoting substantive equality for women. They support women to access better employment opportunities and reduce social and intergenerational inequalities by making extrafamilial care available and affordable for lower-income and disadvantaged households. In order to reap the 'double dividend' in terms of women's economic empowerment and child health and education, the ways in which services are delivered is fundamental. Priorities include:

- Improve the reach and quality of care services for both children and care-dependent adults
- Develop comprehensive national care strategies through participatory processes, with implementation aiming at the progressive expansion of services and entitlements
- Consider making preschool education compulsory and invest in the provision of public childcare services to reduce access gaps in the context of high income inequalities
- Make early childhood education and care services compatible with the needs of working parents and improve quality standards through curricular development and the professionalization of caregivers
- Include assessment of and response to care needs, including those of older people and people with disabilities, in the development of national social protection floors, selecting the best combination of transfers and services for the national context
- In low-income countries, introduce or expand school feeding programmes as well as investments in water and sanitation to alleviate the burden on unpaid caregivers.

#### WATER AND SANITATION

In 2010 the United Nations General Assembly finally recognized the right to safe drinking water and sanitation as a fundamental human right (see Box 3.1).<sup>237</sup> However, despite significant progress since the early 1990s, close to a billion people in 2012 were still without access to an 'improved' water source, defined by the World Health Organization (WHO) as water from a protected well, protected spring, collected rainwater or tap.<sup>238</sup> Oceania and sub-Saharan Africa have the highest proportion of people who rely on unsafe water sources, including surface water from rivers, streams or ponds as well as unprotected open wells.239 Across the developing world, urban access to improved water is higher than rural access and high-income groups have significantly better access than low-income groups. In Sierra Leone, for example, 87 per cent of urban households have access to drinking water compared to 35 per cent of rural households.<sup>240</sup> Even in urban areas, however, the reliability, quality and affordability of access for the poorest households are often insecure.241

Similarly, over 2.5 billion people still have no access to improved sanitation facilities such as flush toilets, composting toilets or ventilated improved pits. 242 Of these, 700 million use shared facilities, which pose particular problems for women and girls due to their lack of privacy and safety. As with water, poorer and rural households are much less likely than wealthier and urban households to have access to improved sanitation. In sub-Saharan Africa, for example, 73 per cent of households from the richest fifth of the population have access to improved sanitation compared to 15 per cent of households from the poorest fifth. 243 Globally, open defecation remains the norm for over 1 billion mainly rural people. 244

Even when improved water and sanitation are available in or near the dwelling, inequalities within households can affect women's ability to use them. For instance, the Special Rapporteur on the human right to safe drinking water and sanitation, Catarina de Albuquerque, reported that in her mission to Senegal in 2012 she visited families 'where the water connection tap was closed with a padlock in order to control consumption. Women and children complained about the lack of water for personal hygiene and housekeeping; in some cases, the key to the lock was held by the male head of the household' 245

Realizing women's rights to water and sanitation requires attention to decisions about who gets water for which purposes, who gets access to sanitation and how wastewater from sanitation is treated and disposed of, all of which reflect power dynamics and political prioritization. Existing data are insufficient to give a full picture of these issues. Most information about water and sanitation is gathered through household surveys, which do not disaggregate based on sex for most issues. This can mask intra-household inequalities.<sup>246</sup> The Special Rapporteur has suggested that household surveys should be amended to capture these inequalities 'by focusing on the actual use of water, sanitation and hygiene by all individuals within a household'. She has also urged for specific efforts to measure 'the ability of all women and adolescent girls to manage menstruation hygienically and with dignity'.<sup>247</sup> Collecting data on the actual use of water and sanitation facilities at public places, such as schools and hospitals, is also crucial for building a better understanding of whether women and girls are able to enjoy this right.

## Inadequate access to water and sanitation jeopardizes women's health

Apart from constituting a human rights violation in itself, the lack of adequate water and sanitation indirectly limits women's enjoyment of range of other rights, such as those to education and health and to live free from violence. One of the major obstacles to girls' education in developing countries, for example, is the lack of sanitation facilities that allow adolescent girls to deal with menstruation.

Ill health caused by the lack of adequate water and sanitation increases the need to care for sick family members, a responsibility that falls primarily on women and girls. Women are also susceptible to greater health risks from certain water and sanitation-related diseases because of their caring role. For instance, trachoma, an infectious eye disease that can lead to blindness, spreads easily in overcrowded conditions and where there is a lack of safe water and sanitation.<sup>248</sup> The disease affects 2.2 million people worldwide. Women have been shown to be 1.8 times more likely than men to be infected because, as primary carers for the sick, they are more likely to be in close contact with infected individuals.<sup>249</sup>

Menstruation, pregnancy and pregnancy-related conditions, as well as taboos and stigmas surrounding these, mean that safe water and adequate sanitation facilities are particularly important for women. During labour and childbirth, a hygienic environment, including safe water and sanitation, is paramount for the survival and health of both mother and child. Obstetric fistula—a pregnancy-related complication affecting 2 million women in Africa and Asia—leads to incontinence and in turn to social stigmatization as well as severe health problems. Lack of access to water and sanitation reinforces the stigma against women, who need to wash and bathe frequently. 251

Meanwhile, latrines continue to be constructed without facilities or spaces for women to wash themselves and use their sanitary method of choice, and they frequently provide no means for disposal of sanitary products. In addition, sanitary napkins are often unavailable or unaffordable because they are not considered essential commodities within health systems and may have to be imported. In their absence, women and girls are often forced to use unhygienic sanitary methods, such as rags, dirt, ash or newspaper.

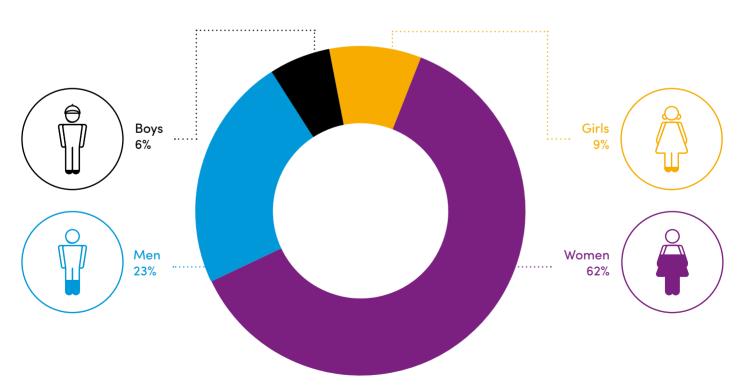
Women generally place higher priority than men on having a toilet in the home and require more privacy in order to attend to their needs. However, they rarely have the control over household resources that would enable them to make the decision to invest in a toilet. Where there are no sanitation facilities, women and girls will often only relieve themselves under the cover of darkness, seeking private spaces and potentially risking violence or attack by animals on the way.<sup>252</sup> Women and girls who use shared sanitation facilities in informal settlements may be exposed to a very real threat of violence.<sup>253</sup>

# Stigmatization can result in social exclusion from water and sanitation services

Even where water and sanitation services are available, stigma can result in entire groups being disadvantaged and excluded from access based on caste, race, ethnicity or gender.<sup>254</sup> In India, for example, Dalits are often not allowed to use taps and wells located in non-Dalit areas, and Dalit women are made to stand in separate queues near the bore well to fetch water after the non-Dalits have finished.<sup>255</sup> In Slovenia, the requirement of proof of ownership or authorized occupation for receiving municipal services has been a major barrier to Roma communities' access to water. Experience with waiving such requirements has been positive: all but three of the 38 Roma settlements in Prekmurje region, for example, have gained access to water and sanitation after removal of these conditions. By contrast, targeting vulnerable groups can further entrench stigmatization. Shower programmes for Roma children in some Eastern European

Figure 3.13

Percentage distribution of the water collection burden, in sub–Saharan African households without piped water on the premises, 2006–2009



Source: UN 2012

Note: Based on population-weighted averages from 25 countries in sub-Saharan Africa.

municipalities, for example, had 'the unintended effect of identifying them as being too "dirty" to receive education'. <sup>256</sup>

Stigma is often linked to perceptions of uncleanliness. This affects the rights of menstruating women and girls, women with obstetric fistula and women living with HIV, who may face seclusion, reduced mobility and restricted access to shared water and sanitation facilities. Societal silence and individual shame combine to keep women's and girls' water and sanitation needs, including for menstrual hygiene, invisible.

# Water collection puts a major strain on women and girls

In sub-Saharan Africa, only 55 per cent of households are within 15 minutes of a water source. Women and girls are the primary water carriers for their families, doing the fetching in over 70 per cent of households where water has to be fetched, as shown in Figure 3.13.<sup>257</sup> Where rural water sources are distant, women walk up to two hours to collect water. Where urban water is obtained from shared standpipes, they may wait in line for over an hour.<sup>258</sup> Survey data for 25 countries in the region indicate that women spend a combined total of 16 million hours per day collecting water.<sup>259</sup> Case studies from around the world show that waterrelated 'time poverty' translates into lost income for women and lost schooling for girls.<sup>260</sup> Fetching and carrying water also causes wear-and-tear to women's bodies, and high levels of mental stress may result when water rights are insecure.<sup>261</sup>

Increasing the availability, affordability and accessibility of water and sanitation provision is a priority for enhancing substantive equality because women are disproportionately burdened with poor health and unpaid care and domestic work in their absence. Conversely, enhanced access to water has been associated with increases in women's productive activities as well as children's school attendance.

A regular supply of water piped into the household is the ideal but is not the reality for most women and girls in low-income countries, especially in rural or marginalized

urban areas. A large proportion of the world's poor rely on a 'patchwork quilt of provision', 264 including water standpipes, water kiosks and delivery agents. These sources count as 'improved' but may still require women and girls to walk long distances or queue up for hours. It has therefore been suggested that, after 2015, one of the indicators for access to basic water should be the percentage of the population using an improved source with a total collection time of 30 minutes or less for a round trip including queuing. 265

Standpipes have also been found to charge prices several times higher than those associated with a network connection for low-income households in Benin, Kenya, Mali, Senegal and Uganda. <sup>266</sup> Water resellers often charge a much higher per unit price than public utilities. The further away from the household, the higher the price—even without considering opportunity costs that arise from travelling and waiting time, particularly for women and girls.

#### Regulating private sector participation in water and sanitation

Investing in water and sanitation for women and girls is not only a necessary step towards the fulfilment of international human rights commitments but also makes good economic sense. Overall, the benefits in terms of health and productivity gains exceed the costs of providing and maintaining water and sanitation services. <sup>267</sup> As is the case with other public goods, however, water and sanitation are unlikely to be delivered affordably, equitably and at scale by markets alone. They are hence clear candidates for public investment.

In low-income slums or other informal settlements, where initial capital investment and set-up costs are high and short-term returns on investment are low, the state may be the only actor willing and able to finance the expansion of services. <sup>268</sup> Community-based approaches—such as rainwater harvesting, treadle pumps or community-based total sanitation campaigns—are also unlikely to go to scale without state support. <sup>269</sup> Public involvement and regulation are necessary to ensure that water and sanitation services remain affordable and reflect the needs of marginalized groups. Even where network connections are available, hardware costs and connection and supply charges can present

formidable access barriers, particularly for lowincome households, and may require subsidies.

Private sector participation in water and sanitation provision has had mixed results for availability and affordability. There are cases of success in increasing access to water and sanitation through privatization. In Senegal, for example, the private company SdE (Sénégalaise des Eaux) expanded the number of connected households from 58 per cent to 87 per cent, with many of these being subsidized 'social' connections where the connection fee is waived and 20 cubic meters of water is provided every two months at a subsidized rate.<sup>270</sup> Meanwhile, the Government continues to support the installation and maintenance of infrastructure, particularly in rural areas.<sup>271</sup> However, there have also been spectacular failures in water privatization. In the early 2000s, for example, Argentina, the Plurinational State of Bolivia, Indonesia and the Philippines all terminated their concession agreements with private providers in response to public protest—often with women at the forefront or court disputes over tariff hikes.<sup>272</sup>

In any case, an effective regulatory framework is key to ensuring that services continue to be extended to underserved areas, are provided to all groups without discrimination and remain affordable for the whole population.

#### Ensuring access and affordability

A variety of approaches can be used to enhance affordability in networked water supply. These include waiving or subsidization of connection and supply charges, regulating tariffs and providing targeted subsidies to ease the financial burden on poor households.

In Cambodia, for example, the publicly owned Phnom Penh Water Supply Authority (PPWSA), set up in the 1990s, was particularly successful in providing water access to the urban poor. The company's pro-poor approach includes connection subsidies (up to 100 per cent), possibilities to pay in instalments for poorer households and a ban on disconnection. The cost of water is reportedly 25 times cheaper than before, while the service level has been maintained.<sup>273</sup> The company has also been proactive in seeking out households in need of financial assistance and raising awareness about the availability of subsidies.

In South Africa, the right to water is enshrined in the Constitution. To fulfil this right, public authorities use various strategies for the provision of free basic water and sanitation services. Each household is entitled to a supply of 6,000 litres of free, safe water per month, and ventilated improved pit latrines and flush toilets are being installed to replace bucket latrines in townships. However, the implementation of this policy has highlighted concerns about how minimum entitlements are defined (see Box 3.13).

#### **BOX 3.13**

#### Women claiming the right to water at South Africa's Constitutional Court

In 2009, the Constitutional Court of South Africa ruled on a case concerning access to water in Soweto, Johannesburg: Mazibuko and Others v. City of Johannesburg. The five complainants from an informal settlement, of whom four were women, were from households with between 3 and 20 people living in them. In line with South Africa's constitutional guarantee of the right to water, Johannesburg implemented the Free Basic Water policy to provide all households with at least 25 litres of water per day by installing prepaid meters that provide water up to a defined maximum (6 kilolitres per month). Beyond this, users were required to purchase credit to obtain water from the meters.

The complainants challenged the city's policy on various grounds. They argued that the amount of water provided free of charge was set too low and that it failed to consider household size. They also asserted that the policy did not consider the special needs of people who might require more water.

In the initial ruling, the lower court explicitly recognized the gender dimensions of access to water, finding that, since women and girls were disproportionately burdened with water-related chores, the policy indirectly discriminated based on sex.<sup>274</sup> Ultimately, however, the Constitutional Court found the city's policy to be reasonable and in line with its obligation to progressively realize the right to water—a position that was widely criticized by human rights activists.<sup>275</sup> Despite this setback, the case has spurred policy change. The Johannesburg municipality subsequently agreed to provide larger amounts of free water to extremely poor households and to address some of the shortcomings attributed to the use of prepaid water meters.<sup>276</sup>

#### Subsidising water use

Subsidies are a suitable affordability mechanism where a large share of the population is connected to a network. Chile, for example, has been operating a tax-financed water subsidy for low-income households since 1989. The subsidy covers between 25 per cent and 85 per cent of the cost of the first 20 cubic meters of water per month. In Colombia, a solidarity-based tariff scheme has been put in place whereby low-income households receive a graduated subsidy financed out of the higher tariffs paid by wealthier households.<sup>277</sup>

But where network access is limited, subsidies can exclude those who struggle the most in accessing affordable water. Subsidizing and regulating the water sources that are actually used by the poor—including standpipes and water kiosks—may be a better strategy in these contexts.<sup>278</sup> Kenya's overhaul of the water and sanitation sectors in the early 2000s, for example, was driven by a pro-poor approach and explicitly sought to enhance the right to safe drinking water.<sup>279</sup> Water kiosks are required to sell safe water at controlled affordable prices and offer alternative payment options for those who cannot afford a monthly bill. The new tariff guidelines also establish a maximum of 5 per cent of household expenditure on water and sanitation.

# Towards gender-responsive water and sanitation policies

Efforts to improve the availability and affordability of water and sanitation services must also take

women's specific water and sanitation needs into account and actively work towards strengthening the ability of women and girls to voice their concerns. This goes beyond providing a tap and a toilet in every home.

Women's participation at different levels is crucial for the development of gender-responsive and effective water and sanitation initiatives. Experiences from Ethiopia, India, Kenya, Nepal, Pakistan, South Africa and the United Republic of Tanzania suggest that placing women at the centre of water decisions leads to improved access, more cost-effective delivery and less corruption in water financing.<sup>280</sup> Women have also been essential to the success of community-led total sanitation (CLTS), a subsidy-free approach that encourages people to build their own toilets/latrines with local resources to stop open defecation. CLTS encourages women to take leadership roles, but it can also add to women's existing labour as it builds on traditional notions of women as the keepers of cleanliness and order in the family.<sup>281</sup>

If they are to advance substantive equality, water and sanitation programmes must consciously address stigma, stereotypes and violence related to the sanitary needs of women and girls. Awareness-raising and advocacy campaigns are one way to break taboos and to make such needs visible. Menstrual hygiene, for example, was a major theme in India's Nirmal Bharat Yatra—a nationwide sanitation campaign spearheaded by

the Geneva-based Water Supply and Sanitation Collaborative Council (WSSCC). The campaign travelled 2,000 kilometres across rural parts of the country in 2012, reaching over 12,000 women and girls with the message that menstruation is just as natural as hunger or sweating and that there is no need to be ashamed or afraid.<sup>282</sup>

Similarly, Plan International set out to address stereotypes in CLTS projects in West Africa. In Sierra Leone, for example, projects started with an assessment of attitudes related to gender stereotypes around sanitation. Based on the information gathered, awareness-raising sessions were organized to tackle attitudes concerning the work considered to be that of women and girls, such as cleaning latrines, washing clothes and dishes, sweeping, fetching water and cleaning and dressing children. According to the project documentation, these efforts have been successful in changing attitudes: for example, since the awareness-raising campaign, girls and boys do the sweeping and cleaning of latrines and facilities on a rotational basis.<sup>283</sup>

#### Recommendations

Investing in water and sanitation services is not only essential for the realization of the right to water. It also has the potential to unburden women and girls, enhance their physical safety and promote their

enjoyment of a range of other rights, including the rights to education, health, work, rest and leisure. Concrete steps to advance towards substantive equality in water and sanitation include:

- Extend water and sanitation services to underserved areas, particularly poor rural areas and low-income settlements in urban areas, as a matter of priority
- Ensure water is accessible on household premises or requires no more than 30 minutes collection time for a round trip including queuing
- Keep access to water and sanitation services affordable through effective government regulation, connection charge waivers, propoor tariffs and subsidies
- Design and deliver water and sanitation services with women and girls' needs in mind
- Raise awareness of taboo issues such as obstetric fistulae and menstrual hygiene, which can limit women and girl's access to services
- Increase opportunities for women users and women's organizations to participate in decision-making on and management of water and sanitation services.

#### **CONCLUSIONS**

Social policy is essential to advance towards substantive equality for women: it can reduce poverty and inequality, bolster women's income security and economic independence and contribute to the realization of a broad set of economic and social rights. But, as this chapter has shown, reforms and innovations are needed in the provision of social

transfers and social services to ensure that they reach women and girls and respond to their needs.

First, redressing women's socio-economic disadvantage requires an integrated response.

A combination of enabling social services and adequate social transfers is necessary to ensure that

women enjoy their rights to social security and to an adequate standard of living. Provision of adequate and affordable social services—in particular health, water and sanitation and care—is essential to reduce the demands on women of unpaid caregiving and domestic work and thus increase their likelihood of gaining access to an education or an income of their own.

Social transfers are critical means to address poverty and inequality, particularly for women who are raising children alone, those who struggle to find paid work in the face of widespread unemployment and labour market discrimination, and those who face old-age poverty as a result of a lifetime of socio-economic disadvantage. The growth and institutionalization of large-scale cash transfer programmes and of non-contributory pensions, especially in some middle-income countries, are an encouraging development for women. But much more needs to be done to remove gender biases and move towards universal coverage.

Advancing substantive equality requires not only greater access to existing social transfers and services but also radical transformations in how they are organized and delivered.

Second, social policies and programmes can be effective means to address stigma, stereotypes and violence. There are many ways to do this. Minimally, policy and programme features that perpetuate gender stereotypes or social stigma need to be removed. Social transfer schemes, for example, should not impose conditionalities that increase women's unpaid care and domestic work and should gradually work towards universal coverage in order to avoid stigma. More positively, policies and programmes can provide incentives for men

to take on childcare responsibilities and build the capacity of health services to respond to violence against women. In addition, governments and civil society can roll out awareness-raising campaigns to break down gendered taboos around, for example, menstruation in order to enable women and girls to effectively enjoy their right to sanitation.

Third, strengthening women's agency, voice and participation by promoting feminist research, advocacy, legal action and mobilization as well as women's political leadership is fundamental to achieving such transformations in social policy and programmes. From the design of empowering cash transfers in Brazil and Egypt, to the recognition of care in national policy-making in Uruguay and the delivery of affordable and adequate urban water and sanitation in South Africa, women have organized and networked to define, claim and defend their rights.

The social protection floor (SPF) initiative is an important step in the right direction, but care needs to be taken in the definition of priorities for social investments. In their quest to define national SPFs, countries should conduct thorough assessments of the needs of caregivers and care receivers in order to ensure that the expansion of transfers and services contributes to the recognition, reduction and redistribution of unpaid care and domestic work. Realizing minimum levels of social protection for all should be a priority for countries with wide coverage gaps. The idea is not to stop there, however, but to expand the range and level of benefits as well as the quality of the services that are provided. Strategies for financing a progressive upgrading of transfers and services should therefore be mapped out from the start. The next chapter, on macroeconomic policy, discusses this issue in greater depth.





# A SEAT AT THE TABLE

# Caregivers in Kenya come together to demand a voice

Violet Shivutse knows from experience that to advocate effectively women need to organize, define goals, and then insist on a place at the decision-making table.

A 47-year old farmer, Violet is the founder of Kenya's branch of the Home-Based Care Alliance, which brings together around 30,000 caregivers across 11 African countries. The vast majority women, these carers collectively treat and care for around 200,000 friends, relatives and neighbours, many affected by HIV and AIDS.

"Our main goal ... is to make sure we have a collective voice to lobby for recognition of caregivers as key players in healthcare provision and HIV and AIDS in our communities. Most of our caregivers have gone to a level where they are really recognized by senior government people" says Violet.

It hasn't always been this way. Violet says it has been a long, hard struggle to get to this point. For years, caregivers received little or no recognition for the critical role they played in filling the gaps where formal healthcare facilities were lacking.

Violet Sivutse speaks to the community in Kakamega, western Kenya Photo: UN Women/Alex Kamweru



Violet with her colleagues at work
Photo: UN Women/Alex Kamweru

The story of Kenyan caregivers' empowerment goes to the heart of some of the issues of exclusion that affect many facets of women's lives around the world.

Working with small-scale farmers in western Kenya in the late 1990s, Violet saw that

male farmers had the power to take out loans or benefit from agricultural extension schemes, while women were more likely to be found in the fields, working hard, with little support and no role in decision-making.

She also noticed that many women in her community were dying in childbirth, and that the response of the nearby hospital was to blame traditional birth attendants.

Shaken by the death of a local woman, Violet made contact with the local hospital and asked them to include

# "Caregivers strengthen the social fabric because for us health begins in the community"

traditional birth attendants in their outreach programmes instead of ostracizing them.

The hospital agreed to work with traditional birth attendants to facilitate mobile clinics for women in the villages. Since many of the attendants were illiterate, they were unable to

fill out the hospital's paperwork so Violet agreed to be their secretary.

It was the first step on a journey that would lead Violet to form the Shibuye Community Health Workers. Since the group's inception, it has expanded its work to include other health issues such as measles outbreaks, diarrhoea, and providing advice on sanitation, good nutrition and family planning.

Then, as Kenya's AIDS pandemic took grip in the mid-1990s, caregivers found themselves under increasing strain. In 1996, the country's HIV prevalence rate hit 10.5 per cent and three years later HIV and AIDS was declared a national disaster and a public health emergency. Since the beginning of the crisis, Kenya's caregivers have been on the frontline of the response – treating long-term patients at home, ensuring their fields were tended, tackling stigma and defending the land rights of women with HIV/AIDS.

Yet initially their efforts were barely acknowledged.

"Every time resources for HIV and AIDS came or meetings (were held) to discuss policy around HIV, caregivers were excluded or represented by big organizations," Violet says.

Her epiphany came during a meeting in Nairobi in 2003 to discuss the effect of HIV and AIDS on Africa.

"The donors, the policy-makers in the room said: 'we know caregivers are there but they are fragmented, they work in small groups so it becomes difficult to bring them to a decision-making platform because they can't represent each other well," she said.

Violet relayed this to her community and set about creating a local chapter of the Home-based Care Alliance, which was already working on HIV and AIDS in other countries across Africa. The women organized and started talking to the authorities about how to refine policy around HIV and AIDS. One of the first meetings was with the Constituency AIDS Control Committee, part of the National AIDS Control Council.

As the Home-based Care Alliance grew, Violet realized there was a need to address some ingrained misconceptions about the nature of healthcare.

"The view was that health begins at the health facility. So we came in to say, health begins in the community."

She says the work the caregivers were doing on HIV and AIDS was an economic necessity, as they helped prop up a national health system under incredible strain, but it was also a moral and social imperative.

"Caregivers strengthen the social fabric because for us, in an African context, any sick person belongs to their community ... It's not just about health facilities that are collapsing. No. It's actually what ... people should do when people fall sick and have a long-term illness. We are not just responding to healthcare," she said.

Today, the Kenyan branch of the Home-based Care Alliance has around 3,200 members. In recent years her advocacy work has focused on creating enabling relationships between communities and health facilities, helping caregivers organize and access resources and key policy-making forums.

For Violet, who often represents caregivers in global meetings, the fact that she remains rooted in her community is key to her effectiveness.

"I think this is a comprehensive, holistic way of doing development where you are not just handpicked to sit on a committee, but you come from a community," she says.

# The fact that Violet remains rooted in her community is key to her effectiveness



Photo: UN Women/Alex Kamweru

/4

# TOWARDS AN ENABLING MACROECONOMIC ENVIRONMENT

## IN BRIEF

- Macroeconomic policies affect the availability of paid employment and of the resources needed to implement social policies. They are therefore critical for creating an enabling environment within which substantive equality for women can be advanced.
- Macroeconomic policies are typically assumed to be 'genderneutral'. In practice, they have distributive consequences that impact differently on women and men and influence gender dynamics more broadly.
- Current macroeconomic policies do not adequately consider the importance of unpaid care and domestic work and of non-market investments in human beings. They have also artificially constrained the resources available to governments to finance policies and programmes for gender equality.
- Macroeconomic and social policies need to work in tandem to ensure economic sustainability. The economic contribution of social policy and unpaid care and domestic work need to be recognized and incorporated into macroeconomic policy formulation.

- A rights-based approach provides an alternative framework for assessing and prioritizing economic policy choices. This can enhance the realization of rights over time, the mobilization of resources for gender equality, the reduction of discrimination and the democratization of economic governance.
- Improved global policy coordination and international economic governance, drawing on the Maastricht Principles, is essential to create a macroeconomic environment that is conducive to the realization of women's economic and social rights.

#### INTRODUCTION

Advances in substantive equality for women can be achieved through establishing core social protections and improving the quantity and quality of paid employment, as previous chapters of this Report have argued. Macroeconomic policies shape the overall economic environment for realizing women's economic and social rights through their impact on employment creation and fiscal space in particular. How macroeconomic policies are designed and implemented will thus have a direct impact on the likelihood that gender equality is achieved. Two broad categories of macroeconomic policies are fiscal policy and monetary policy. Fiscal policy involves the use of government expenditures, taxes and public borrowing to achieve economic and social goals. Monetary policy operates through financial markets and institutions to influence the money supply, interest rates, credit availability and exchange rates.

Despite its importance to a range of economic and social outcomes, macroeconomic management typically focuses on a narrow set of goals such as increasing gross domestic product (GDP) growth rates or reducing inflation to extremely low levels. Questions of inequality and distribution are absent or poorly addressed. It is often assumed that economic growth will provide solutions to persistent problems such as gender inequality, yet evidence shows that faster growth in itself will not achieve this. If economic and social policies are to support the realization of substantive equality, a rethinking of macroeconomic policies is essential.

# Why does macroeconomic policy matter for gender equality?

Macroeconomic policies deal with economic aggregates, typically without any reference to gender equality. For example, macroeconomic policy targets, such as interest rates, do not consider distinct interest rates for women and men.

Because of this, such policies are often said to be gender-neutral. However, broad-based economic policies do have gender-specific effects because these policies interact with structural features of the economy, such as the distribution of unpaid work and the segregation of women and men into different types of employment, to produce distinctly gendered outcomes.

Box 4.1 provides an example of how apparently gender–neutral fiscal policy in the United Kingdom in response to the 2008 crisis had differentiated impacts for women and men.

Macroeconomic policies can limit or broaden the possibilities for **redressing women's socio-economic disadvantage** through several channels, directly and indirectly.

First, macroeconomic policies have a direct impact on both the quantity and quality of employment opportunities available to women and men. Moreover, because of widespread occupational segregation in the labour market, described in detail in Chapter 2, economic policies that have distinct effects on particular sectors, such as the service sector, will affect women and men's employment differently.

Second, macroeconomic policies affect the burden of unpaid care and domestic work via their impacts on employment, household incomes and living standards. Demands on unpaid work may intensify during times of economic stress, increasing the burden on women.

Third, macroeconomic policies have distributive consequences—for example, through taxation—that affect women and men differently and can either reinforce the extent of women's socioeconomic disadvantage or, potentially, promote a redistribution of resources towards women.

And fourth, macroeconomic policies influence the resources available to governments to finance social policies and social protection programmes that can be used to reduce women's socio-economic disadvantage, as shown in Chapter 3.

Macroeconomic management and financial regulation influence economic uncertainty and the likelihood of crises and system-wide risks, with women and men bearing different costs of negative shocks. Volatility at the macroeconomic level produces outcomes that both reflect and reinforce existing gender dynamics, although the outcomes will differ depending on the context. For example, during the four-year economic crisis in

Argentina, which began in 1998, women entered the labour force to compensate for dramatic drops in household income.<sup>3</sup> In the Philippines, following the 1997 East Asian economic crisis, men's unemployment increased faster than women's, while women in paid employment experienced longer working hours.4 In contrast, women withdrew from the paid labour force following the 1997 crisis in the Republic of Korea.<sup>5</sup> When women are 'pushed' into the labour market because of economic distress, they are often employed in precarious, informal and low-paid activities. When a crisis triggers women's withdrawal from paid employment, they return to dependent positions within the household with less autonomy and less access to incomes of their own.

#### **BOX 4.1**

#### Gender biases in budget and tax policy – the Women's Budget Group

The Women's Budget Group (WBG) in the United Kingdom has applied a gender perspective to the tax and government spending policies of the British Government in the wake of the 2008 crisis.<sup>6</sup> It highlights that the strategy for rebalancing the budget since 2010 has relied primarily on spending cuts rather than increases in taxes. Women are more likely to be affected by cuts to government services and social protection while men, who earn more on average from paid employment, would be more directly affected by changes to tax policy.<sup>7</sup> The WBG estimates that single mothers will be hardest hit by the cuts as well as by the changes to taxes that constitute the United Kingdom's fiscal consolidation policies. The estimated decline in income for this group is 15.6 per cent, while childless working age couples stand to lose only 4.1 per cent.<sup>8</sup>

The consequences of macroeconomic policies thus go beyond the economic sphere to impact on gender dynamics in the household and society. Particularly in times of crisis, the effects of macroeconomic policies on social hierarchies can become pronounced, which can intensify **stigma**, **stereotypes and violence**. Macroeconomic policies that aim at 'stabilization'—usually through reducing public spending or meeting very low inflation targets—tend to reduce employment opportunities

and living standards, as happened with the austerity programmes adopted by a wide range of countries in response to the 2008 global crisis. As jobs become scarce and household resources shrink, more powerful groups tend to assert their collective identities through more pronounced patriarchal, racist or nationalist practices. This can reinforce stereotypes, including on gender, lead to stigmatization and even trigger violence in ways that perpetuate patterns of inequality and social

hierarchy.<sup>10</sup> Greece, for example, experienced an increase in racial and xenophobic violence as a result of economic downturn associated with the European sovereign debt crisis.<sup>11</sup>

Feminist economists and women's rights advocates have developed frameworks, approaches and methodologies to support the integration of gender equality goals in macroeconomic policy and planning. A number of governments have adopted gender-responsive budgeting, for example, which has helped to prioritize the reallocation of existing resources to support gender equality. Effective implementation of such approaches requires better sex-disaggregated data and analysis on the impacts of policy on women and men. Crucially, it also requires strengthening women's agency, voice and participation in macroeconomic decision-making to increase the responsiveness and accountability of national and alobal institutions in charge of economic policy design and implementation.

#### Chapter overview

Macroeconomic policies cannot, on their own, bring about gender equality; progressive employment and social policies are also critical, as the earlier chapters have shown. But the macroeconomic framework within which other policies are implemented either enlarges or constrains their scope to advance substantive equality for women. This chapter begins by highlighting ways in which current approaches to macroeconomic policy reduce the possibilities for realizing women's economic and social rights. It discusses how lack of attention to social goals, failure to integrate unpaid care and domestic work and an insufficient focus on employment creation and resource mobilization severely limit the potential of these approaches to advance substantive equality. It then sets out the key components of a rights-based framework for macroeconomic policy that would support substantive equality. The chapter goes on to emphasize the need for new mechanisms of global economic governance to improve international coordination and realize economic and social rights. It concludes by underlining the need for macroeconomic policy that is accountable, incorporates issues of distribution, acknowledges the importance of investing in human beings and recognizes the role of unpaid care and domestic work in order to advance substantive equality.

# WHAT'S WRONG WITH MACROECONOMIC POLICY?

In practice, macroeconomic policy rarely takes into account economic and social rights, distributive outcomes or gender equality.

Because of this, macroeconomic strategies may make progress towards substantive equality more difficult or actually work against realizing women's rights.

There are three key areas where macroeconomic policies currently constrain progress towards substantive equality. First, the narrow goals of macroeconomic policy and gender biases in macroeconomic analysis mean that policies often fail to address the structural disadvantages faced by women. Second, an insufficient focus

of macroeconomic policy on employment creation means that progress in redressing women's socio-economic disadvantage in the labour market is limited. And third, restrictive macroeconomic policy choices mean that there are insufficient resources to sustainably finance social policies that support gender equality or to ensure that the ways in which spending and taxation are conducted have positive, rather than negative, distributive consequences. The next sections explore each of these issues in detail.

#### GENDER ISSUES IN MACROECONOMIC POLICY AND ITS GOALS

Macroeconomic policy typically focuses on raising the level of GDP as its primary policy goal, with the expansion of GDP (growth) used as a measure of economic progress. However, broader economic and social outcomes may be more important to improving the lives that women and men are able to lead, including through enabling good health, access to education, decent employment opportunities, freedom from violence and a secure place to live. Alternative frameworks for evaluating progress such as human rights or human development emphasize what people are able to do or become in the course of their lives. Increases in GDP are important only as a means to better social outcomes, including greater gender equality.

#### Does gender equality contribute to growth?

Researchers and policy makers have started to pay greater attention to the relationship between gender equality and economic growth.<sup>12</sup> For example, recent evidence on the relationship between gender inequality in education and GDP levels and growth suggests that more equality in schooling is positively associated with GDP, at least for lower- and middle-income countries.<sup>13</sup> Reducing inequalities in schooling and raising the average level of women's education appears to support better economic performance, as measured by GDP per capita, and enhance individual productive capacities.

Figure 4.1 graphs the ratio of female-tomale secondary school enrolment against per capita income, illustrating the positive relationship between the level of GDP and gaps in educational attainment.<sup>14</sup> The ratio increases with average income, but as it approaches parity the relationship flattens out. This indicates that the relationship between the secondary school enrolment ratio and per capita income is different for low-income and high-income countries. As a general rule, greater equality in education is associated with higher levels of GDP. However, at lower income levels there is also considerable variation in the female-tomale ratio of secondary school enrolment among countries with similar incomes, suggesting that factors other than average GDP are important. For example, Burkina Faso (US\$1,435) and Rwanda (\$1,312) had similar levels of per capita income in 2011, but the ratio was significantly higher in Rwanda than Burkina Faso: 1.02 compared to 0.78. This shows that even at lower levels of GDP it is possible to attain gender parity in education.

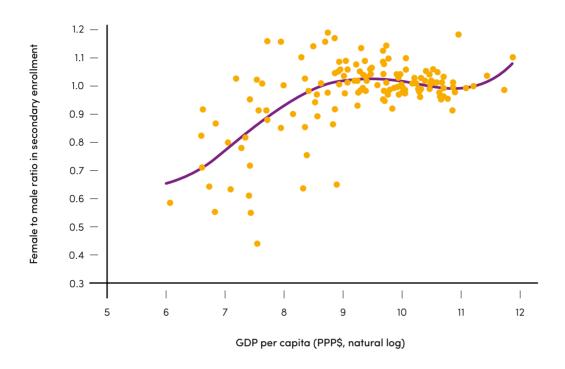
The figure does not tell us whether it is economic growth that raises the enrolment ratio or whether it is greater gender equality in secondary education that supports higher incomes. And focusing on the female-to-male enrolment ratio gives an incomplete picture in terms of substantive equality, because it does not control for the quality of education that young women and men receive or differences in retention and attainment.

Similarly, an increase in the female share of labour force participation, or a reduction in the gap between women's and men's labour force participation, has been shown to result in faster growth. Women's labour force participation rates are typically lower than men's—in some cases significantly so—and women working in paid employment are often concentrated in low-productivity activities in which earnings are low (see Chapter 2). These patterns of segregation indicate an inefficient allocation of labour in which women are prevented from participating in

Figure 4.1

Female to male secondary school enrolment ratio and per capita GDP, 2011

—> Greater equality in education is associated with higher GDP



Source: World Bank 2015d.

activities in which they may be more productive. 16 Therefore, relaxing gender constraints in labour markets can be expected to raise average incomes and growth rates.

Gender equality may also contribute to growth through its long-term impact on human development. Evidence shows that a mother's education and health status have a positive impact on the health of her children. This can contribute to future economic growth.<sup>17</sup>

However, the reverse can also be true: when other indicators are used, gender inequality (rather than equality) seems to contribute to economic growth and macroeconomic performance, at least in the

short term. Women frequently earn less than men and gender wage gaps can help lower average labour costs. Research on emerging market economies in Asia, Europe and Latin America suggests that higher wage gaps boost competitiveness when women are disproportionately employed in labour-intensive export-oriented activities.<sup>18</sup> Gender inequalities in wages can thus contribute to the success of exportoriented growth and improve a country's position with respect to its trade balance in the short term. Because it is premised on inequality, however, such growth cannot be considered inclusive; and in the long term, gender equality may be more beneficial to growth through its impact on women's human development, such as improvements in educational attainment, discussed above.

The unequal gender division of labour, in which women perform a disproportionate share of unpaid care and domestic work, can also support GDP growth as currently measured. Many benefit from women's unpaid labour, including care for others, performed in households. Firms, for example, rely on the human resources that are produced and sustained through such work. The unequal distribution of the costs of care therefore supports economic growth, since those who benefit from these investments in the next generation do not pay the associated costs.

Overall, the evidence on the relationship between economic growth and gender equality or inequality is mixed and the causal relationship can be unclear.<sup>20</sup> Does gender equality contribute to higher rates of growth? The World Bank has examined this relationship and concluded that improving gender equality is 'smart economics', that is, it contributes to growth and economic development.21 In fact, whether greater gender equality or greater gender inequality is associated with economic growth depends on the specific indicator used. Measurements of equality that emphasize women's productive activity or attributes such as narrowing of the gaps in labour force participation and educational attainment—are generally associated with faster growth. In contrast, when the indicators are based on the returns to women's productive activity, such as wage rates, gender inequality can contribute to growth.22

Conversely, it is often assumed that economic growth will lead to greater gender equality. But growth that is predicated on enhancing global competitiveness by reducing costs can actually reinforce gender inequalities by lowering labour costs or transferring the costs of unpaid care and domestic work to women.<sup>23</sup> In addition the benefits of growth may be distributed in such a way as to reinforce the existing patterns of economic power, gender hierarchies in

employment and patriarchal norms. For example, the welfare arrangements under the Republic of Korea's development strategy from the 1960s to the early 1990s, a period of rapid growth, depended on households and families to provide care services rather than on government programmes financed by taxation, reinforcing a highly unequal gender division of labour.<sup>24</sup>

Gender equality is an important goal in its own right that cannot be seen as purely instrumental to economic growth.<sup>25</sup> For macroeconomic policies to advance substantive equality, they need to look beyond economic growth and include a broader set of goals and targets, as discussed later in the chapter.

# Uncounted and unrecognized: unpaid work in macroeconomic policy and statistics

International definitions from the System of National Accounts (SNA) define GDP as the market value of final goods and services produced within a country over a particular period. Much of the unpaid work carried out predominantly by women is not incorporated into the calculation of GDP or reflected in other macroeconomic indicators. In particular, the production of non-market services in the household through unpaid care and domestic work is excluded (see Box 2.5). Because macroeconomic policies do not account for the disproportionate costs to women of unpaid labour, they reinforce the undervaluation and marginalization of women's work.<sup>26</sup>

Unpaid care and domestic work comprise different types of activity including housework (such as preparing meals and cleaning), care of people (children, the sick, people with disabilities and the frail elderly), collecting water and fuel and voluntary work in the community.<sup>27</sup> Figure 4.2 breaks down estimates of time spent in selected categories of unpaid care and domestic work per day for six countries: Argentina, India, Nicaragua, the Republic of Korea, South Africa

and the United Republic of Tanzania. In all cases women perform more total unpaid care and domestic work than do men.

Time spent in unpaid work has real economic value, but this value is not recognized in current macroeconomic concepts and accounting systems. In the United States, for example, the total value of unpaid childcare services in 2012 was estimated to be \$3.2 trillion, or approximately 20 per cent of the total value of GDP (valued at \$16.2 trillion that year).<sup>28</sup> For

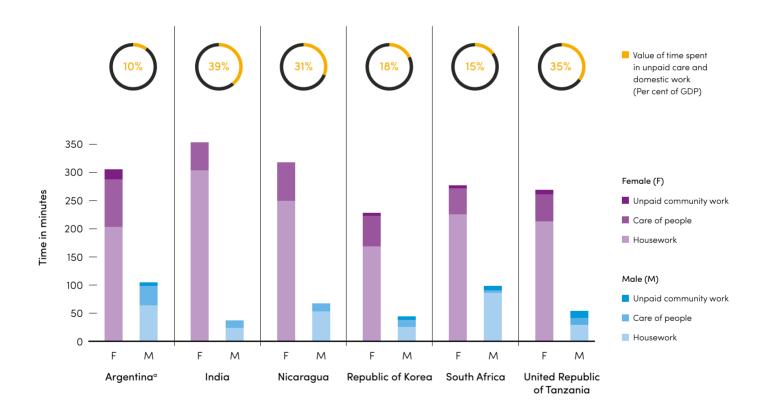
the countries featured in Figure 4.2, the total value of unpaid care and domestic work is estimated to be between 10 and 39 per cent of GDP.<sup>29</sup>

The economic value of unpaid care and domestic work is comparable to, or greater, than that of key economic sectors. Analysis for Mexico, shown in Figure 4.3, estimates the value of unpaid care and domestic work at 21 per cent of GDP, higher than manufacturing, commerce, real estate, mining, construction and transportation and storage.

Figure 4.2

Time spent per day on unpaid care and domestic work, by sex and total value as a percentage of GDP

—> Women spend more time on unpaid care and domestic work than men do



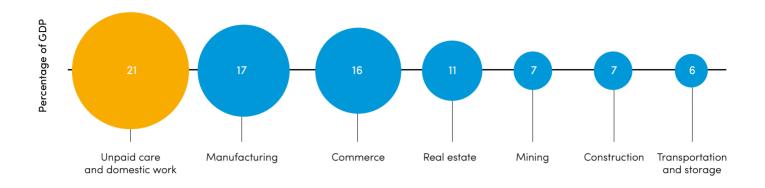
Source: Budlender 2008. Based on time-use surveys in each country: Argentina (2005, Buenos Aires only), India (1998/1999), Nicaragua (1998), Republic of Korea (2004), South Africa (2000) and United Republic of Tanzania (2006).

Note: <sup>a</sup> Buenos Aires only. The value of unpaid care work is based on the wages of people employed in occupations with work similar to housework, whether performed in homes or institutions. See Budlender 2008 for estimates based on other categories of wages. Cross-country comparison should be made with caution as reference population and data collection methodology differ by country.

Figure 4.3

Economic value of unpaid care and domestic work and select areas of economic activity as a percentage of GDP, 2013

—> In Mexico, the economic value of unpaid care and domestic work is greater than mining, construction, and transportation and storage combined



Source: INEGI 2014

Note: Unpaid care and domestic work includes care and support, cleaning and household maintenance, cleaning and care of clothing and shoes, food preparation, shopping and household management, help to other households and volunteer work. See Box 2.5 for definitions.

# Exclusion of unpaid work biases economic planning

Not all unpaid work involves the care of others. In many countries, time spent gathering fuel or carrying water constitutes a sizeable time burden for women (see Box 2.5).<sup>30</sup> Public investments in basic infrastructure, such as accessible water taps, could greatly reduce the amount of time spent in these activities (see Chapters 2 and 3). This, in turn, can have a positive impact on women's labour force participation, their earnings from paid employment and their economic empowerment—yet these benefits of improved infrastructure are rarely considered.<sup>31</sup>

The exclusion of the value of unpaid work from the national accounts biases estimates of the total level of economic activity as captured by GDP downward (as indicated in Figure 4.2). At the same time, the exclusion of non-market activities is thought to bias estimates of the growth of economic activities upward.<sup>32</sup> This is because the value of unpaid household production grows more slowly over time than the market value of those goods and services that are included in standard GDP calculations. Similar biases affect the accounting for women's labour in GDP and growth

statistics. When women enter the labour force in increased numbers, GDP goes up by definition, while any reduction in the value of unpaid work in household production that ensues is not accounted for and so is 'hidden'.<sup>33</sup>

These gender issues in economic accounting have direct policy consequences—for example, when the efficiency of budget allocations is evaluated. 'Savings' made from cutting back on government funding of public services often increase demands on unpaid care and domestic work. Because these hidden costs are not recognized in economic planning, this can create the illusion of efficiency gains when in fact costs are being transferred from the public sector to the private sphere.<sup>34</sup> In the health sector, for example, efficiency may seem to increase when the time that patients spend in the hospital decreases and as a result the cost of providing treatment per patient appears to drop. But cuts to public health expenditure can have substantial and unrecognized knock-on effects for caregivers in households, who may be forced to take time off paid work to care for a sick family member. This is likely to have disproportionate impacts on women as the primary caregivers.

In order to adequately recognize and value unpaid care and domestic work, it must be measured. Data from time-use surveys is essential for capturing the amount of time women and men spend in different activities, yet reliable time-use information is lacking for many countries around the world. There is a need for more regular timeuse surveys, with data disaggregated by sex, income level, geographical location and other relevant categories such as race and ethnicity. This information can be used by policy makers to make better decisions about macroeconomic policy that reflect a more complete picture of the activities that keep an economy going and of the consequences of the choices made for improving substantive equality.

#### The development of human potential as investment

Other macroeconomic measurements are subject to similar conceptual problems, with potentially important consequences for policy. For example, household spending on children is currently classified as consumption expenditure. However, a strong case can be made that these expenditures represent an investment in future human capacities and should thus be accounted for separately from other consumption expenditure.<sup>35</sup> Non-market and unpaid childcare activities represent a similar investment, yet these are not counted at all in macroeconomic statistics. whether as consumption or investment. It can thus be argued that total investment is underestimated in current economic statistics because the investment of both time and money in human potential is excluded.

The same issue applies to budget expenditures. For example, spending on the operation of services for children in early childhood is classified as public consumption (current expenditure), although the construction of new nurseries and clinics is classified as public investment (capital expenditure). Borrowing to finance public investments is seen as acceptable, but borrowing to support the operations of these public facilities is not. Conventional definitions and statistics do not understand the development of human

capacities as a form of investment that yields future benefits. The consequent misclassification of this spending biases policy decisions against public investment in the development of human capacities. Insufficient investment in such public facilities effectively reinforces societies' reliance on the unpaid care and domestic work that parents, especially mothers, do in order to fill the gap.

## MACROECONOMIC POLICY, EMPLOYMENT AND GENDER EQUALITY

Increasing women's opportunities for quality, paid employment is key to redressing their socio-economic disadvantage and to achieving substantive equality, as Chapter 2 has shown. Macroeconomic policy can create an environment that encourages an improvement in the quality and quantity of jobs available. However, although prior to the 1980s, when neoliberal thinking began to dominate the policy landscape, macroeconomic strategies in many parts of the world tried to address a lack of employment opportunities, they currently often limit both the quantity and quality of the employment opportunities available.

#### Jobless growth

Policies to support better employment outcomes have two components: increasing the demand for paid labour in the economy; and increasing the mobility of workers so that people can take advantage of employment opportunities when they are created. Macroeconomic policies can be particularly important in influencing the overall demand for labour in the economy.

Although dominant policy approaches now recognize the value of social protection and the need for labour market regulation to improve employment outcomes, when it comes to macroeconomic policy there has been relatively limited change since the 1980s. It is common to assume that employment creation is an automatic by-product of economic growth. In reality, growth does not automatically translate into new and better jobs. Studies have documented a reduction in the number of new jobs generated when

production expands in many countries.<sup>36</sup> Some countries have experienced bouts of 'jobless growth'. In India, for example, over a 25-year period beginning in 1981, the manufacturing sector's output as a whole expanded with little or no change in employment due to increases in the capital intensity of production.<sup>37</sup>

One explanation for this sluggish growth in labour demand is that the rates of investment that could support employment creation have declined significantly in many parts of the world, specifically beginning in the 1980s.<sup>38</sup> Slower growth of productive investment translates into slower growth in labour demand.

Macroeconomic policies affect employment through a number of other channels in addition to affecting the rate of private investment. Reductions in government spending discussed above have led to the downsizing of public sectors and the privatization of public services and enterprises. This has reduced the relative contribution of government institutions and agencies to formal employment: during the 1990s, government employment either declined faster or grew more slowly than private employment in most countries.<sup>39</sup> The reduction in the share of public sector employment has been particularly noticeable in the transition economies of Eastern Europe and Central Asia. As Chapter 2 has shown, public employment is an important source of good quality jobs for women and this downsizing is likely to disproportionately impact on women's employment outcomes.

# Monetary policy and employment opportunities

Monetary policies can also affect employment outcomes. In the majority of countries, monetary policies are focused almost exclusively on meeting very low inflation targets, attained by raising interest rates to keep prices from increasing more rapidly.<sup>40</sup> High interest rates slow economic activity by making credit more expensive and less accessible, thus reducing consumer purchases and raising the cost of financing productive investments. In addition, high interest rates

make financial investments more attractive than investments in productive activities. All of these factors lower demand for labour.

Monetary policy can also have gender-specific impacts on employment, though these impacts vary across countries and depend on structural factors. Recent research has shown that women's employment has declined faster than men's in a range of developing countries—including Brazil, Colombia, Costa Rica, the Philippines and the Republic of Korea—that are experiencing reductions in inflation associated with restrictive monetary policy. In countries that maintain a less restrictive monetary environment, such gender inequalities are less evident. Differences in the dynamics of women's and men's employment also appear to be less pronounced when exchange rates are kept at a competitive level.

In Organisation for Economic Co-operation and Development (OECD) countries, one study of monetary policy found no evidence of different effects on women's and men's unemployment rates. <sup>42</sup> However, research focused on specific high income countries has revealed different effects of monetary policy on men and women: for example, research on Federal Reserve policy in the United States found evidence that higher interest rates raised women's unemployment rates relative to white men's, but this relationship varies from state to state and changes with the racial composition of the population. <sup>43</sup>

Higher real interest rates that raise the return on financial investments also attract short-term inflows of capital from other countries, which are potentially destabilizing since such flows can leave as easily as they come, as seen in the East Asian crisis in 1997. Inflows of capital can also lead to an appreciation of the exchange rate, which in turn reduces the competitiveness of—and lowers investment in—export-producing industries and those sectors that compete with imported products. An overvalued exchange rate has a disproportionate effect on women's employment when women are concentrated in export-producing sectors or sectors competing with imported goods and services.

Overall, since the 1980s macroeconomic policies have failed to support labour demand in the face of growing labour supply. When demand for labour grows slowly relative to supply, levels of open unemployment increase, informal employment expands and other atypical and non-standard forms of work—such as part-time work, short-term hires and day labour markets proliferate. At the same time, bargaining power shifts in favour of employers and the owners of firms. A reduced share of public sector jobs in overall employment reinforces this trend. The result is a downward pressure on wages and conditions of employment. As Chapter 2 showed. this has happened at a time when, in many parts of the world, women's labour force participation has been increasing, so that the lack of availability of decent job opportunities specifically constrains women's employment options and the prospects for redressing the socio-economic disadvantage they experience.

#### MACROECONOMIC POLICY, SOCIAL POLICY AND GENDER EQUALITY

The resources available to governments for implementing the kinds of policies to advance gender equality outlined in Chapters 2 and 3 are not fixed. They are determined, in part, by macroeconomic policies, including tax policies, decisions over deficit spending and the management of debt.<sup>46</sup> Neoliberal policy regimes have tended to reduce tax revenues relative to the size of the economy, such that fewer public resources are available to finance public expenditures. Faced with reductions in government revenues, efforts to control budget deficits have emphasized reductions in spending, with cuts often disproportionately affecting women. The 2008 global financial crisis triggered a sovereign debt crisis in Europe, leading to severe cuts in social spending in some countries (see Box 4.2). These cutbacks have had important negative consequences for achieving substantive equality.

#### **BOX 4.2**

#### Crisis, austerity and retrogression in women's economic and social rights

Although the 2008 global financial crisis originated in the private sector, one of its long-term impacts has been on public budgets. In many developed countries, governments used public funds to bail out the financial sector, moving bad debt and liabilities from the banks onto government balance sheets. Despite rising debt levels and declines in GDP, the initial policy response to the crisis was stimulus spending. However, this expansionary phase was short lived.

By 2010 the combination of financial rescue packages and stimulus spending, along with falling revenues from taxation due to economic slowdown, had set the stage for a sovereign debt crisis in Europe. As a result, there have been drastic cuts in social transfers and public services in some countries, triggering a retrogression in economic and social rights for women, as well as men, and a setback for gender equality. Expenditure on benefits for families with children, for example, which had peaked in 2009, fell back to below 2008 levels in 14 out of 23 European countries for which data were available in 2011.<sup>47</sup>

Developing countries have also witnessed volatility in budget revenues resulting from the 2008 crisis. As public debt has mounted so too has pressure for spending cuts, threatening the subsidization

of food, fuel, electricity and transport as well as the expansion of emerging social protection programmes (described in Chapter 3). At the time of writing this report, research into policy responses showed that, despite an initial expansionary response to the crisis, a growing number of developing countries were projected to significantly cut government spending, particularly in Latin America. The International Monetary Fund (IMF) expected that 92 of 133 countries would pursue contractionary fiscal policies in 2014 and would reform old-age pensions and the health sector as part of a further targeting of social benefits.<sup>48</sup>

Women are likely to feel the impact of these cuts most acutely because they are over-represented among front-line service delivery workers in the public sector. Women also depend more than men on public transfers and services to meet their own needs. As unpaid care providers for family and friends, when public support is reduced, the burden of providing care falls disproportionately on women.

# Fiscal policy and the resources for realizing women's economic and social rights

Since the 1980s, there has been a reduction in the scope for many countries to mobilize resources needed to fund government expenditures, often referred to as a narrowing of 'fiscal space'.49 Countries in receipt of loans from the IMF were expected to simplify the tax structure and broaden the tax base through a variety of measures, such as reducing income and corporate tax rates, cutting trade taxes as part of wider liberalization measures and extending value-added taxes (VAT) on consumer goods and services.<sup>50</sup> As a result, many low-income countries reduced trade taxes, causing a significant fall in revenues that was not compensated for by increases in revenues from other taxes.<sup>51</sup> This in turn has led to an overall reduction in government tax revenues as a share of GDP.52

Government revenues as a share of GDP tend to increase with per capita income, as illustrated for 168 countries in Figure 4.4.<sup>53</sup> Low-income countries typically have a larger share of agriculture and informal activities that under-contribute to tax revenues. The tax base of poorer countries is also lower due to high poverty rates and less overall wealth, and the capacity of public institutions that collect taxes is also frequently underdeveloped.

Where there are cutbacks to government spending, these may further reduce administrative capacity, making it even more difficult to mobilize resources through taxation.

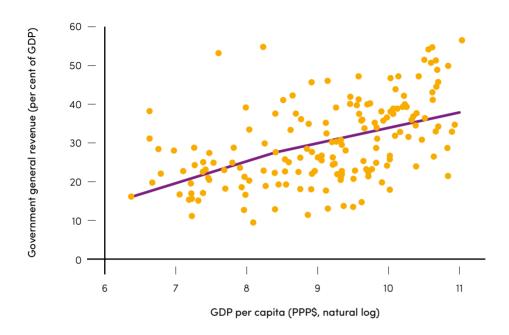
Figure 4.4 also shows, however, that economies at similar levels of development (per capita GDP) exhibit very different capacities to mobilize public resources.54 This suggests that despite low incomes, many countries could mobilize additional resources through appropriate policy and institutional changes. In 2005, the United Nations Millennium Project estimated that the governments of five developing countries— Bangladesh, Cambodia, Ghana, Uganda and the United Republic of Tanzania—should be able to generate up to an additional 4 per cent of GDP in tax revenue within a decade.55 The IMF, in its Fiscal Monitor 2013, recognizes that in low- and middle-income countries 'the potential for raising revenue is often substantial'.56 This suggests that 'fiscal space' is significantly larger than the current level of government revenues would suggest. How a number of countries have expanded their fiscal space is discussed in a later section (A rights-based macroeconomic policy agenda).

Social policies can also be financed through borrowing. The sustainability of any fiscal

Figure 4.4

Government general revenues (as a percentage of GDP) and GDP per capita, 2013

→ Richer countries tend to have higher government revenues, but capacities to mobilize public resources vary widely among countries at similar income levels



Source: IMF 2015 and World Bank 2015d.

Note: Government revenue refers to general revenue and includes grants. Revenue statistics are not regularly reported, are often incomplete and are not comparable across countries. Interpretation of the data should therefore be made with caution. GDP per capita correspond to 2013 figures at constant 2011 prices.

expansion—that is, an increase in spending depends critically on how government resources are used.<sup>57</sup> A fiscal expansion is more likely to be sustainable when the spending finances investment rather than consumption. For governments that wish to pursue the kinds of social policies highlighted in Chapter 3 through fiscal expansion, it is important to recognize that investing in childcare, health or education generates long-term economic benefits. These investments are more likely to be self-sustaining since they have the potential to raise government revenues in the future to repay borrowing or finance future investments.<sup>58</sup> A rethinking of the relationship between social policy and fiscal sustainability has the potential to change the approach to policy in ways that contribute to greater gender equality over time.

# The distributive consequences of taxation policies

There are many strategies for financing the provision of social protection and social services, from private contributions to public taxation.<sup>59</sup> As Figure 4.5 shows, how revenues are raised has important implications for social solidarity as well as gender equality. Services such as childcare for example, may be provided entirely by the household, in which case the costs are born by household members. This can be considered a form of implicit taxation (called a 'time-burden tax'), with a regressive and disproportionate impact on women.<sup>60</sup> Unpaid care and domestic work generates benefits for the economy and, in some cases, substitutes for public expenditures on social services. In effect, it represents a transfer of

resources from women to others in the economy. If women did not provide this service, institutions—such as the state—would need to step in to prevent the care economy from collapsing.

When services are provided through state or market institutions—for example, school places or health care—individuals may be charged user fees. As Chapter 3 has shown, user fees at the point of service delivery can be particularly burdensome for women. Private insurance schemes allow people to pay in advance in order to access services when they need them, but such schemes are rarely affordable for low-income households. Public social insurance can be more redistributive because it pools risks and resources, including state subsidies for low-income households.<sup>61</sup>

Finally, social services may be funded entirely out of general government revenues that are generated through indirect taxes, such as VAT, or direct taxes, such as an income tax. Funding social services out of general government revenues tends to create the greatest scope for redistribution and substantive equality, but even here some taxes are more progressive than others. For example, indirect taxes such as VAT can be regressive, depending on their design, because low-income households spend more of their income on basic consumption goods than higher-income households.

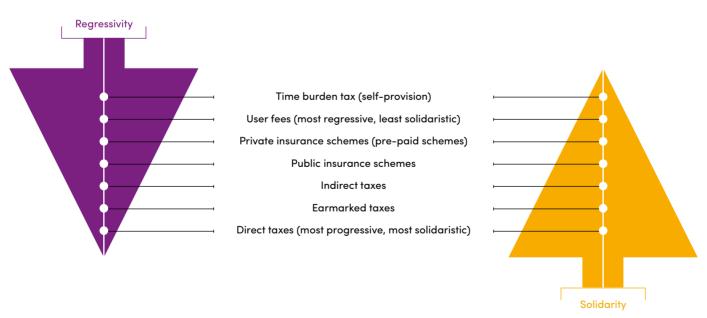
In addition, some tax policies contain explicit gender biases, treating women and men differently. In some tax systems, for example, men are automatically granted deductions for dependents whereas women are only allowed these in special circumstances.<sup>62</sup>

More often unequal treatment is implicit, when seemingly gender-neutral provisions have different effects on women and men due to structural sources of gender inequality. For example, work-related tax exemptions may disproportionally go to men, who are more likely than women to be in

Figure 4.5

Types of revenue, their regressivity and their impact on social relations

—> Direct taxes are the most progressive and encourage the greatest social solidarity



Source: Based on Delamonica and Mehrotra 2009

formal employment that benefits from these types of tax breaks. Women may face a larger burden of VAT when they are responsible for purchasing consumer goods needed in the household. Progressive income taxes may effectively tax women's income at a higher rate than men's when household income is pooled to calculate the taxes owed and women's income is seen as supplemental to that of a male breadwinner.<sup>63</sup> These distributional consequences are often not considered when setting tax policies.

Dominant macroeconomic strategies have artificially reduced the fiscal space available to governments, limiting the resources to finance social policies and programmes that can help improve gender equality. More generally, fiscal policy has been formulated with little attention to its impact on inequality and the social costs of cutbacks to government spending. There is the potential to mobilize additional resources to support the realization of economic and social rights. This requires a different approach to macroeconomic policy, as the next section will describe.

# The interconnectedness of macroeconomic and social policies

Current policy frameworks and processes tend to artificially separate macroeconomic and social policies. The role of the former is seen primarily as maintaining price stability and promoting growth. When they are formulated, the impact of social policies on the macroeconomic environment and future trajectory of the economy are not considered. While social policies are recognized as important, they are to be implemented only once broad macroeconomic parameters have been set. In particular, how unpaid care and domestic work shapes the macroeconomic environment is not taken into account.

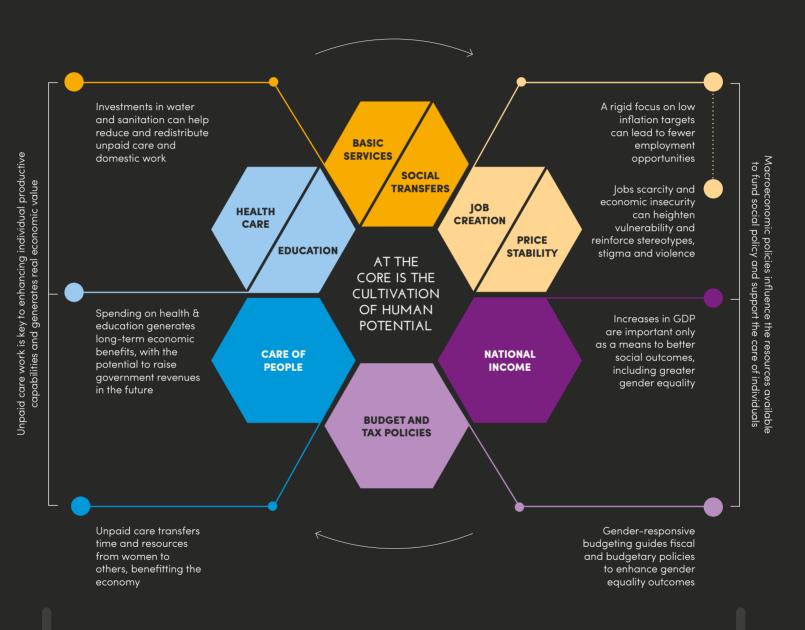
Social services, whether provided through the government, private providers or unpaid care and domestic work, have macroeconomic implications. Child development, education, health and social care policies, which were examined in detail in Chapter 3, have direct implications for productivity, growth and economic performance. Similarly, policies to support youth in the transition to young adulthood and into the labour market, discussed in Chapter 2, have implications for the performance of the economy as a whole. The artificial division between macroeconomic policies and these other policy areas means that too little attention is paid to employment, unpaid work and social issues in the formulation of macroeconomic strategies.

Figure 4.6 illustrates the interconnectedness of economic and social policies, and shows what a rights-based approach to macroeconomic policy might look like.

# A RIGHTS-BASED MACROECONOMIC POLICY AGENDA

Many of the problems with macroeconomic policies discussed above are well known. Yet, in practice, policy alternatives are rarely adopted and, in most cases, the approach to macroeconomic policy as actually implemented has not changed much since the 1980s. There are alternatives to neoliberal

The divisions between economic and social policy are artificial; connecting the two is key to the realization of rights



END GOAL

The full realization of economic and social rights for all

approaches to macroeconomics, however, including various forms of Keynesian and structuralist macroeconomics. These alternatives emphasize that markets do not always function well; unregulated markets can result in financial crises, too little employment, an inadequate supply of public goods and services and environmental deterioration; distribution matters; and inequality affects economic stability and performance. They call for action by governments to regulate markets and to improve economic outcomes through employment and social policies.

Feminist macroeconomists have enriched and developed these alternative frameworks with a deeper understanding of the distributive outcomes of macroeconomic choices and by incorporating a consideration of unpaid labour, showing that these are critical to understanding how economies function.<sup>64</sup> In addition, a human rights-based approach to economics provides a clear framework for assessing macroeconomic policy choices, drawing on key treaties and bodies in the international human rights system that are relevant to the achievement of women's economic and social rights, particularly the International Covenant on Economic, Social and Cultural Rights (ICESCR) and the Convention on the Elimination of All Forms of Discrimination against Women (CEDAW).65 Applying their principles to the conduct of macroeconomic policy has potentially transformative

implications. Specifically, a human rights framework for macroeconomic policy:

- Provides alternatives to GDP growth and low inflation as the primary goals of economic policies
- Provides a set of ethical principles for formulating and evaluating economic policies that are derived from international agreements
- Clarifies the duties and obligations of States and links to a set of national and international procedures to hold States to account
- Incorporates a democratic and participatory approach to economic governance as, from the perspective of human rights, the process of macroeconomic policy-making is important as well as its outcomes.

The human rights framework has important implications for fiscal policy, monetary policy, policies to enhance macroeconomic stability, investments in human beings and the process whereby macroeconomic policy choices are made. Box 4.3 summarizes the human rights principles and obligations, introduced in Chapter 1 (Box 1.3), relevant to developing an alternative, rights-based approach to macroeconomics.

#### **BOX 4.3**

#### Key principles for a human rights-based macroeconomic policy

A number of human rights principles and obligations are particularly relevant for assessing and evaluating macroeconomic policy from a human rights perspective.

**Non-discrimination and equality:** For rights-based macroeconomic policies, this means that consideration of distributive outcomes is essential. Macroeconomic policies need to be evaluated in terms of biased or unequal outcomes with regard to the enjoyment of rights. This is an immediate obligation of governments.

**Minimum essential levels:** Macroeconomic policies need to be formulated such that minimum essential levels of economic and social rights are met. For example, individuals should not be deprived of essential food, basic shelter or education. This is also an immediate obligation.

**Progressive realization and non-retrogression:** Economic and social progress is measured in terms of the progressive realization of rights over time, not growth as captured by gross domestic product. Macroeconomic policy choices should guard against eroding those rights over time (i.e., against retrogression).

**Maximum available resources:** Macroeconomic policies—including government spending, taxation, debt financing and monetary policy—influence the resources available for realizing rights. Governments have an obligation to take steps, to the maximum of their available resources, to realize economic and social rights over time.

**Accountability, transparency and participation:** There should be democratic participation in macroeconomic policy-making including budget processes and monetary policy. Meaningful participation requires access to information (transparency) and the ability to hold governments to account (accountability).

**Extraterritorial obligations:** Within the human rights framework, extraterritorial obligations refer to acts and omissions of a government that affect the enjoyment of rights outside of the State's own territory. <sup>66</sup> At the global level, a coordinated approach to macroeconomic policy is necessary if rights are to be realized to the greatest extent possible.

## MAXIMIZING RESOURCES FOR SUBSTANTIVE EQUALITY

Domestic resource mobilization is critical to the realization of rights and greater gender equality. Governments should take steps, to the maximum of their available resources, to realize economic and social rights over time (see Box 4.3). Macroeconomic policies-including tax policy, government expenditures and debt management—directly affect the resources that can be used to realize rights. Although tax cuts and reductions in public spending have reduced fiscal space, many countries do have the ability to generate additional public resources. This section focuses on how additional resources can be mobilized by improving the efficiency of revenue collection, broadening the range of taxes used to generate revenues and borrowing to finance

investments with significant social returns. The international dimensions of resource mobilization are discussed later in the chapter.

# Raising revenues by improving the efficiency of tax collection

Tax revenues can be increased by improving the efficiency of tax collection through addressing institutional and capacity constraints or by introducing new taxes. This is particularly important in low-income countries, where problems with tax administration are often acute. A more efficient tax system also generates wider benefits by lowering the time and effort it takes to comply with tax laws and allowing countries to adopt more diverse forms of taxation.<sup>67</sup>

Many countries in sub-Saharan Africa have generated additional public revenues by

improving the way in which taxes are collected.68 Reforms undertaken include organizing tax collection on a functional rather than geographic basis (e.g., business taxes, income taxes, VAT); creating independent collection agencies; issuing certificates of good tax compliance to businesses that pay their fair share; and improving tax education and services to assist taxpayers. 69 Reforms by the Rwanda Revenue Authority (RRA), for example, have resulted in a 60 per cent increase in government revenues as a share of GDP between 1998 and 2005—from 9 per cent to 14.7 per cent. At the same time, the costs of collection have been lowered. The reforms include strengthening the RRA's internal organizational structures and establishing greater accountability with other parts of government and the taxpayers.<sup>70</sup>

As a result of trade liberalization, some countries have lost revenues from trade taxes and have not adequately replaced them with other revenue sources. A study of eight countries—Côte d'Ivoire, Egypt, Jordan, Kenya, Malawi, Senegal, Sri Lanka and Uganda—compared countries that were able to recover lost trade tax revenues with those that

had not succeeded in doing so and found that domestic tax reform, including an expansion of consumption and income taxes, was essential to protecting government revenues. Thore generally, macroeconomic policy should aim at expanding the mix of revenue sources in order to expand fiscal space and maximize potential revenue generation. The appropriate mix of taxes will vary from country to country depending on resource endowments, administrative capacity and the structure of the economy. However, all countries should be able to review the existing tax structure and tax base and identify reforms that would increase public resources.

## Mobilizing tax revenues to fund social protection

The Plurinational State of Bolivia and Botswana have used revenues generated from natural resource extraction to finance their social protection systems, including health-care programmes, income support for vulnerable populations and old-age pensions. <sup>72</sup> Along similar lines, Papua New Guinea is considering using revenues from gas production to set up a sovereign wealth fund that could fund social policies (see Box 4.4).

#### **BOX 4.4**

#### Creation of a sovereign wealth fund in Papua New Guinea

In May 2014, Papua New Guinea started exporting liquefied natural gas to Asia under the LNG Project, and Government revenues are expected to increase substantially as a result. In order to manage the economic consequences of this resource boom, the Government has been considering the establishment of a Papua New Guinea Sovereign Wealth Fund (PNG SWF). It is hoped the SWF will address financial management challenges—including poor accountability, weak governance and lack of independence of fund managers—that have undermined budgetary and fiscal processes in the past and also allow the Government to better manage the macroeconomic consequences of a significant increase in financial flows into the country. The establishment of the SWF therefore has the potential of dramatically increasing fiscal space without compromising macroeconomic stability. The resources generated can be used to implement and expand social policies that address the challenges faced by women.<sup>73</sup>

Brazil introduced a tax on financial transactions in 1997 to expand fiscal space and used most of the revenue to fund social policies and services such as access to health care and social protection, including the *Bolsa Família* cash transfer programme. In 2008, the financial transaction tax was eliminated, and tax revenues are now raised from other sources such as an increase in the social security contribution of financial institutions and a tax on credit operations and currency transactions.<sup>74</sup> For many countries, expanding contributions to the social security system has proven to be an effective means of enlarging fiscal space.<sup>75</sup>

Tax systems can be used to redistribute income and to redress socio-economic disadvantage by ensuring that women and marginalized groups are not disproportionately burdened and that they share equally in the benefits and services these revenues finance. For example, for value-added and sales taxes, expenditures on basic needs items should be exempted or zero-rated since such spending absorbs a large share of poorer people's and specifically women's income. Meanwhile, tax exemptions and allowances that primarily benefit wealthier groups can be minimized or removed.

Resources can also be mobilized by reprioritizing spending to ensure better outcomes with regard to gender equality. Budget allocations should be moved from areas that have low social returns or fail to mitigate existing inequalities to areas that have higher returns and contribute to better distributive outcomes. The Governments of Cambodia, Costa Rica, Mauritius and Sri Lanka, for example, have reduced defence and security expenditures in order to support increased social spending.<sup>76</sup> Similarly, Thailand expanded the resources available for universal health coverage, discussed in Chapter 3, through budget reprioritization.<sup>77</sup> Subsidies that support specific interest groups, such as large-scale bailouts of financial sectors, represent a poor use of scarce fiscal resources.<sup>78</sup> These should be reduced or eliminated to finance strategic social and public investments.

#### Public borrowing and debt restructuring

An additional way of financing social expenditures to support the realization of rights is through public borrowing. However, borrowing creates a claim on future budgets since debt has to be serviced and repaid. Moreover, external debt carries additional risks since a depreciation of the exchange rate can increase the burden of servicing it. In deciding whether deficit financing can contribute to the sustainable realization of rights over time, it is critical to consider whether the government is using the debt in ways that support the fulfilment of rights without compromising future streams of revenue—which would violate the principle of maximum available resources if future generations are considered.

Borrowing to finance social investments can raise productivity and encourage greater private investment, leading to higher rates of growth. Faster growth generates additional economic resources that can support higher tax revenues and allow governments to pay back the debt.<sup>79</sup> For example, debt-financed fiscal expansions are more likely to be sustainable when the additional spending is concentrated in productivity-enhancing areas such as education.<sup>80</sup>

At the same time, large debt burdens can reduce the resources available to finance social investments when debt-servicing costs crowd out other areas of spending. In these cases, reducing debt burdens or restructuring the national debt can free up financial resources. For example, Thailand was able to reduce its debt servicing costs, partly by reducing its reliance on external debt, and one third of the resources freed went to fund social programmes.<sup>81</sup>

The trade-offs associated with debt-financed government expenditures need to be taken into account. Government borrowing usually takes place in the context of unequal power relations. The threat of withholding access to credit and the ability to demand repayment on specified terms, for example, give lenders considerable power over borrowers. Debt becomes a disciplinary device that can be used to shape government

policy and reinforce global dependencies. The imposition of structural adjustment programmes during the Latin American debt crisis in the 1980s is just one example of these dynamics. The austerity programmes adopted as a result of the European sovereign debt crisis following the 2008 global financial crisis reflect similar power relations 82

# Towards gender-responsive public spending

If economic policies are to support the achievement of substantive equality, they must be non-discriminatory in both design and effect. To comply with principles of non-discrimination, public spending should not be allocated in ways that reinforce existing inequalities or fail to deliver benefits to vulnerable and marginalized populations.<sup>83</sup> This requires an auditing of budgets in terms of their distributive consequences in addition to specific areas of spending. Resources can be mobilized for gender equality by re-prioritizing spending to ensure better outcomes in this regard.

Gender-responsive budgeting is a widely applied approach that aims to guide the formulation of fiscal and budgetary policies to enhance gender equality outcomes. It can also be used to assess compliance with human rights obligations such as those found in CEDAW.84 Gender-responsive budgeting involves analysis of the gender-specific impacts of the allocation of public spending, taxation and public service delivery using sex-disaggregated data on the beneficiaries of different categories of spending or service provision and on the incidence of taxation.85 It has also been used to assess Official Development Assistance (ODA).86 A gender analysis of national budgets should also, ideally, examine fiscal policy at the aggregate level: total spending, total revenues and deficit financing. Given the key role of paid employment in improving gender equality, it is important not to limit budget analysis to social expenditures such as health, education and social security but to also include consideration of public investments in economic sectors such as infrastructure.

For example, the Government of Nepal introduced gender-responsive budgeting in fiscal year 2007/2008 by integrating a gender perspective into the country's development policy framework. Specific measures included gender audits of line ministries, gender assessments, awareness-raising and the establishment of a Gender Responsive Budget Committee. The Ministry of Finance developed a budget tracking system to measure the gender responsiveness of public spending and donor aid. As a result of these changes, gender-responsive budget allocations in Nepal increased steadily from 11 per cent in 2007 to almost 22 per cent in 2014. This has contributed to better public services for women and girls. The Government has now committed to conducting a comprehensive impact evaluation to assess how and to what extent the increase in allocations has contributed to changes in the lives of women.87

#### **Recommendations**

Making women's rights real requires raising sufficient resources and allocating them in ways that honour the principles of non-discrimination and equality. In designing and implementing fiscal policies governments should:

- Improve the efficiency of tax collection through addressing institutional and capacity constraints, which can mobilize additional resources even if the tax mix and tax rates do not change
- Increase tax revenues by introducing new taxes and tax policies that generate resources from under-taxed areas, such as the financial sector or natural resource exports
- Reprioritize expenditures towards areas that advance gender equality and support the realization of rights
- Design tax systems to redistribute income and to redress socio-economic disadvantage by ensuring that women and marginalized groups are not disproportionately burdened

- Use borrowing where appropriate to mobilize resources to improve substantive equality, particularly when those resources are used to finance investments, including investments in human capacities, with significant long-term social returns
- Assess additional borrowing to ensure that it is sustainable and that growing debt servicing costs do not compromise the realization of rights in the future
- Use gender-responsive budgeting to guide revenue mobilization and spending decisions.

## MAKING MONETARY POLICY WORK FOR HUMAN RIGHTS

The human rights principles of non-discrimination and equality, the use of the maximum of available resources and accountability, transparency and participation have important implications for the conduct of monetary policy. Monetary policy directly affects the resources available for the realization of economic and social rights, especially the right to work, by influencing interest rates, exchange rates and the amount of credit available in the economy. However, central banks are rarely held accountable for human rights obligations.

Conventional monetary policy typically has one target—inflation—and a narrow set of policy tools for achieving this goal: interest rates or the growth rate of the money supply. Central banks typically are expected to keep inflation as low as possible in line with policies of price stability. The trade-offs between maintaining inflation targets, the realization of rights and gender equality are rarely considered. Although managing inflation is an important goal of monetary policy, the benefits of maintaining very low rates of inflation are not always clear, particularly when trade-offs exist.<sup>88</sup>

An alternative approach would be to incorporate other targets into the formulation of monetary policy, such as real economic activity, employment or incomes.<sup>89</sup> Monetary policy committees could be mandated to consider the distributive consequences

of their policy choices, including the impact of inflation and interest rates on gender equality and other distributive outcomes.

In the wake of the 2008 crisis, many central banks altered their approach to monetary policy by focusing on stimulating real economic activity rather than exclusively on inflation. In Brazil, for example, the central bank (Banco Central do Brasil) lowered interest rates significantly in reaction to an initial sharp decline in real GDP.90 The Federal Reserve in the United States pursued a policy of quantitative easing—buying financial assets to directly increase the supply of money in the economy—in response to historically high levels of unemployment and the need to insure adequate liquidity for the financial sector.91 Although quantitative easing may help to address unemployment and stabilize the economy, the wealthy appear to have disproportionately benefited in countries where this policy was adopted.92 It may also have spill-over effects on other economies by increasing capital flows, raising asset prices and affecting exchange rate.93 These cross-border issues are explored in greater detail in the section (Global economic governance and gender equality).

Monetary policy influences the amount of credit created by the banking sector. How these resources are used—and the extent to which they support social objectives, including improvements in gender equality—depends on how the financial sector is organized and regulated. <sup>94</sup> Central banks have a key regulatory role, setting out the rules and incentives and determining how the financial sector channels and allocates its resources. By changing these rules, central banks can channel credit to uses that support the realization of rights and promote gender equality.

For example, central banks could strengthen the regulatory requirements on commercial banks that fail to extend a certain amount of credit to areas associated with the realization of economic and social rights, including housing, job-creating investments or loans to self-employed women. Public development banks could direct resources to priority areas when social goals and private

incentives diverge. Credit allocation policies extend the toolkit available to pursue a range of objectives and should be considered as part of an alternative approach to macroeconomic management.

Due to the increased mobility of capital and finance across borders, however, governments may have restricted scope when it comes to implementing alternative monetary policies. Many countries cannot implement independent exchange rate and interest rate policies, limiting their ability to pursue monetary alternatives. This raises important issues of policy space, state sovereignty and global economic governance, which are explored in greater depth later in this chapter.

#### **Recommendations**

In order to help realize economic and social rights and contribute to substantive equality for women, monetary policy should:

- Incorporate additional targets beyond a narrow focus on reducing inflation, such as real productive activity, employment or incomes with links to the realization of rights over time
- Consider distributive consequences, via monetary policy committees, including the impact of inflation and interest rates on gender equality
- Adopt central bank policies and regulations that encourage commercial lending to support the realization of economic and social rights, through investments in housing and sectors with high potential for job-creation or loans to small enterprises and self-employed workers
- Consider introducing requirements and incentives that encourage commercial banks to extend additional credit to areas of social concern such as housing, job-creating investments or credit to agricultural and smallscale businesses; development banks could also direct resources to these priority areas
- Increase accountability, participation and transparency in the formulation of central bank

policy, including through strengthening the voices of women's rights organizations.

## GUARDING AGAINST RETROGRESSION OF ECONOMIC AND SOCIAL RIGHTS

Financial globalization has brought with it a threat of destabilizing financial flows and periodic economic crises that can result in a rollback in the realization of rights. As part of their obligations in the international human rights system, States should take steps to guard against retrogression in the enjoyment of rights, such as a reduction in labour rights, an increase in demands on women's unpaid labour or increases in violence against women.

Macroeconomic policy should therefore aim to reduce vulnerabilities by minimizing systemic risks. A range of experiences discussed in this Report highlight the gender-differentiated outcomes of the response to a negative economic shock that affect women's labour force participation, demands on their unpaid labour and the distribution of income and power within the household. Macroeconomic policy can address instability by ensuring that adequate resources are available to finance social protection for vulnerable groups and populations to cope with adverse shock (as described in Chapter 3). Social protection policies also have macroeconomic implications. For example, countries with externally oriented economies are highly susceptible to shocks in the global economy. Social protection policies operate as automatic stabilizers in the face of such volatility, thereby contributing to the country's economic development (see Box 4.5).

Macroeconomic policy has a fundamental role to play in decreasing the likelihood of a devastating economic setback, such as the 2008 global financial crisis, that can lead to retrogressive outcomes with regard to human rights. One of the contributing factors to the crisis was a lack of adequate regulation in countries with major financial centres—specifically United States financial markets.<sup>95</sup> These kinds of financial crisis can be reduced, and their negative consequences contained, through prudential financial regulation.

### **BOX 4.5**

#### Social protection and gender equality in Costa Rica

Costa Rica's economy is heavily reliant on exports, including electronics and agricultural products, and tourism. Because of its outward orientation, the country is exposed to intense competitive pressures and the ups and downs of the global economy. To manage these risks, it has adopted inclusive social policies, including universal health and education services and broad-based social protection measures. Investments in infrastructure and education help support the country's competitive position internationally. Not only does Costa Rica's approach to social policy contribute to economic stability but there is also evidence that these policies support greater gender equality as well. Specifically, the social protection system allows women to choose alternatives to traditional household structures, including heading up households of their own.<sup>96</sup>

Within the human rights framework, States have an obligation to protect rights from actions taken by third parties that threaten or undermine those rights. This includes maintaining an adequate system of regulation to restrict the kinds of investor behaviour that contribute to financial and economic crises. Stabilizing the macroeconomic environment can thus be seen as an aspect of complying with the human rights obligation to protect.

Various measures can be adopted to promote this economic stability. Capital controls can reduce the chance that a country will experience a massive outflow of short-term financial resources that can trigger a crisis. 97 Many countries, including Brazil, Chile, China, Colombia, India and Malaysia, have used these kinds of policies to reduce volatility and retain a stronger influence over domestic policy.98 At the national level, macro-prudential policies can prevent the financial system from becoming dangerously fragile.99 Examples of macroprudential regulations include making the capital requirements of banks dependent on economic conditions, so that capital requirements increase when credit expands too rapidly; requiring that the assets of financial institutions be linked to their equity; and limiting debt-financed acquisition of financial assets. These interventions expand the scope for macroeconomic policy to supporting broader social objectives.

#### Recommendations

Macroeconomic and social policies need to work in tandem to improve economic stability, allowing individuals and households to cope with economic shocks that can lead to retrogression in economic and social rights and exacerbate gender inequalities. To facilitate policy synergies, governments should:

- Put in place social protection policies that act as 'stabilizers' to reduce macroeconomic volatility while also contributing to substantive equality
- Introduce financial regulations that lessen the likelihood of macroeconomic volatility that can trigger an economic crisis
- Consider the implementation of capital controls and macro-prudential policies, which reduce the risk that a country will experience a massive outflow of short-term capital, in order to prevent the financial system from becoming dangerously fragile.

## PREVENTING THE ACCUMULATION OF SOCIO-ECONOMIC DISADVANTAGE

The human rights framework stresses the progressive realization of rights over time. Realizing rights requires investments in human beings through a range of policies, including social protection and

social services (see Chapter 3). There are key stages in the life cycle when the impact of investing in human beings is particularly significant for realizing their potential. Early childhood and the transition from youth to adulthood are stages of heightened vulnerability, when the failure to adequately invest in human capacities can have long-term consequences for the realization of rights. Moreover, investments in human beings are essential for the sustainable functioning of the economy within which human rights are realized. Yet the macroeconomic implications of these investments are rarely recognized.

An alternative approach to macroeconomics would make explicit these connections between social investments and economic outcomes and prioritize social policies and care work as key areas of investment for the long-term realization of rights. This would introduce the possibility of using fiscal expansion to mobilize resources for gender equality and enhance the scope for financing economic and social investments and supporting care work to reduce women's socio-economic disadvantage.

#### Investing in early childhood development

Investments in early childhood development have long-term macroeconomic implications but are typically ignored in macroeconomic policy-making. Such investments affect cognitive development, subsequent educational achievement and health outcomes, with important consequences for overall economic performance.<sup>100</sup> In other words, they affect the realization of certain economic and social rights over time. The quality of investments made in children, however, is correlated with households' socio-economic status, providing a channel for the transmission of poverty and inequality across generations.<sup>101</sup> In order to prevent social inequality deepening over time and to equalize real opportunities, macroeconomic policies need to support adequate investment in the childhood development of low-income households in particular.

Unpaid care and domestic work is central to this investment in early childhood development. Direct interactions between children and caregivers—

including speech, gestures, facial expressions, physical contact and body movements—provide the stimulation necessary for children's cognitive development. This direct care represents a critical component of the unpaid labour necessary to keep an economy going, and which, because of its long-term consequences, needs to be recognized in macroeconomic policy.

This raises a fundamental challenge for macroeconomic policy. Care work is necessary to the investment in human beings required to support a viable macroeconomic environment. But the current distribution of unpaid care and domestic work between women and men is highly unequal, as shown in Chapter 2, and so it entrenches women's socio-economic disadvantage and perpetuates the undervaluation of this work. To redress this disadvantage and advance substantive equality, public investments in basic infrastructure and social services can be made to reduce and redistribute unpaid care and domestic work through, for example, investments in basic social infrastructure and childcare services (see Chapter 3).

## Investing in youth and the demographic transition

As Chapter 2 highlighted, the transition from adolescence into young adulthood is a period of heightened vulnerability for young women and men—with long-term consequences for the enjoyment of rights over the course of their lives. Studies suggest, for example, that conditions experienced before the age of 18 explain approximately 50 per cent of the variation in lifelong earnings. 103 Youth transitions are therefore not only critical for employment policies but also have far-reaching implications for macroeconomic performance and human development.

The overall demographic structure of an economy has an important influence on economic development and living standards. In many lower-income countries in South Asia and sub-Saharan Africa, the youth share of the population is sizeable. Young people represent

a critical resource that has the potential to positively support future economic development and structural transformations through what is known as the 'demographic dividend'. As the youth population enters the labour force, productive activity increases and contributes to growth. At the same time, the number of dependents (young children and older adults who are no longer economically active) falls relative to the working age population, helping to raise average living standards.

This transition can be observed, for example, in the Republic of Korea, which had a very young population in 1950 but where today the demographic distribution has changed and simultaneously living standards have risen very significantly.<sup>104</sup> Two conditions are necessary for this demographic dividend to be realized: fertility rates must fall as youth enter the labour force; and youth must be productively employed.<sup>105</sup> The realization of the demographic dividend therefore depends on young women's and men's reproductive choices and labour market opportunities.

Changes in fertility rates are linked to improving educational and economic opportunities for young women. Girls who stay in school longer tend to both marry and have children later in life. Not only does this affect average fertility rates, it also decreases the risk of maternal and child mortality. Over time, increasing girls' and young women's reproductive choices has the potential as well to increase their autonomy, their ability to make independent decisions and their enjoyment of rights. Research in Bangladesh, for example, indicates that delaying marriage for young women raises educational attainment, improves literacy and increases the use of preventative health services.

By contrast, girls who bear children at a young age face critical challenges to their human development. In Latin America, young women who give birth before the age of 16 are three to four times more likely to die in childbirth than women in their 20s; worldwide, complications during pregnancy and childbearing are leading causes

of death among adolescent girls between 15 and 19 years old. 108 Access to health services is essential to securing women's reproductive rights and protecting their bodily autonomy (see Chapter 3).

Young men face a distinct set of vulnerabilities reflected in their disproportionate representation in deaths from violence, homicide and suicide. 109 In many circumstances, they face enormous pressures to demonstrate their ability to take on traditional male roles as the primary breadwinners and the source of support for their families, often including their parents. 110 A failure to live up to these expectations can lead to intense emotional stress with dramatic implications for the lives of young men, manifesting itself as violence, depression or a propensity towards risky behaviour. 111

The right to education is a critical factor determining the labour market risks that youth face and is a major path to better economic opportunities in the future.<sup>112</sup> Access to education is unequally distributed among youth, however, and the quality of schooling varies with socio-economic status, with poorer youth having worse educational outcomes on average.<sup>113</sup> As Chapter 2 highlighted, young women face more challenging labour market transitions than young men and gender gaps frequently widen in adolescence and young adulthood.<sup>114</sup> Expectations that young women will assist older women with unpaid care and domestic work limit their choices with regard to education, labour force participation and the types of employment accessible to them.

In a rights-based approach to macroeconomic policy, investments in human beings should not be judged solely with regard to their effects on productivity or per capita income. Social policies that support care for the elderly, discussed in Chapter 3, or that enhance the lives of those with severe disabilities, for example, are also critical to the realization of rights even when they have little direct impact on economic growth.

#### Recommendations

Investments in human beings, particularly during the critical stages of early childhood and

youth, can prevent the accumulation of socioeconomic disadvantage and its transmission across generations and improve long-term macroeconomic performance. Governments should:

- Support investments in early childhood development while reducing inequalities arising from the unequal burden of unpaid care and domestic work on women (see Chapter 3)
- Address the vulnerabilities that youth face by investing in education, implementing employment policies to create economic opportunities for youth and reducing inequalities between young women and men (see Chapter 2)
- Strengthen reproductive rights, sex education and access to reproductive health services, especially for adolescent girls and young women, so that they have a broader range of choices with regard to childbearing and marriage
- Administer regular time-use surveys in order to monitor the true costs of investing in human beings and the impact social policies, such as early childhood development initiatives, have on the distribution of unpaid work.

# DEMOCRATIZING MACROECONOMICS BY STRENGTHENING WOMEN'S AGENCY, VOICE AND PARTICIPATION

A human rights-based approach to macroeconomic policy requires that there is meaningful democratic participation, that policy processes are transparent and that governments are accountable for their policy decisions. Strengthening women's agency, voice and participation is crucial to the achievement of substantive equality, as this Report has shown, and must be extended to macroeconomic policy-making.

Macroeconomic policy formulation is typically seen as a technocratic process, carried out with little or no direct participation by the different social groups affected, including women's organizations. Strengthening women's voice in the development of macroeconomic policy partly involves increasing their presence in decision–making in general. In addition, women's organizations and associations need to hold

policy makers to account regardless of whether those making the decisions are women or men. Different forms of collective action can allow women to question current macroeconomic policies and, when needed, press for alternatives.

The degree of participation in policy-making varies depending on the specific area. Take the example of monetary policy, where women's voice is particularly silent in deliberations. Since central banks in most cases function independently from government, possibilities for participation and accountability through the state are often limited. As of July 2014, women were in the top leadership positions (e.g., they were the governor or equivalent) in just a handful of countries, including Botswana, Honduras, Israel, Lesotho, Malaysia, Russian Federation and the United States.<sup>115</sup> Women are also grossly underrepresented on the decision-making bodies of central banks. There is only one woman on the sixmember executive board of the European Central Bank and two women on the 24-member governing council, for example.<sup>116</sup> Women's representation in key macroeconomic decision-making bodies must increase if improvements in women's voice are to be realized (see also Figure 4.8). Nevertheless, better representation alone is not sufficient. Women's interests, especially the interests of the most vulnerable women, must be brought into these organizations and political bodies.

Participation in macroeconomic decision-making and the ability to hold governments to account require information. Governments vary in the degree of transparency associated with their policy-making processes. Consider the example of fiscal policy. Budget processes vary widely in terms of the level of transparency, illustrated by the variation in score between countries on the Open Budget Index (OBI).<sup>117</sup>

The OBI 2012 was calculated for a total of 100 countries, with scores between 93 and zero. Figure 4.7 shows the scores, which range from 93 (New Zealand) to 0 (Equatorial Guinea, Myanmar and Qatar). Some countries, such as New Zealand, South Africa and the United Kingdom, have achieved high levels of transparency. However, the wide variation in scores underlines that, for others, there is considerable room for improving the openness of the

budget process. The index focuses primarily on the availability of budget information. Other dimensions of democratic macroeconomic management—such as public accountability and participation—are not fully reflected in these numbers.<sup>119</sup>

Women's groups have engaged directly with policy makers on fiscal policies, focusing on gender inequalities in budget and tax policies. Part of this engagement has involved gender-responsive budgeting, discussed above. The Women's Budget Group in the United Kingdom has generated research and analysis tracking inequalities between women and men in the implementation of the United Kingdom's austerity programme following the 2008 global economic crisis. Similarly, in the United Republic of Tanzania, TGNP Mtandao has engaged in gender budget analysis, training and lobbying to push for greater gender equality in economic policymaking (see Box 4.6).

## BOX 4.6

#### Campaigning for gender equality in budget policy in the United Republic of Tanzania

TGNP Mtandao (formerly the Tanzania Gender Networking Programme) began the Gender Budget Initiative in 1996 as a response to the falling quality of public social services following structural adjustment policies in the 1980s. The broad aim of the Initiative is to make decision–making processes on policies, budgets, taxes and debts more democratic, participatory and responsive to the needs and demands of marginalized women and their communities.

TGNP Mtandao works closely with officials in the Ministries of Finance and Planning and provides inputs into the budget guidelines for sectoral ministries, as well as regional and local governments. Budget planners in priority sectors, as well as members of Parliament, are sensitized regarding the importance of gender-responsive resource allocation. MPs use the information provided by TGNP Mtandao to raise questions on gender equality issues during committee and plenary debates at the Parliament. In addition, TGSP Mtandao organizes local and regional courses on gender budgeting and macroeconomic policy for policy makers, practitioners and civil society activists. Media campaigns and publications are used to keep the public informed about the main issues of the gender budget review process.

As a result of these efforts, the Government has endorsed gender budgeting and included it in the budget guidelines. A growing number of other civil society organizations now engage with the broader budget process or focus on particular sectors such as health, education, water and agriculture. Government reports and budgets include more sex-disaggregated data and gender analysis. Unpaid care and domestic work is also being measured as part of the official Labour Force Survey.

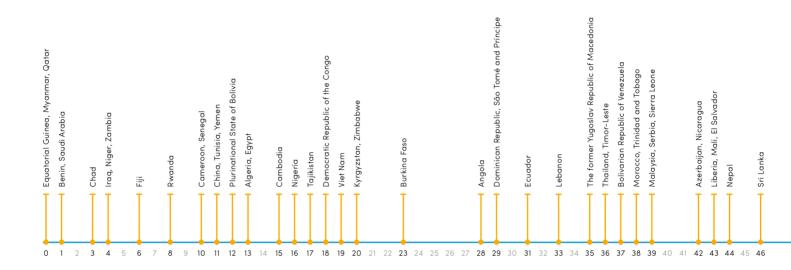
A number of concrete policy changes have followed. Primary school fees were abolished, again, and farm input subsidies reintroduced, in part due to public pressure supported by the campaign. Gender budgeting initiatives elsewhere in Africa have drawn heavily on the Tanzanian experience as a model.

A major and lasting achievement, overall, has been increased awareness among grassroots activists of the importance of budget processes and the strengthening of their capacity to hold elected representatives to account. Local government leaders at village, ward and district levels have responded positively, in many cases, by removing incompetent or corrupt practitioners or providing more resources to support the priorities of communities.<sup>122</sup>

Figure 4.7

#### Open Budget Index, 2012

→ There is large variation in the transparency of governments' budget-making processes



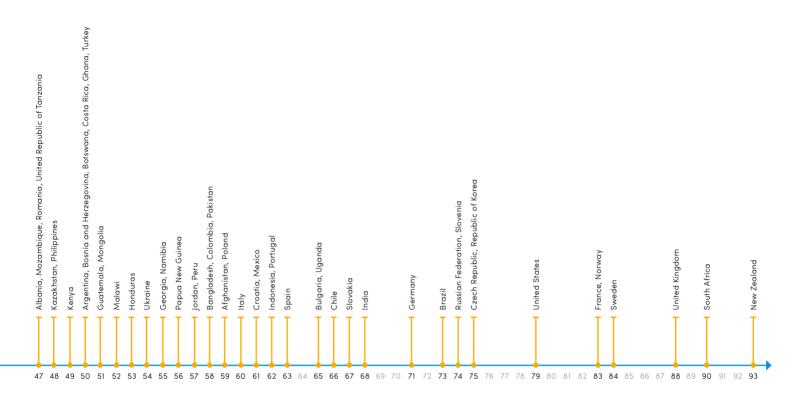
Source: IBP 2014

Note: The Open Budget Index is a survey that evaluates the transparency of governments' policy making processes, through assessing: the extent to which they give public access to budget information—including the pre-budget statement, budget proposal, enacted budget, audit reports, etc.—and whether citizens are given the opportunity to participate in the budget process at the national level. The analysis also assesses the capacity and independence of formal oversight institutions. Countries are ranked based on a score between 0 and 100 (with 100 being the most transparent).

#### Recommendations

In order to contribute to substantive equality, civil society—including women rights activists—must be able to voice their concerns and priorities in the discussion, decision-making and implementation of macroeconomic policy. Key measures to strengthen women's agency, voice and participation in these processes are:

- Improve the transparency, degree of participation and accountability of the institutions that develop and implement macroeconomic policy
- Ensure that information regarding budgets, tax policy, monetary policy and other aspects of macroeconomic policy is readily available, accessible and presented in a form that can be used by the public
- Strengthen the capacity of civil society and women's organizations to engage with macroeconomic policy through initiatives such as gender-responsive budgeting.



# GLOBAL ECONOMIC GOVERNANCE AND GENDER EQUALITY

Although macroeconomic policies are still primarily formulated at the national level, the economies of the world have become increasingly interconnected. Financial flows and productive resources are mobile across national boundaries and shift in response to changing economic conditions. Production processes are fragmented in global value chains. Corporations operate in many countries simultaneously and move operations and resources across their affiliates.

The growing integration of the world's economies means that actions taken by one government affect the realization of rights elsewhere. Moreover, the proliferation of agreements to liberalize trade and financial flows between countries limits the policies that individual governments can adopt. Increasingly, this disjuncture between national policy processes and global integration compromises economic management.

Article 2.1 of the ICESCR states the need for 'international assistance and co-operation', suggesting that a coordinated approach to macroeconomic policy is necessary if rights are to be realized. However, international coordination of macroeconomic policies to support the realization of rights is rudimentary, at best. This lack of effective global governance places significant constraints on the ability of many governments to implement policies that would support the achievement of substantive equality for women.

## GLOBAL ECONOMIC INTEGRATION AND POLICY SPACE

Global economic integration constrains the ability of governments, to varying degrees, to use macroeconomic policy to create an enabling environment for the realization of economic and social rights.

The free flow of finance, for example, has the potential to destabilize national economies. A rapid inflow of capital, in the form of short-term investments, can easily reverse itself, leading to the depreciation of a country's currency and a more general financial crisis—as was the case with the East Asian financial crisis and similar subsequent crises.<sup>123</sup> The United States financial crisis, which affected countries around the world, was due in part to inadequate regulatory safeguards. Innovative financial products are often poorly regulated and contribute to systemic risks that, in the event of a meltdown, generate enormous human costs extending beyond national borders.<sup>124</sup> Monetary policy is constrained by unhindered capital flows. A central bank may not lower interest rates below those in other countries in an effort to keep capital from leaving. Yet, high interest rates make

debt servicing more costly and may increase overall macroeconomic fragility, threatening the sustainability of employment and social policies.<sup>125</sup>

Not all countries are equal in terms of their ability to implement independent macroeconomic policies in a globally integrated world. Larger, more systemically influential economies have a wider range of policy options available when responding to economic shocks compared to smaller, more dependent economies.<sup>126</sup> For example, China and the United States were able to respond to the 2008 crisis by implementing counter-cyclical stimulus policies in an effort to offset the negative consequences of the financial shock.<sup>127</sup> Less well-positioned economies, however, experienced different effects of the crisis, including capital outflows as financial investors sought out safe havens.<sup>128</sup> These economies often implement pro-cyclical policies such as higher interest rates and cuts to government spending in an effort to stem financial outflows, often under the influence of global institutions such as the IMF.<sup>129</sup> For example, the austerity programmes implemented in countries such as Greece due to the sovereign debt crisis represent a type of pro-cyclical policy drastically cutting spending after a country has already received a substantial negative shock.

As a result, national capacities to respond to global crises are highly uneven. Countries that are able to implement independent macroeconomic policies can take steps to mitigate backsliding on economic and social rights due to economic shocks. Meanwhile, other countries are obliged to adopt macroeconomic policies that contribute to, rather than alleviate, such retrogression. The options for conducting independent macroeconomic policy are particularly constrained in post-conflict countries (see Box 4.7).

## BOX 4.7

#### Constraints on macroeconomic policy in post-conflict settings

Conflicts undermine the normal functioning of economies and destroy the institutional infrastructure needed to implement macroeconomic policies. Effective macroeconomic management requires that certain key institutions are in place, but in post-conflict situations those institutions have often been damaged or destroyed. Macroeconomic strategies for post-conflict countries must therefore rebuild many of the institutions that are often taken for granted elsewhere.

Consider Liberia, which emerged from over a decade of violent civil war in 2003. The macroeconomic toolkit had been severely depleted, and a huge gap existed between the need for social spending and the government revenues that could be generated. Resources for government spending predominantly came from donor countries, with a very small role for policies to support domestic resource mobilization. The Government was required by the donors to meet a balanced budget requirement that drastically narrowed the scope for implementing fiscal policy—for example, using deficit financing to increase public spending when the 2008 financial crisis negatively impacted the economy through rapidly falling commodity prices. One instrument of monetary policy involves the buying and selling of government bonds to influence the money supply, but a well-functioning bond market did not exist. This not only restricted the ability of the Government to borrow domestically, it also limited the scope of monetary policy. Monetary policy was further constrained by the use of the US dollar as the currency for many transactions.

Part of the reconstruction effort in post-conflict situations must involve institutional development to allow countries to pursue independent macroeconomic policies—such as creating a functioning bond market or setting up an effective system for administering tax policies. Donors should also relax conditionalities that bar a country from implementing its own macroeconomic policies. This kind of institutional development should explicitly incorporate gender equality as a goal and women's participation as an essential part of efforts to rehabilitate macroeconomic policy-making.<sup>130</sup>

The lack of global coordination also affects the ability of governments to mobilize the maximum of available resources. Countries that act as tax havens, maintaining low tax rates, facilitate tax avoidance and evasion. Multinational corporations use a variety of accounting techniques, including 'transfer pricing', to suggest that their profits are accruing in tax havens and thereby to lower their overall contribution.<sup>131</sup> Estimates of the annual tax revenue lost to developing countries due to trade mispricing put it at between \$98 and \$106 billion, nearly \$20 billion more than the annual capital costs needed to achieve universal water and sanitation coverage by 2015.<sup>132</sup>

#### Trade agreements limit policy space

Policy space is further limited by a growing number of multilateral and bilateral trade agreements, which increasingly incorporate provisions involving foreign investment and services that protect the rights of transnational business in ways that make it more difficult to realize the rights of individuals. Since the mid-1990s, over 200 regional trade agreements (RTAs) have been signed, with provisions covering trade in services and foreign investment that typically set limits on regulatory actions by governments and create barriers to the expansion of public services. These agreements sometimes involve sales of state assets and greater economic deregulation, based on the assumption that the private sector is more efficient and better for growth. Many such

agreements require commercial interests to be compensated when public services are expanded into new areas or when privatization is reversed.

The liberalization of trade in services promoted by such trade agreements has particularly negative implications for unpaid work.<sup>133</sup> As services such as water, health care or public transportation come to rely on market-based user fees, an unequal structure of access emerges with poor households marginalized or excluded. This leads to women and girls spending more time on daily livelihood activities such as fetching clean water, cooking and caring for the ill, young or frail elderly.

Trade agreements have led to challenges to national health policies by private investors in, for example, Poland and Slovakia.<sup>134</sup> Elsewhere, as in the Plurinational State of Bolivia, governments have resisted attempts by private investors to sue them under the rules of trade agreements following contract cancellations. In 1999, the Government of the Plurinational State of Bolivia privatized the municipal water system in Cochabamba, granting a 40-year contract to Bechtel, a multinational based in the United States. It subsequently cancelled the contract in the face of widespread protest due to the company's failure to supply adequate water, especially to poor communities. Bechtel then sued for compensation under a bilateral investment

treaty between the Plurinational State of Bolivia and the Netherlands. Finally, in 2006, Bechtel settled for a token amount in the wake of an international campaign against the company.<sup>135</sup>

In their responses to the 2008 financial crisis, European and North American government measures such as massive financial bailouts and subsidies to automakers transgressed the terms of trade agreements, underlining the limits that agreements place on policy space.<sup>136</sup>

## A RIGHTS-BASED FRAMEWORK FOR GLOBAL ECONOMIC GOVERNANCE

From a human rights perspective, international cooperation is essential for supporting individual States' ability to meet their obligations to protect, respect and fulfil rights. The ICESCR recognizes that a country has obligations with regard to the realization of economic and social rights beyond its borders. However, it does not define how this obligation is to be interpreted or applied and, as a result, international assistance' is often interpreted narrowly as the obligation of high-income countries to provide ODA to poor countries. 138

To be sure, ODA can be an important source of budget support for low- and middle-income countries and represents one channel through which international assistance and co-operation can contribute to mobilizing resources for improving gender equality and realizing economic and social rights. However, whether ODA contributes to the realization of rights varies depending on how it is used. It may be restricted to specific uses or by-pass governments altogether; it may be tied to imports of goods and services from donor countries that limit its effect on the domestic economy; and significant amounts of donor funds could serve as a disincentive for governments to increase the effectiveness of their tax systems for mobilizing domestic resources.<sup>139</sup>

While ODA remains a potentially effective means through which resources can be mobilized at the global level, international law implies a broader commitment to international cooperation, although the extent of this cooperation with regard to economic and social rights has not been clearly spelled out.<sup>140</sup>

Global economic governance describes the set of institutions and relationships that structure

the actions of states and private agents across international borders. Current institutions of global economic governance are characterized by unequal power relationships that determine the space within which national governments can act, and not all players have an equal voice.<sup>141</sup> Indeed, most existing institutions of global governance—for instance, the IMF, the World Bank, the G20, the United Nations and the World Trade Organization—exhibit clear power dynamics.<sup>142</sup> Women's representation in the top decisionmaking bodies of these governance institutions is at best low and in some cases negligible (see Figure 4.8). Representation of women is, of course, no guarantee that issues of gender equality will be taken up in policy discussions and decision-making processes. However, a lack of representation itself reveals a serious source of gender inequality and reduces the likelihood that other gender inequalities in global macroeconomic policy will be corrected.

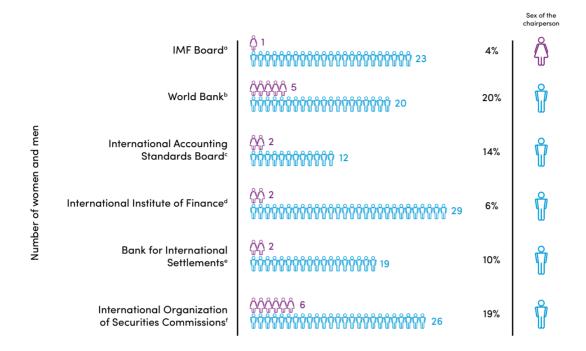
The current system of global governance exacerbates, rather than mitigates, the problems with macroeconomic policy, reinforcing the divide between 'social policy' and 'economic policy' and the lack of attention to distributive outcomes, including persistent gender inequalities. Due to their links with international economic institutions, state agencies such as central banks and ministries of finance have gained in influence in recent years relative to those associated with social, rather than economic, policies.<sup>143</sup> This 'internationalization of the state, whereby state institutions are increasingly attuned to global economic relationships rather than domestic policy concerns, exacerbates the biases towards and within macroeconomic policy.<sup>144</sup> Investment in human development, social policy, unpaid care and domestic work and gender equality are considered domestic policy issues and are therefore not prioritized in global economic policy forums such as the G20.145

Global cooperation for the realization of economic and social rights could be achieved through the universal acceptance of extraterritorial obligations of governments with regard to the realization of rights beyond their own borders, as outlined in the Maastricht Principles (see Box 4.8), which include consideration of the roles of transnational corporations, non-government al organizations and intergovernmental institutions.

Figure 4.8

Sex composition of board of directors for select intergovernmental and private financial and regulatory institutions, 2014

→ Women are under-represented in key institutions of global economic governance



Source: a. IMF Board of Directors as of April 2014. b. World Bank's Public Information Centre. c. IAS Plus 2015. d. IIF 2015. e. BIS 2015. f. IOSCO 2015.

## BOX 4.8

#### Maastricht Principles, extraterritorial obligations and global economic governance

In 2011, a group of experts on international law and human rights developed a core set of principles on extraterritorial obligations in the area of economic, social and cultural rights. The result was the Maastricht Principles, which recognize that the policies adopted by governments affect the realization of rights beyond their own borders. The preamble to the Principles states:

'The human rights of individuals, groups and peoples are affected by and dependent on the extraterritorial acts and omissions of States. The advent of economic globalization in particular, has meant that States and other global actors exert considerable influence on the realization of economic, social and cultural rights across the world.'146

The Maastricht Principles reaffirm the existing framework for economic, social and cultural rights—as reflected in the Universal Declaration of Human Rights, the ICESCR and other international

agreements—but they go further by elaborating the concept of extraterritorial obligations with regard to jurisdiction, government responsibilities and human rights obligations. They are not currently binding for governments but represent a careful interpretation of the extraterritorial human rights obligations of States based on existing international law.<sup>147</sup>

The Principles lay out the extraterritorial dimensions of the obligations to respect, protect and fulfil rights.

**The obligation to respect:** A government may not interfere with the enjoyment of economic and social rights outside of the State's territory (principles 20 and 21). Direct interference refers to conduct by the government itself that impairs the realization of rights. Indirect interference refers to actions by one government that undermine the ability of another government to comply with human rights obligations. This can happen, for instance, if the policies of one government affect the choices available to another government in ways that undermine the realization of rights.

**The obligation to protect:** The obligation to protect includes the obligation to establish a regulatory environment that prevents international organizations, transnational corporations and individuals from taking actions that undermine the realization of rights beyond a State's borders. These extraterritorial obligations include omissions by the State, such as one State's failure to adequately regulate the actions of third parties in ways that have negative consequences for rights elsewhere (principle 20). The failure to adequately regulate financial markets in the United States, which contributed to the 2008 global economic crisis, is an example of this kind of omission.

**The obligation to fulfil:** Governments should create an environment conducive to realizing rights through their own policy choices and through international cooperation in a range of areas: international trade, investment, finance, taxation, environmental protection and development cooperation (principle 29). International coordination includes actions within international organizations—such as the United Nations, the World Bank, the IMF and the World Trade Organization—that contribute to the fulfilment of rights within and beyond each State's territory.

#### Recommendations

Transforming macroeconomic policy for the achievement of substantive equality requires more and better global coordination and changes to global governance institutions. Grounded in international law, the Maastricht Principles provide a foundation on which to build a rights-based system of global governance that would allow for a coordinated approach to macroeconomic policies. To move forward, countries should:

 Formally adopt a common approach to extraterritorial obligations and global cooperation, based on the Maastricht Principles, to improve global governance for the realization of economic and social rights

- Proceed to concretize the mechanisms for the effective application of these extraterritorial obligations, based on the Maastricht Principles
- Adopt a coordinated approach to tax policy to eliminate tax havens and to reduce tax avoidance and evasion
- Ensure that international trade and investment agreements do not curtail policy space in a way that undermines substantive equality and the realization of rights
- Improve women's representation in leadership positions of global economic governance institutions.

## CONCLUSIONS

Improving substantive equality for women and realizing their human rights require a rethinking of macroeconomics. Changes at the macroeconomic level affect women's socio-economic disadvantage and the stigma, stereotypes and violence women face. Moreover, macroeconomic policy-making typically excludes women's voice. At the same time, although macroeconomic policy can create a favourable environment for substantive equality and relax constraints on other policy efforts, it is important to recognize that it cannot achieve these goals by itself. It must be coordinated with the other policy areas highlighted in this Report, in particular employment, social protection and social services.

If macroeconomic policy is to support substantive equality, it should comply with human rights obligations, both nationally and internationally, paying particular regard to the immediate obligations for non-discrimination and equality and ensuring that everyone enjoys the minimum essential level of economic and social rights. It must support, rather than undermine, efforts to redress women's socio-economic disadvantage through employment policies, social protections and social services. This involves considering a broader set of goals and indicators—for example, considering potential trade-offs between maintaining very low rates of inflation and employment outcomes. It also requires ensuring that sufficient resources are available to support the realization of human rights. Governments should pursue strategies for expanding fiscal space by improving the efficiency of tax collection, enlarging the range of tax instruments and reprioritizing government expenditures. Debtfinanced fiscal expansions can be sustainable when used to finance employment programmes and social investments with long-term economic returns.

Macroeconomic policy processes and institutions at the national and international levels should be opened up and made more transparent, participatory and accountable on an equal basis to women and men. Governments should adopt measures to increase women's presence in macroeconomic decision-making bodies, including central banks and ministries of finance. Information on budgets and monetary policy decisions must be publicly available and readily accessible. Meaningful participation requires that channels be created to enable dialogue with civil society organizations, women's groups and non-governmental organizations.

As part of the commitment to non-discrimination and equality, macroeconomic policy-making should incorporate distributive impact analyses. This a would allow macroeconomic policies to be evaluated in terms of their impacts on women's socio-economic disadvantage. Specifically, there is a need to analyse the effects that public spending, tax policy and monetary policy have on gender equality. When gender inequalities are uncovered, such as in the case of an unequal impact of tax policies, governments must take steps to correct these imbalances.

Finally, the development of human potential and the need to redistribute the burden of unpaid work should be at the heart of macroeconomic policy. Resources, both public and private, dedicated to developing human potential represent a form of investment with long-term returns. The macroeconomic contributions of social policy and unpaid care work need to be explicitly recognized and incorporated into macroeconomic measurement and concepts, policy formulation and the assessment of outcomes with regard to gender equality and the realization of human rights.





# COUNTING WOMEN IN

Putting gender equality at the heart of governance in Morocco

When Mohamed Chafiki, a senior official in the Moroccan finance ministry, speaks about gender equality, the passion in his voice is unmistakable. Ensuring every government decision is assessed for its gender impact has been a defining feature of his career. And by working hand-in-hand with key partner organizations from the world of gender and human rights, he has helped Morocco become one of the leading lights in the region.

"I have always thought that gender equality was at the heart of democracy, both for my country and around the world," he says from his office in Rabat. "I don't think we can have balance in life, or achieve happiness if there is not equality between the sexes."

Gender responsive budgeting - or GRB - can have a profound effect on women's lives and a country's development, explains Mohamed. "Morocco, like many countries in the region, suffers from widespread inequality," he says. "And in each instance it is women who pay the biggest price - in terms of poverty, exclusion and marginalization. Addressing these inequalities is also absolutely central to questions of democracy and human rights."

Mohamed Chafiki, of Morocco's Ministry of Economy and Finance

Photo: UN Women/Hassane Ouazzani Chahdi



First grade student at an elementary school in a Moroccan village Photo: World Bank

"You can't have an effective budget, and effective use of the public purse if you do not identify targets and consider the gender impact from the moment of policy conception"

In Morocco the gender impact of any policy is not an afterthought – it is considered right from the word go. Which means that when it comes to crucial policies such as universal education, targets are set for both sexes and the barriers which could prevent girls going to school are factored into the budgeting process. For example when a school is planned, money is put aside to ensure that there are adequate toilets that can be used by girls. Not only that, but in its efforts to improve access to running water, the government also collects information on the number of girls who have to collect water in rural areas, a burden that can prevent them from attending school.

"You can't have an effective budget, and an effective use of the public purse if you do not identify targets and consider the gender impact from the moment of policy conception," says Mohamed.

The road to becoming fully gender responsive has been long. Morocco began looking at the impact of gender in budgets in 2002, outlining a strategy, training public servants and creating technical tools. Since 2005 Morocco has produced a gender report providing a vital tool to ensure accountability and in 2007 the Prime Minister of Morocco sent a letter to all departments urging them to take up GRB. Currently, a total of 27 departments, accounting for more than 80 per cent of the government's budget, have adopted the tool.

A new landmark was reached in 2014, with the passing of a new finance law, which legally obliges the government to consider gender throughout the budget process.

"Since 2002 we have seen a pragmatic move forward – there have been constraints, there have been those who have attempted to take us backwards, but whereas GRB was informal before, now it is enshrined in law," says Mohamed.

From a legal perspective, huge progress in women's rights has also been made. A major advance was achieved in 2004 with the passing of a new family law which guaranteed equality of the sexes in marriage. In the same year, Morocco's new labour code spelt out women's rights to maternity leave. Meanwhile, the confederation of Moroccan businesses (CGEM) has produced guidance to its members to make crèches available in workplaces to support working mothers.

"We have to reflect on every serious measure to make sure women can access work, while at the same time making sure there is a balance between family and professional life," Mohamed said.

In 2011, the country passed a new constitution guaranteeing gender equality in civil, political, economic, social, cultural and environmental rights. In the same year, Morocco removed several of its reservations to CEDAW, in relation to women's rights to nationality and to rights within marriage and the family.

Mohamed is quick to point out that this progress is not down to the work of government technocrats, but women's rights campaigners who have been a formidable force. "Everything I personally did, and we achieved in government was a homage to the groups fighting for women's rights."

Rabéa Naciri, former president of the *Association Démocratique du Femmes du Maroc* (ADFM), explains that women's rights groups were central to introducing the concept of GRB.

"Women's groups have been behind practically every reform made in Morocco. We didn't just demand - we came up with solutions - and after, we mobilized in order to get reforms," she says.

Rabéa urges other women's groups around the world to focus on GRB as a tool for promoting gender equality. "Budgeting is not technical - it is political," she says. "People make you think it's too complicated - that's not true. It's a mechanism for holding governments to account - so it is incredibly important."

The next frontier for Morocco is to measure how time is spent in each household, so women's unpaid work can be taken into account in policymaking. "It's a fundamental problem that part of society is working and yet not being paid," says Mohamed.

In Morocco women form only 27 per cent of the labour force. "That's not to say they don't work, but their work

is not recognized. How can we hope to catch up with developed nations? Only by unleashing the earning and economic potential of those women."

"Budgeting is not technical – it is political."



Photo: UN Women/Hassane Ouazzani Chahdi

Story: Alexandra Topping. For more information on Gender responsive budgeting in Morocco see UN Women 2014c.

# MOVING FORWARD: AN AGENDA FOR PUBLIC ACTION

Across a sweeping range of issues, women's movements, working with other key actors, have succeeded in bringing about significant change in the recognition of women's equal rights in laws as well as in policies. In a majority of countries today, there are no legal barriers to prevent women from getting a job or pursuing a trade or profession in the same way as men, from owning and inheriting land and housing in their own name, from receiving a pension or from having access to a wide range of services, including education and health care.

And yet, it is hard to think of a country where income, property ownership, social security entitlements, paid and unpaid work, leisure and power are equally distributed between women and men.

What this Report has shown is that these inequalities are not random outcomes of an otherwise benign and gender-neutral economy and society. Rather, they are wired into the ways in which economic, social and political structures work. To achieve substantive equality, so that women can enjoy their rights in practice, it is not enough to do away with direct discrimination. There is a need to go much further to eliminate indirect forms of discrimination and the structural barriers that have the effect, if not always the intention, of producing unequal outcomes.

This more profound task is a necessity for the 21st century because gender equality is a human rights

obligation that remains vastly unfulfilled. It is also a development imperative: the growing inequalities between social groups, and between rich and poor women, undermine development by wasting human capabilities and talents, hindering economic dynamism and threatening social cohesion.

Substantive equality for women is within reach: the experience of numerous countries, documented in this Report, shows that the right mix of economic and social policies—working in tandem and developed with the participation of different social groups—can significantly reduce gender disparities and support strong economies and societies more broadly.

As this Report goes to press, momentum is building in the intergovernmental negotiations on financing for sustainable development for the post-2015 era. The Open Working Group of the General Assembly (OWG) on Sustainable Development Goals (SDGs) has articulated a vision of a world that is 'just, equitable and inclusive',' making clear that gender equality and women's and girls' empowerment are central to this urgent endeavour.

Human rights standards—set out in various international treaties that almost all governments have signed—are an enormous resource in helping the global community move forward. In particular they provide a substantive understanding of gender

equality, emphasizing women's practical enjoyment of their rights. Human rights principles also underline the duty of governments to raise sufficient resources, allocate them in ways that meet the obligations of non-discrimination and equality, and ensure transparency and democratic participation in the deliberation of budget processes.

The framework for advancing substantive equality for women set out in this report draws on existing human rights standards and is intended to help governments and other policy makers shape concrete measures needed to address the specific challenges of gender inequality. Action is required along three dimensions: redressing women's socioeconomic disadvantage; addressing stereotyping, stigma and violence; and strengthening women's agency, voice and participation. Together, progress on these three dimensions can transform existing structures and institutions and, in turn, the lives of women and girls around the world.

Progress towards substantive equality should be measured against how inclusive it is of the rights of all women and girls, especially those from marginalized groups. When the most disadvantaged are able to share both paid and unpaid work with men and boys in their families and communities and enjoy an adequate standard of living; when they can live a life that is free from stereotyping, stigma and violence; and when they are able to participate meaningfully in the decisions that affect their lives, then it is possible to speak of lasting transformation towards substantive equality.

## TRANSFORMING ECONOMIES, REALIZING RIGHTS: 10 PRIORITIES FOR PUBLIC ACTION

Ten priorities for public action are set out below. They span the imperatives to create decent work, to implement gender-responsive social policies, and to adopt a rights-based macroeconomic policy framework. They highlight the need for resource mobilization, an enabling global environment, support for women's organizing and an expanded evidence base on women's economic and social rights, in order to achieve substantive equality. These are priorities primarily for governments, as

the arbiters of economic and social rights, but they are also relevant for international organizations, the private sector, employers, donors, civil society organizations, such as trade unions, and women's organizations.

Not every recommendation is appropriate for all countries, and the capacity of States to advance substantive equality for women differs according to their size and level of development. The 'starting points' are also very different, with some regions having advanced significantly towards gender equality in a number of areas while others are lagging behind. Human rights treaties make it clear that there are core obligations that States must realize immediately, including non-discrimination and equality in the enjoyment of rights, as well as meeting minimum essential levels of rights, particularly in relation to food, education, health and housing. States must also ensure that rights are realized progressively over time and guard against their erosion. But, within this framework, there is scope for countries to identify their own paths and policy choices for achieving substantive equality for women.

Low-income, primarily agrarian economies with serious deficits in basic social services might choose to focus on expanding access to safe drinking water, sanitation and accessible public health services, particularly in rural areas. Where women are predominantly self-employed, governments might prioritize investments in infrastructure, institutional credit and marketing facilities, as well as the extension of social protection, to support the viability of their enterprises and the sustainability of their livelihoods. Middle- and high-income countries, on the other hand, might place greater emphasis on work-family conciliation policies, including parental leave and child and elderly care services, and use real minimum wage increases to reduce income inequality and gender wage gaps at the bottom of the income hierarchy. In the current context of austerity it is critical for all States, regardless of their income level, to safeguard social protection and the services that are essential to women's enjoyment of their rights.

The following 10 policy priorities should be deliberated and fine-tuned through open dialogue involving the active participation of civil society organizations representing the interests of women and girls, especially the most disadvantaged.

#### 1. Create more and better jobs for women

Income from work is a foundation for people's livelihoods and life chances. However, at global level, women's labour force participation has stalled. In addition, economic policies have failed to create enough decent jobs, making it difficult for people to work their way out of poverty. This is particularly true for women, who are overrepresented among those in precarious, informal and low-wage employment. A number of concrete measures are needed to create more and better jobs for women:

- Designing macroeconomic policies that stimulate economic activity and increase demand for labour, rather than focusing on an overly narrow set of targets such as maintaining inflation at very low levels
- Investing in public services to create decent jobs in health, education, child and elderly care, public administration and agricultural extension services
- Increasing the viability of, and returns to, selfemployment by investing in transport and other infrastructure, access to markets, training and subsidized credit
- Involving women informal workers in urban planning and decision-making to ensure that city environments are conducive to their work and provide decent and safe working conditions
- Promoting joint land titling, extension services, input subsidies and measures to increase access to markets for women small-scale farmers.

## 2. Reduce occupational segregation and gender pay gaps

Gender-based occupational segregation is pervasive across all regions and a key factor in perpetuating gender pay gaps. Without redressing women's socio-economic disadvantage resulting from occupational segregation and unequal earnings, substantive equality will remain out of reach. Public action must address the root causes of occupational segregation, including differences in education, training and experience as well as deeply ingrained stereotypes about women and men's roles in society by:

- Properly valuing female-dominated occupations, including care occupations, so that levels of remuneration are commensurate to workers' skills and the contribution of their work to well-functioning economies and societies more broadly
- Promoting education, including basic literacy for adult women, on-the-job training, including in non-traditional skills, and mentoring to enable women to move up the occupational ladder
- Providing career advice for young women and encouragement to study science, technology, engineering and mathematics (STEM) and other male-dominated subjects, as well as access to technical and vocational education and training, complete with support for unpaid care responsibilities
- Addressing pervasive sexual harassment and violence in the workplace through specific laws, training for staff, adequate grievance procedures and support for women to take their cases through the justice system
- Using targets and quotas to increase women's representation in male-dominated occupations, including in decision-making roles in the public sector.

## 3. Strengthen women's income security throughout the life cycle

Due to their unequal employment opportunities and predominance in low-paid occupations, women are particularly vulnerable to economic insecurity and financial dependence. Household surveys show that women of prime working age are more likely than men to live in a poor household, in 41 out of 75 countries with data. Properly designed fiscal, wage and social protection policies—including minimum wages, family and child allowances and old-age pensions—can be powerful tools to reduce poverty, redress women's socio-economic disadvantage and guarantee their right to an adequate standard of living. These are particularly important in the context of changing demographic, family and household structures and in the face of economic shocks. Concrete steps can be taken to strengthen women's income security by:

- Providing access to unemployment protection, including through public works programmes, and putting a floor under wages through welldesigned minimum wage policies, which are also shown to reduce gender pay gaps
- Providing child allowances to support families with the costs of raising children as well as non-contributory pensions to ensure women's income security in old age
- Making social transfers unconditional and universal where possible to avoid stigma and stereotyping
- Ensuring cash transfer programmes have women's rights at their heart by involving gender equality advocates in their design and by using them as a mechanism for providing skills training and access to services that enable women's empowerment
- Reforming contributory pension systems to reduce gender gaps in access and benefit levels, including through the introduction of

- care credits to compensate for contributions 'lost' during periods out of the labour force looking after dependents
- Ensuring that all benefit levels are regularly adjusted to increases in the cost of living.

## 4. Recognize, reduce and redistribute unpaid care and domestic work

Unpaid care and domestic work contribute to economic development and human well-being through nurturing people who are fit, productive and capable of learning and creativity. But the burden of doing this work is unequally distributed. In the absence of adequate support for care services, women's disproportionate responsibility for unpaid care and domestic work reinforces their socio-economic disadvantage by constraining their access to education, health care and paid work as well as their participation in political and cultural life. In order to achieve substantive equality for women, unpaid care and domestic work need to be recognized, reduced and redistributed by:

- Scaling up investments in basic infrastructure, including water and sanitation facilities that are accessible, affordable and meet quality standards
- Strengthening basic social services, such as education and health, that complement unpaid caregiving and are an important source of employment for women
- Providing support to unpaid care givers, ensuring that they have a voice in health policy-making and recognizing them as part of, but not a substitute for, strong public care systems
- Providing accessible, affordable and quality child and elderly care that is responsive to the needs of working parents and other unpaid caregivers

 Working towards a comprehensive paid leave system, including maternity, paternity and parental leave, available to all workers, including those in informal employment, with special incentives for fathers to take up their share.

## 5. Invest in gender-responsive social services

Social services are essential for the realization of women's rights and the achievement of substantive equality in many areas. Without adequate health services, for example, women and girls struggle to realize their sexual and reproductive rights. And without affordable childcare options, women's right to work is constrained. Investment in public services must to be scaled up and their delivery transformed to respond to women's rights. Concrete steps include:

- Substantially increasing investments in public services, including health, water and sanitation and care services, and ensuring their affordability by replacing user fees with collective forms of financing—for example, through social security or general taxation
- Working towards universal access to affordable health care through national health systems or the effective combination of insurance contributions and public funding
- Bringing essential health-care services closer to women through community health workers and mobile clinics
- Providing integrated services to address violence against women as well as comprehensive sexual and reproductive health services., including family planning, information and education
- Scaling up the reach and quality of care services for children and dependent adults, including people with disabilities and the frail elderly
- Promoting positive relations between those using care services and service-providers by

creating awareness about women's rights among staff, providing incentives for them to respect women's rights and ensuring the adequacy of their pay and conditions of work.

## 6. Maximize resources for the achievement of substantive equality

Progress towards substantive equality requires sufficient resources to be raised and allocated to the realization of women's rights. Studies show that basic levels of social protection are affordable even for low-income countries: government revenues vary widely among countries with similar levels of gross domestic product (GDP), which shows that all countries can raise resources. But funding a comprehensive policy agenda for substantive equality will require further resource mobilization as well as making sure that funds are raised and allocated to the benefit of women and girls. Concrete measures for governments include:

- Reprioritizing expenditure, for example by redirecting military spending to genderresponsive public services
- Raising additional revenue through general taxation by enforcing existing tax obligations and expanding the overall tax base, being attentive to the distributive consequences.
   Income and property taxes, and taxes on luxury items, are generally more progressive than indirect taxes, such as value-added tax (VAT), which can also be made less regressive by exempting basic goods and services.
- Borrowing at domestic and international level for investments in education, health and care services which strengthen human capacities.
   Just like investments in infrastructure, social investments generate future pay-offs, including a skilled and healthy workforce
- Ensuring revenue is raised from the utilization of natural resources, through measures such as royalties, and earmarking funds to spend on social protection and social services

 Implementing gender-responsive approaches to budgeting to ensure that policies for mobilizing resources and allocating expenditure are fair in their impact on income distribution and supportive of women's rights.

## 7. Support women's organizations to claim rights and shape policy agendas at all levels

Women's collective action is key to the achievement of substantive equality. It is most effective when women's rights advocates in grassroots and civil society organizations, think tanks and university departments can build strategic alliances with actors in political parties, state bureaucracies and regional and global institutions. This work demands judgment, skill, agility and persistence on the part of advocates, as well as access to information, policy debates and decision–making processes. Women's agency, voice and participation in these processes can be strengthened by:

- Ensuring a conducive legal framework for women's organizing, including measures to protect space for civil society advocacy on women's rights and the right to form and join trade unions
- Scaling up funding for women's organizations
  to engage in policy advocacy with their
  governments, including an increase in core and
  multi-year funding—an area where private
  and bilateral donors, as well as international
  organizations, have an important part to play
- Ensuring that women are equally represented in leadership positions in trade unions and other social movements, and that women's rights issues are prioritized in collective bargaining processes
- Supporting the creation of feminist knowledge on key policy issues—such as monetary policy, pension system design or health sector reform that are fundamentally important to women's lives but often require a specialized technical understanding of the field

- Facilitating capacity building among women's organization to advocate for policy change by, for example, funding training on the gender implications of economic and social policies
- Creating feedback loops from policy implementation through social audits by women's organizations and service users to improve the performance and gender responsiveness of government regulation, social protection and social services.

## 8. Create an enabling global environment for the realization of women's rights

Global economic integration has constrained the ability of governments, to varying degrees, to use macroeconomic policy to create an enabling environment for the realization of economic and social rights. For example, it is difficult for developing countries to mobilize resources when other countries act as tax havens or maintain very low tax regimes. The current system of global governance reinforces the divide between economic and social policy and the lack of attention to distributive outcomes, including gender inequalities. Investment in human development and gender equality are considered domestic policy issues and are therefore not prioritized in global economic policy forums. Concrete measures to create an enabling global environment for the achievement of substantive equality for women include:

- Promoting economic stability and preventing shocks and crises, which always hit the poorest hardest through macro-prudential policies, which aim to mitigate economic volatility and the risk of financial crisis, as well as capital controls and better regulation of international financial markets
- Improving global coordination to eliminate tax havens and to reduce tax avoidance and tax competition in order to enable countries to mobilize resources more effectively in a globalized context

- Ensuring that international trade and investment agreements do not curtail policy space in a way that undermines the realization of women's rights by, for example, creating barriers to the expansion of public health services or public transportation
- Increasing the accountability of global economic and financial institutions for the distributive impacts of their actions, including on gender equality
- Formally adopting a common approach, based on the Maastricht Principles, to extraterritorial obligations of States, transnational corporations and international institutions
- Democratizing the institutions of global economic governance by amplifying the voices of poorer countries and civil society organizations in decisions that affect them.

## 9. Use human rights standards to shape policies and catalyse change

This report underlineds the imperative of bridging the gap between global human rights standards, on the one hand, and policies to advance women's rights, on the other. By defining substantive equality, the international human rights system has underscored that equality should be understood in relation to outcomes as well as to opportunities, pointing to the structural causes of inequality and setting out the obligations of States to address them.

The human rights system including the Human Rights Council, treaty bodies, special rapporteurs, and national and regional human rights bodies can further support governments to formulate and monitor policies to meet their obligations and realize substantive equality for women by:

 Providing guidance on how the recognition, reduction and redistribution of unpaid care and domestic work can be advanced through economic and social policies

- Providing clarification and guidance on how macroeconomic policies can support, rather than constrain, women's enjoyment of their rights
- Proposing concrete steps as to how the implementation of social protection floors at the national level can ensure that women are able to enjoy their right to social security on an equal basis with men.

## 10. Generate evidence to assess progress on women's economic and social rights

Data gaps on women's economic and social rights remain very large. In view of the monitoring requirements for the post-2015 development agenda, there have been calls for a 'data revolution'. This 'data revolution' needs to be engendered, to enable the production of more and better evidence, disaggregated by sex, socioeconomic status, geographical location, race and ethnicity, to capture the multiple and intersecting inequalities that women face.

There is a need for coordinated support and funding from donors and governments to national statistical offices, especially those in low-income countries, to ensure the consistent and timely production of gender statistics in a wide range of areas. Priorities include:

- Complementing global poverty statistics with measures of women's access to personal income from labour market earnings or social protection as a proxy for their economic autonomy
- Regularly conducting time-use surveys and ensuring their comparability across countries and over time to assess the impact of public policies, economic shocks and environmental disasters on women's work burdens
- Increasing the number of countries that regularly collect sex-disaggregated statistics on informal employment

- Developing standards for the collection and analysis of statistics on gender pay gaps, including methodologies to capture gender inequalities in earnings from self-employment
- Supporting the ongoing development of new methodologies for the measurement of women's asset ownership and entrepreneurship
- Producing comparable, disaggregated statistics on the benefit levels of child and family allowances, unemployment benefits and old-age pensions
- Developing standards and methods for assessing the quality of social services, including their responsiveness to the rights of women and girls

- Conducting regular surveys on violence against women and girls based on globally agreed standards
- Investing in civil registration and vital systems to ensure that births and deaths are accurately recorded, in order to improve the quality and availability of data on maternal and child mortality
- Developing and funding other sources of evidence, including qualitative research, to capture dimensions of inequality that are not easily measurable but crucially shape women's and girls' enjoyment of rights, including stigma and deprivation of agency.

# ANNEXES

# MONITORING WOMEN'S ECONOMIC AND SOCIAL RIGHTS THE ROLE OF GENDER STATISTICS

Statistics and data are important tools for assessing the gender impacts and dimensions of economic and social policies. At the international level, substantive work on gender statistics can be traced back to the 1980s, following the proclamation of the United Nations Decade for Women: Equality, Development and Peace (1976–1985).1 Since then there have been important advances in related normative and technical standards. In 1995, the Beijing Declaration and Platform for Action included a strong call 'for generating and disseminating gender-disaggregated data and information for planning and evaluation'.2 More recently, in 2013, the United Nations Statistical Commission (UNSC) endorsed a minimum set of gender indicators to serve as a guide for the compilation of gender statistics;3 and, in response to a request from the United Nations General Assembly, adopted a core set of nine indicators on violence against women.4

Despite these advances, as each of the previous chapters and the following annex tables show, gender data gaps still exist in all areas and are particularly acute when it comes to measuring poverty and women's access to personal income or social protection; the quantity and quality of women's work, including on informal employment and time spent on unpaid care and domestic work; and women's participation in public and civic life and decision-making.

#### **CHALLENGES FOR GENDER STATISTICS**

In most developing countries, the production of gender statistics is predominantly in areas such as health, education and employment. Even in these areas, however, adequate, consistent and timely production of gender indicators is often lacking. On other issues that require more specialized surveys—such as time use, violence against women and girls, and voice and participation—data availability is even more limited.<sup>5</sup>

#### Labour market indicators

Labour force and other multipurpose household surveys are fairly well established, but their principal aim is to measure headline indicators such as labour force participation, employment and unemployment rates. This means that data on employment quality such as informality and wages—where gender differences are pronounced and more detailed questionnaires are needed—are not well captured.

As seen in Chapter 2, available data show that women are more likely than men to be in informal employment. However, documenting these gender disparities in different regions and over time is hampered by lack of regularly collected data for most countries. Over the last decade, only 47 countries have produced reliable estimates of informal employment by sex (see Annex 4) and very few have produced comparable data over time to enable a trend analysis.

Standard labour force surveys also tend to undercount the extent of women's employment, which is more likely to be seasonal, intermittent and informal than men's. Time-use surveys, which are not conducted regularly, are far better instruments to capture the full extent of women's paid and unpaid work. In India, for example, the 1998–1999 pilot time-use survey not only documented women's unpaid work but also found women's employment rates to be at least double those recorded in the regular labour force survey.<sup>7</sup>

#### Income and consumption data

The regular collection of income data for women and men in developing countries is also challenging. In countries where agricultural employment and/ or self-employment are the norm, it is difficult to get accurate information on sources of income. In agriculture in particular, because income varies widely according to the season, to get an accurate picture of annual income would require yearlong surveys that may be too expensive for national statistical offices. For these and other reasons, most developing countries collect household level consumption data in lieu of income data.<sup>8</sup>

Notwithstanding the difficulties in collecting income and consumption data, these data are used to derive headline poverty rates. Where both income and consumption data are collected at household level, attribution to individuals is impossible. In typical household surveys, the (self-identified)

most knowledgeable person in the household is interviewed, making these surveys ill-suited to capturing the gendered dimensions of income and consumption.<sup>9</sup> As a result, sex-disaggregated measures of poverty are scarce (see Box 1.4).

Indicators on women's access to their own income and the number of poor women for every 100 poor men (i.e. the gender composition of poor households) are two proxies for measuring women's poverty (see Annex 1). But these measures are still unable to take into account the distribution of resources within households. In households above the poverty line, resources may not be shared equitably between women and men; by the same token, even though a woman without her own income may lack financial independence and agency, she may still benefit from collective goods such as housing.

Social protection and social services Indicators related to access to social protection and social services are affected by similar limitations. For example, while the International Labour Organization (ILO) provides data on pension coverage by sex for a growing number of countries, the difficulties in measuring individual level income mean that comparative data on benefit levels are not widely available. This can hide significant income disparities between older women and men, particularly in countries with contributory systems. Similarly, because indicators such as health expenditure are calculated on a per capita basis using aggregate household expenditure, they are likely to mask any intrahousehold gender differences.

In terms of access to basic services, most of these are collective goods (e.g., water, electricity) that are consumed by all members, making disaggregation by sex difficult. However, both consumption and provisioning of collective goods have gender dimensions. As discussed in Chapter 3, women and girls are typically in charge of collecting water and fuel, and using them to prepare meals and for other unpaid care and domestic work, for the benefit of all household members. Lack of access to water, and distance

from water sources, therefore affects women and girls to a greater extent than men and boys. This makes these indicators, along with indicators on the division of labour within the household (e.g., who is in charge of collecting water or firewood), essential for gender analysis.<sup>10</sup>

## THE PRODUCTION OF GENDER STATISTICS IS NOT ALWAYS PRIORITIZED

Lack of accurate statistics is partly the consequence of weak, under-resourced statistical systems, particularly in developing countries. However, gaps in gender statistics also arise from failure to prioritize the collection of these data: as recent reviews have shown, there is evidence of a vicious cycle whereby low availability of gender statistics leads to a lack of demand from policy makers and researchers, which in turn can reduce the incentive for their production.

In 2013, a global review of gender statistics programmes in 126 countries found that only 37 per cent had a coordinating body for gender statistics at the national level and only 13 per cent had a regular dedicated budget for the production of these data. Reviews of the implementation of the Beijing Platform for Action found that besides technical and financial constraints, a lack of political will and limited awareness of the importance of gathering data on gender equality are critical barriers to progress. 2

#### Policy priorities matter

The adoption of the Millennium Development Goals (MDGs) led to significant efforts to improve statistical capacity in developing countries, including on gender equality and women's empowerment, 13 but this was to the detriment of areas that were not included in the framework such as violence against women or unpaid care work.

Similarly, decades of neglect of agriculture in policy have been accompanied by large cutbacks in agricultural statistical services. <sup>14</sup> Given the importance of agriculture as a source of employment for women, particularly in South Asia and sub-Saharan Africa, lack of investment

in agricultural statistics leads to glaring gaps in knowledge of rural women's lives, notably on control over land and other productive assets and on access to extension services and credit.

#### The broader picture

The lack of reliable gender statistics cannot be separated from wider structural issues. For example, in the absence of adequate administrative data sources, data on the maternal mortality ratio mostly relies on estimates by international agencies, which are subject to high levels of uncertainty.<sup>15</sup>

Yet, the development of civil registration and vital statistics (CRVS) systems, which is necessary for adequately recording deaths, calls for investment beyond the statistical systems themselves: it requires health systems that can adequately record the exact cause of death.

According to the World Health Organization (WHO), globally an estimated 7.6 million children under the age of 5 died in 2010, but fewer than 2.7 per cent of those deaths were medically certified, assigned a cause of death by a health worker or recorded in an official database. This lack of basic information affects countries' capacity for effective health planning and management.<sup>16</sup>

## BREAKING THE CYCLE: AN AGENDA FOR IMPROVING GENDER STATISTICS

Given the monitoring requirements for the post-2015 development agenda, as well as the ongoing implementation of the Convention on the Elimination of All Forms of Discrimination against Women (CEDAW) and the Beijing Platform for Action, the need to produce more and better data, disaggregated by sex, socio-economic status, geographical location, race and ethnicity and other markers of disadvantage, as well as additional gender-sensitive indicators, is now greater than ever. The proposed Sustainable Development Goals (SDGs) and targets are far more expansive than the MDGs, so there are significant opportunities to improve gender statistics.

Filling gender data gaps does not always require new data collection. Annex 1, for example, uses existing household survey data to analyse the characteristics of poor households, shedding light on the factors that contribute to their poverty. The World Bank has also developed the Gender Data Navigator, a searchable inventory of gender-related questions found in survey and census questionnaires from low- and middle-income countries, providing easy access for researchers and policy makers.<sup>17</sup>

As well as making better use of existing data, action in the following areas is urgently needed to improve gender statistics.

#### Strong institutional mandates

Statistical systems need to be more responsive and accountable, and their institutional mandates, particularly with respect to gender equality, need to be strengthened. High-level commitments to gender equality in policy can help strengthen their mandates and ensure greater accountability and responsiveness. In some countries, this has been achieved through legislation that requires disaggregation of statistics by sex or the regular production of gender statistics.

In South Africa, for example, the Statistical Act of 1999 includes a provision that requires production of statistics to be sensitive to gender, disability and other socio-economic characteristics. <sup>18</sup> In other countries, gender equality legislation includes specific provisions on gender statistics. In Spain, for example, the 2007 Organic Law for the Effective Equality of Men and Women includes provisions on the need to increase sample sizes, to systematically include sex disaggregation and to add new indicators to enhance the measurement of gender equality. <sup>19</sup> Such requirements can help to ensure that the statistics produced are used to inform policy, generating demand and contributing to regular user-producer dialogues.

Strengthening the mandates of national statistical systems also means protecting their funding and unique role, including from growing competition

from private data providers. In the context of the post-2015 development framework, large investments in statistical capacity are expected. New players, including private providers that specialize in data collection, are putting themselves forward as faster and cheaper alternatives to traditional statistical systems.

While fostering competition among different data providers can have some benefits, shifting resources to these players could weaken the capacity of national statistical systems. Furthermore, because data are a public good, an important function of national statistical systems is to ensure that the right to information as well as the right to have one's information protected are upheld, imperatives that may be in tension with the objectives of for-profit companies.

#### Better planning

Most statistical production is done in accordance with medium to long-term plans. In many low-income countries, a national strategy for the development of statistics (NSDS) provides an important opportunity to improve the production of gender statistics, which need to be incorporated into plans at an early stage.<sup>20</sup>

At the international level, the Partnership in Statistics for Development in the 21st Century (Paris21) Secretariat<sup>21</sup> supports countries to develop and implement their respective plans, and has an important role to play in ensuring that gender statistics feature strongly.<sup>22</sup> To improve the implementation of these national plans, resources are needed, including donor support for developing countries. Such support must be consistent, predictable, well-coordinated and consistent with the priorities of receiving countries to ensure the sustainability and quality of data production.<sup>23</sup>

## Harmonizing and developing new methodologies

In recent years, a number of methodological guides on the production of gender statistics have been developed including on gender analysis of censuses, time use and violence against women and girls, among others.<sup>24</sup> These resources can greatly improve the production of gender statistics.

In some cases, new methodological work is needed. Evidence and Data for Gender Equality (EDGE) is a three-year initiative led by the United Nations Statistics Division and UN Women, in collaboration with the Food and Agriculture Organization of the United Nations, the World Bank, the Asian Development Bank, the African Development Bank and the Organisation for Economic Co-operation and Development (OECD). EDGE aims to provide a platform for international data and metadata compilation covering basic health, education and employment indicators, but it is also developing new standards and guidelines for gendersensitive measurement of ownership of assets and entrepreneurship. EDGE is piloting data collection in several countries.<sup>25</sup> A similar initiative is Data2X, which is a global partnership that aims to fill data gaps in five areas: health, education, economic opportunities, political participation and human security.26

Additional methodological work is needed in a number of other areas. One example is the measurement of gender pay gaps. Besides the difficulties in measuring these gaps for self-employed workers, the raw unadjusted gender pay gap, as presented in Annex 4, captures the difference between men's and women's earnings but does not tell us enough about the underlying drivers of gender inequality in pay. For example, as highlighted in Chapter 2, the gender pay gap often increases once education is accounted for. Declining

wage gaps in some countries may therefore be the result of women's increasing levels of education while other forms of gender discrimination remain unchanged. Context specific factors – not only women and men's varying levels of education, but also related to types of employment, hours worked, and institutional and policy environments – can also make cross-country comparisons of the unadjusted pay gap difficult.

The measurement of women's voice and participation also needs some work. Household surveys usually include questions for women about decision-making at the household level, which provide valuable insights into women's voice and agency in their daily lives. Women's political participation, however, is currently measured using the percentage of women in national parliaments, which does not reveal anything about the impact of women's representation on policy or about women's decision-making in other spaces, including in local governments or civil society organizations.

As shown throughout this report, women's movements play a critical part in catalysing change, so measuring the strength and impact of these must be a central component of understanding women's voice and participation. However, because such measures are inherently qualitative, developing indicators that are comparable across countries is difficult. Greater collaboration between statistical offices, researchers (both quantitative and qualitative) and civil society is necessary to develop better indicators that can capture processes of social transformation.

## NOTE TO THE TABLES

The Annex presents six statistical tables with select indicators on broad thematic areas—poverty, education, rights at work, right to work and social security—to complement data used in the report. One further table presents the current state of ratifications of CEDAW and its optional protocol and reservations entered by Member States to the Convention.

Data sources and definition of indicators
Unless otherwise specified, data used for compilation
of the Annex tables are from international agencies
with the mandate, resources and expertise to collect,
harmonize and compile national data for crosscountry comparison. The main sources of indicators
and their definitions are presented at the bottom of
each table. The cut-off date for data updates used in
the tables is March 2015.

## Discrepancies between national and international data sources

In some cases, national estimates of an indicator differ from those made by international agencies and presented in the tables. These discrepancies arise from three main factors: harmonization processes to make data comparable across countries; updates/revision periods of international agencies not coinciding with release of data by national statistical systems; and international agencies making estimates for missing data. Efforts by international agencies and their national counterparts to improve national coordination of data collection aim eventually to eliminate these discrepancies.

Regional groupings and aggregates
Regional groupings are based on UN Women's regional classifications (see Annex 7). Where possible, population-weighted regional and world averages for indicators are presented in the tables. Generally, an average is presented when data are

available for at least 50 per cent of countries in a region and/or represent about two thirds of the region's population.

#### Symbols

The following symbols are used in the tables:

- .. data are not available
- indicates where average is not applicable or where available data are insufficient to derive average.

0 or 0.0 nil or negligible

#### **DESCRIPTION OF ANNEX TABLES**

#### 1. Profile of the poorest households

The table focuses on the poorest 20 per cent of households. It looks at the gender composition of these households and compares how women and men within these households fare in term of key education, employment and poverty outcomes. It presents educational attainment by sex, employment status in the past 12 months, and earning status by sex. The number of women for every 100 men in poorest households is used to assess women's greater risk of poverty. In addition, the proportion of female-only households among the poorest households assesses whether female-only households (households with no male adults) are over-represented among the poorest 20 per cent.

#### 2. Realizing the right to education

The table contains indicators on participation in pre-primary education, means years of schooling attained by women and men aged 25 years and older, tertiary graduation by field of study, one proxy indicator for quality of education in primary and secondary schools (learner-teacher ratios) and government spending on education expressed as a

percentage of gross domestic product (GDP).

## 3. Rights at work: Laws, policies and working conditions

The table aims to assess how supportive the legal environment is for both women and men to engage in the labour market on an equal basis in an environment free from sexual harassment. It presents the following indicators: existence of legislation mandating equal pay for work of equal value, prohibiting discrimination in hiring on the basis of gender and prohibiting sexual harassment; length of paid maternity leave and proportion of earnings paid during such leave; duration of paternity leave and whether paid or not; and time spent on unpaid care and domestic work and paid by women and men.

#### 4. Right to work: Opportunities and constraints

The table reflects the opportunities and constraints to female and male engagement in the labour market. It presents two indicators (1991 and 2013) for the female and male labour force participation rate to assess progress; one indicator for the unemployment rate among the labour force population aged 15 years and older and among youth aged 15–24 years, who tend to be disproportionately impacted by unemployment; and share of women in select occupations. The table also presents indicators on employment in the non-agricultural informal sector by sex and on gender pay gaps to capture quality of work.

#### 5. The right to social security

The table contains indicators on three components of social security: active contribution to a social security scheme while working; access to social security in old age and adequacy of benefit level relative to the international poverty line; and expenditure on social security and on health services. It presents indicators on the proportion of females and males in the working age population contributing to a pension scheme; females and males of statutory pension age receiving an old age pension; non-contributory old age pension as a percentage of \$1.25 (PPP\$) a day poverty line; public expenditure on social security as a percentage of GDP; public expenditure on health (percentage of GDP and per capita); households' out-of-pocket expenditure as a percentage of total health expenditure; and health personnel density (number of physicians, and nurses and midwives per 1,000 people).

## 6. Convention on the Elimination of All Forms of Discrimination against Women (CEDAW)

The Convention on the Elimination of All Forms of Discrimination against Women was adopted in 1979 by the United Nations General Assembly in its resolution A/RES/34/180. Ratification by member states signals a commitment to fulfilling the human rights of women and girls. The table presents current information on countries party to CEDAW and whether a ratifying country has imposed reservations on key areas of the Convention.

ANNEX 1:
PROFILE OF WOMEN AND MEN IN THE POOREST HOUSEHOLDS

	POVERTY⁵			LEVEL OF EDUCATION <sup>6</sup>					
ISO COUNTRY CODE <sup>#</sup>	COUNTRIES AND AREAS	Number of women for every 100 men in poorest households°	Number of 'female only' households for every 100 poorest households <sup>c</sup>	Women Men					
Central and	Eastern Europe and Cer	ntral Asia							
ALB	Albania	105	110	3.0	82.7	14.3	1.8	73.5	24.5
ARM	Armenia	94	97	0.5	9.2	90.3	0.5	16.9	82.6
AZE	Azerbaijan	104	97	3.1	3.5	93.4	1.1	1.8	97.1
BLR	Belarus	83	103	0.0	0.0	100.0	0.0	0.0	99.0
BIH	Bosnia and Herzegovina	92	171	5.0	59.0	36.0	2.0	42.0	56.0
BGR	Bulgaria								
HRV	Croatia								
CYP	Cyprus								
CZE	Czech Republic								
EST	Estonia								
GEO	Georgia								
HUN	Hungary								
KAZ	Kazakhstan	87	65	1.0	0.0	99.0	1.0	0.0	99.0
KGZ	Kyrgyzstan	91	47	0.4	0.5	99.1	0.4	0.1	99.5
LVA	Latvia								
LTU	Lithuania								
MNE	Montenegro	81	88	4.0	42.0	54.0	1.0	30.0	69.0
POL	Poland								
MDA	Republic of Moldova	93	86	0.8	1.1	98.0	1.1	1.8	97.1
ROU	Romania								
RUS	Russian Federation								
SRB	Serbia	77	121	4.0	44.0	52.0	2.0	37.0	60.0
SVK	Slovakia			••					
SVN	Slovenia								
TJK MKD	Tajikistan The former Yugoslav	105 	83	5.2 	5.2 	89.6 	1.9 	2.9	95.1 
TUR	Republic of Macedonia Turkey	99	144	45.7	47.9	6.4	13.2	65.1	20.8
TKM	Turkmenistan								
UKR	Ukraine	90	124	0.3	0.5	99.3	0.5	0.5	99.1
UZB	Uzbekistan	96	53	0.0	0.0	100.0	0.0	0.0	100.0
East Asia and the Pacific								.00.0	
BRN	Brunei Darussalam								
KHM	Cambodia	106	131	38.6	55.1	6.0	25.0	56.1	18.0
CHN	China								
PRK	Democratic People's Republic of Korea								
FJI	Fiji								
HKG	Hong Kong, China (SAR)								
IDN	Indonesia	101	125	15.8	59.1	24.9	7.9	58.1	33.8
KIR	Kiribati								

		TYPE OF EMP	PLOYMENT			СОМ	MEN'S EAF PARED TO JSES EAR	O THEIR	
	Women			Men		More	Less	About the same as spouse	ISO COUNTRY
% not employed	% employed but with no pay	% employed with pay (either cash, cash & in kind, in kind only)	% not employed	% employed but with no pay	% employed with pay (either cash, cash & in kind, in kind only)		(%)		CODE
						Centr	al and Eas	stern Europe	and Central Asia
61.0	26.8	12.2	9.7	33.5	56.8	12.9	46.6	18.0	ALB
65.8	8.1	26.1	13.4	9.9	76.7	6.7	55.5	28.0	ARM
79.3	3.5	17.2	15.2	11.9	72.9	13.9	44.0	31.1	AZE
									BLR
									BIH
									BGR
									HRV
									CYP
									CZE
									EST
									GEO
									HUN
									KAZ
69.8	2.9	27.3	13.1	10.9	76.0	9.7	44.7	41.3	KGZ
									LVA
		:							LTU
									MNE
									POL
42.6	5.2	52.2	29.4	1.3	69.3				MDA
									ROU
									RUS
									SRB
									SVK
			••	••	••				
55.7	12.3	32.0		••		8.8	67.8		SVN
	12.3		**			0.0	67.0	13.7	TJK
									MKD
44.3	32.1	23.6							TUR
						•			TKM
31.4	2.5	66.1	13.6	3.4	83.0	17.9	58.3	20.4	UKR
								20. 1	UZB
		<del>"</del>					••	 Fact Δc	ia and the Pacific
									BRN
9.8	3.5	 86.7	2.2	2.8	95.0	10.3	 57.5	 31.1	KHM
									CHN
				••					PRK
									FKK
									FJI
									HKG
									3
30.4	27.9	41.7	1.1	11.9	87.0	11.1	60.3	23.1	IDN
									KIR

ANNEX 1:
PROFILE OF WOMEN AND MEN IN THE POOREST HOUSEHOLDS

		POVE	RTY <sup>b</sup>	LEVEL OF EDUCATION <sup>b</sup>					
ISO COUNTRY	COUNTRIES AND AREAS	Number of women for every 100 men in poorest households <sup>a</sup>	Number of 'female only' households for every 100 poorest households <sup>c</sup>		Women			Men	
CODEΨ									
LAO	Lao People's Democratic Republic								
MYS	Malaysia								
MHL	Marshall Islands								
FSM	Micronesia (Federated States of)								
MNG	Mongolia	88	71						
MMR	Myanmar	97	93	41.9	49.1°	90.3	26.9	55.8°	17.3
NRU	Nauru								
PLW	Palau								
PNG	Papua New Guinea			<u></u>					
PHL	Philippines	89	76	7.4	48.8	43.8	6.2	60.2	33.6
KOR	Republic of Korea							••	
WSM	Samoa								
SGP	Singapore								
SLB	Solomon Islands								
THA	Thailand	93	101	12.0	77.0	11.0	7.0	76.0	17.0
TLS	Timor-Leste	106	135	64.3	23.9	11.9	48.1	29.2	22.7
TON TUV	Tonga								
VUT	Tuvalu Vanuatu	106			67.0	7.0	19.0		
VNM	Viet Nam	95	15 <i>7</i> 89	26.0 28.1	43.7	28.2	18.0 16.8	70.0 43.9	11.0 39.3
	and North Africa	95	09	20.1	43.7	20.2	10.0	43.9	39.3
DZA	Algeria								
BHR	Bahrain			••				••	
EGY	Egypt	100	121	68.5	13.2	18.3	36.2	19.9	43.9
IRQ	Iraq	105	136	51.0	40.0	9.0	24.0	47.0	29.0
JOR	Jordan	100	146	12.7	16.8	70.4	3.9	16.2	79.9
KWT	Kuwait								
LBN	Lebanon	108	161	12.0	75.0	13.0	8.0	76.0	16.0
LBY	Libya								
MAR	Morocco	102	113	91.7	6.8	1.5	64.4	24.8	10.6
OMN	Oman								
QAT	Qatar								
SAU	Saudi Arabia								
PSE	State of Palestine	106	157	9.7	64.0 <sup>f</sup>	26.3	4.0	69.5 <sup>f</sup>	26.5
SYR	Syrian Arab Republic								
TUN	Tunisia	107	133	51.0	33.0	17.0	16.0	50.0	34.0
ARE	United Arab Emirates								
YEM	Yemen	102	141	93.0	7.0	1.0	42.0	42.0	16.0
South Asia									
AFG	Afghanistan	99	128	98.0	2.0	1.0	79.0	9.0	12.0
BGD	Bangladesh	103	132	58.5	31.3	10.2	56.3	32.1	11.6
BTN	Bhutan	100	106	92.0	5.0	3.0	75.0	17.0	8.0

		TYPE OF EMF	PLOYMENT <sup>d</sup>			СОМ	MEN'S EAF PARED TO JSES EAR	O THEIR	
								ISO COUNTRY	
% not employed	% employed but with no pay	% employed with pay (either cash, cash & in kind, in kind only)	% not employed	% employed but with no pay	% employed with pay (either cash, cash & in kind, in kind only)		(%)		CODEΨ
						••			LAO
									MYS
									MHL
									FSM
									MNG
			••						MMR
									NRU
			••						PLW
			••	••					PNG
41.9	10.2	47.9	••			14.0	67.0	17.8	PHL
									KOR
									WSM
									SGP
									SLB
			••		**				THA
45.9	50.2	3.9	3.2	87.6	9.2	11.2	29.1	34.8	TLS
									TON
									TUV
									VUT
5.5									VNM
								Middle East	and North Africa
									DZA
									BHR
88.6	3.0	8.4	••		**	5.4	54.4	18.9	EGY
			••		**				IRQ
			••		**	10.4	48.6	12.7	JOR
									KWT
			••		**	••			LBN
			••	••					LBY
76.3	11.8	11.9							MAR
									OMN
			••						QAT
									SAU
									PSE
									SYR
									TUN
									ARE
									YEM
									South Asia
									AFG
80.8	0.2	19.0	0.4						BGD
									BTN

ANNEX 1:
PROFILE OF WOMEN AND MEN IN THE POOREST HOUSEHOLDS

		POVE	RTY⁵			LEVEL OF E	DUCATION <sup>b</sup>		
ISO COUNTRY	COUNTRIES AND AREAS	Number of women for every 100 men in poorest households <sup>a</sup>	Number of 'female only' households for every 100 poorest households <sup>c</sup>		Women			Men	
CODEΨ									
IND	India	109	152	84.7	9.4	5.9	54.5	21.3	24.0
IRN	Iran (Islamic Republic of)								
MDV	Maldives	109	147	43.3	33.8	21.8	43.1	30.1	21.5
NPL	Nepal	105	117	80.0	14.0	5.9	46.2	32.3	21.6
PAK	Pakistan	97	117	93.2	4.9	1.9	61.5	19.6	18.9
LKA	Sri Lanka								
Sub-Saharan									
AGO	Angola								
BEN	Benin	111	118	93.9	4.8	1.3	75.6	17.2	6.6
BWA	Botswana		-					-	-
BFA	Burkina Faso	116	141	96.1	3.5	0.4	90.7	7.8	1.4
BDI	Burundi	125	152	72.0	26.3	1.2	59.3	35.7	4.3
CPV	Cabo Verde								4.5
CMR	Cameroon	115	99	72.9	24.8	2.3	42.2	42.3	15.5
CAF	Central African	106	134	65.0	33.0	2.0	24.0	62.0	14.0
CAF	Republic	100	134	05.0	33.0	2.0	24.0	02.0	14.0
TCD	Chad	117	153	98.3	1.7	0.0	94.6	5.3	0.1
COM	Comoros	102	113	77.5	13.0	9.5	48.8	26.9	24.3
COG	Congo	102		,,,,	10.0	0.0		20.0	20
CIV	Côte d'Ivoire	99	125	78.6	19.1	2.3	56.7	31.2	12.1
COD	Democratic Republic of the Congo	117	139	34.9	49.4	15.6	10.7	36.1	53.2
DJI	Djibouti								
GNQ	Equatorial Guinea	105	105	36.0	47.0	17.0	15.0	34.0	51.0
ERI	Eritrea			00.0				00	00
ETH	Ethiopia	109	119	87.0	12.5	0.5	61.4	36.4	2.2
GAB	Gabon	118	125	10.4	53.1	36.2	6.9	35.5	56.7
GMB	Gambia								
GHA	Ghana	98	75	73.4	15.3	11.3	54.7	18.1	27.2
GIN	Guinea	107	105	93.9	4.9	1.2	80.3	10.6	9.1
GNB	Guinea-Bissau								
KEN	Kenya	115	118	41.1	52.7	6.2	23.3	61.2	15.5
LSO	Lesotho	87	93	5.4	78.5	14.3	40.4	52.5	6.5
LBR	Liberia	101	99	73.2	20.5	6.3	36.2	29.9	33.9
MDG	Madagascar	108	115	50.6	44.8	3.9	42.3	48.8	6.9
MWI	Malawi	125	149	36.6	60.5	2.9	21.7	68.8	9.4
MLI	Mali	107	115	94.1	4.8	1.0	87.5	9.6	2.7
MRT	Mauritania	104	109	J4.1	7.0	1.0	07.5	5.0	۷./
MUS	Mauritius								
				 EE O			27.6	 671	
MOZ	Mozambique	108	108	55.0	44.6	0.4	27.6	67.1	4.1
NAM	Namibia	115	125	18.6	44.3	37.0	23.2	39.0	36.6
NER	Niger	109	139	94.7	4.7	0.6	90.3	7.8	1.9
NGA	Nigeria	113	82	88.3	9.1	2.5	73.2	15.3	11.5
RWA	Rwanda	125	147	36.3	61.7	2.0	27.8	68.9	3.3

		TYPE OF EMP	LOYMENT			COM	1EN'S EAI PARED TO JSES EAR	O THEIR	
	Women			Men		More	Less	About the same as spouse	ISO COUNTRY
% not employed	% employed but with no pay	% employed with pay (either cash, cash & in kind, in kind only)	% not employed	% employed but with no pay	% employed with pay (either cash, cash & in kind, in kind only)		(%)		CODEΨ
34.9	13.7	51.4	1.5	6.0	92.5	8.4	74.8	10.4	IND
									IRN
50.3	1.9	47.8	3.5	0.0	96.5	10.8	78.3	6.3	MDV
5.6	75.4	19.0	0.6	31.2	68.2	8.3	79.9	5.2	NPL
48.5	6.8	44.7	1.4	0.1	98.5	5.1	82.4	9.1	PAK
									LKA
								Sul	b-Saharan Africa
						••			AGO
32.9	17.2	49.9	6.9	22.0	<b>7</b> 1.1	5.5	66.3	5.9	BEN
									BWA
19.4	32.7	47.9	0.2	25.7	74.1	4.8	91.8	2.2	BFA
6.3	74.3	19.4	2.2	60.1	37.7	10.6	68.3	15.8	BDI
									CPV
20.0	10.4	69.6	3.0	5.5	91.5	6.8	75.7	9.5	CMR
									CAF
12.0	20.0	F0.1	2.5						TCD
13.0	28.9	58.1	2.5						TCD COM
55.7	15.0	29.3	16.5	16.0	67.5	36.1	56.0	4.50	COM
19.1	 17.5	63.4	1.3	17.3	81.4	4.9	 78.3	3.60	CIV
15.3	3.1	81.6	6.3	5.0	88.7	8.1	72.3	17.0	COD
15.5	5.1	01.0	0.5	5.0	00.7	0.1	72.5	17.0	COD
									DJI
									GNQ
									ERI
41.8	21.5	36.7	1.3	15.9	82.8	9.3	66.7	20.1	ETH
43.0	15.0	42.0	16.0	12.3	71.7	11.3	67.7	9.0	GAB
									GMB
7.1	17.7	75.2	3.5	28.2	68.3	8.0	71.3	9.7	GHA
9.3	42.7	48.0	3.5	32.4	64.1	12.2	80.6	6.0	GIN
									GNB
40.1	21.4	38.5	4.1	31.9	64.0	15.2	60.0	14.8	KEN
53.0	24.6	22.4				17.7	54.1	10.5	LSO
30.0	31.8	38.2	6.3	35.6	58.1	9.0	57.8	27.3	LBR
3.2	13.5	83.3	0.3	14.1	85.6	4.2	41.1	47.8	MDG
20.0	36.5	43.5	3.4	37.9	58.7	8.0	72.0	15.1	MWI
52.5	19.2	28.3	0.8	43.5	55.7	5.2	85.1	5.3	MLI
									MRT
									MUS
45.0	30.1	24.9	2.7	41.2	56.1	7.0	66.7	18.1	MOZ
70.7	5.8	23.5	43.8	4.1	52.1	6.3	67.9	2.0	NAM
77.9	1.5	20.6	2.6	44.4	53.0	5.7	81.0	3.1	NER
38.3	5.6	56.1	4.1	17.1	78.8	2.2	93.2	1.9	NGA
10.0	12.8	77.2	1.2	22.2	76.6	9.3	58.5	23.4	RWA

**ANNEX 1:** PROFILE OF WOMEN AND MEN IN THE POOREST HOUSEHOLDS

		LEVEL OF EDUCATION <sup>b</sup>								
ISO COUNTRY	COUNTRIES AND AREAS	Number of women for every 100 men in poorest households <sup>a</sup>	Number of 'female only' households for every 100 poorest households <sup>c</sup>							
CODEΨ										
STP	São Tomé and Príncipe	93	115	20.7	71.4	7.9	5.3	76.2	18.5	
SEN	Senegal	104	90	90.8	6.9	2.1	83.9	9.2	6.0	
SYC	Seychelles	••			••					
SLE	Sierra Leone	103	103	85.5	9.5	4.9	<i>7</i> 5.1	11.5	13.3	
SOM	Somalia	96	107	••	••					
ZAF	South Africa									
SSD	South Sudan									
SDN	Sudan	113	147	84.6	12.5	2.9 <sup>9</sup>	60.6	29.4	10.0 <sup>9</sup>	
SWZ	Swaziland	112	115	27.6	47.7	24.7	30.1	49.1	20.8	
TGO	Togo	109	107	73.0	23.0	4.0	42.0	39.0	19.0	
UGA	Uganda	108	111	38.7	58.0	3.3	19.7	0.0	13.9	
TZA	United Republic of Tanzania	112	132	48.5	50.5	1.0	29.6	67.6	2.8	
ZMB	Zambia	97	84	24.2	67.8	7.9	11.5	68.1	20.3	
ZWE	Zimbabwe	113	110	14.6	51.8	32.8	5.9	46.2	46.5	

Source:
Columns 1, 2, 3, 4, 5, 6, 7, 8, 9 and 12: UN Women calculations based on most recent available data from Demographic Health Surveys (DHS) and Multiple Indicator Cluster Surveys (MICS).
Columns 10, 11, 13, 14, 15, 16 and 17: Special tabulations for UN Women by ICF International.

		TYPE OF EMP	LOYMENT <sup>d</sup>			СОМ	MEN'S EAF PARED TO JSES EAR	O THEIR	
	Women						Less	About the same as spouse	ISO COUNTRY
% not employed									CODE <sup>Ψ</sup>
31.7	3.0	65.3	0.4	5.0	94.6	2.8	76.1	5.8	STP
34.2	25.3	40.5				3.8	92.6	1.5	SEN
									SYC
10.2	53.9	35.9	2.9	46.7	50.4	5.0	84.9	7.1	SLE
									SOM
									ZAF
									SSD
									SDN
58.2	3.4	38.4	41.6	4.7	53.7	6.7	57.8	2.9	SWZ
									TGO
19.8	30.7	49.5	1.7	24.9	73.4	10.5	69.1	13.6	UGA
9.0	63.9	27.1	2.7	39.1	58.2	7.0	64.7	21.1	TZA
31.8	36.6	31.6	3.7	36.2	60.1	8.8	65.3	19.6	ZMB
67.1	1.3	31.6	35.6	10.3	54.1	12.2	54.7	24.3	ZWE

## Notes:

- Ψ
- ISO country code refers to the three letter standard for the representation of names of countries published by the International Organization for Standardization.

  This indicator is calculated as follows: \(\sum\_{\text{(female in poor households)}\(\sum\_{\text{(female in all households)}\(\sum\_{\text{(male in all households)}\)}\). Values above 103 indicate that women are overly represented in the poorest quintile. Values below 97 indicate that men are overly represented in the poorest quintile. Values between 97 and 103 indicate parity. 'Poorest households' a.
- The indicator is calculated as follows: (∑('female-only' households with no male adults. The indicator represents the likelihood of 'female-only' households being among the poorest. Values above 103 indicate that 'female-only' households being among the poorest. Values above 103 indicate party. Poorest nodseriods refers to the bottom 20 per cent of households, using the wealth asset index in Demographic and Health Surveys (DHS) and Multiple Indicator Cluster Surveys (MICS).

  The indicator is calculated as follows: (∑('female-only' households in lowest quintile))/(∑(All 'female-only' households)). 'Female-only' households with no male adults. The indicator represents the likelihood of 'female-only' households being among the poorest. Values above 103 indicate that 'female-only' households with no male adults. households are overly represented in the poorest quintile. Values below 97 indicate that 'female-only' households are underrepresented in the poorest quintile. Values between 97 and 103 indicate that the share of 'female-only' households in the poorest quintile is proportional to their overall share in the entire sample. 'Poorest households' refers to the bottom 20 per cent of households, using the wealth asset index in DHS and MICS.
- Data refer to the population aged 20 to 49.
- Primary includes non-standard and standard curriculum.
- Primary includes semi-literate, elementary and preparatory.
- Excludes Khalwa. q.

ANNEX 2: REALIZING THE RIGHT TO EDUCATION

			PRE-PRIMARYº		ATTAINMENT		
ISO COUNTRY	COUNTRIES	Official age*		nary enrollment, 5–2014			
CODE <sup>Ψ</sup>	AND AREAS	2014					
					(% aged 25 yea		
Central and	Eastern Europe and Central Asia						
ALB	Albania	3-5	65.7	64.7	9.6	10.2	
ARM	Armenia	3-5			10.8	10.9	
AZE	Azerbaijan	3-5	20.9°	21.1 <sup>c</sup>			
3LR	Belarus	3-5	97.7	99.8			
BIH	Bosnia and Herzegovina	3-5			6.3 <sup>b, d</sup>	8.2 <sup>b, d</sup>	
BGR	Bulgaria	3-6	82.3	83.0	11.4	11.3	
HRV	Croatia	3-6	62.1	63.9	11.0	11.9	
CYP	Cyprus	3-5	69.1°	69.3°	10.8	11.5	
CZE	Czech Republic	3-5			13.0	13.3	
EST	Estonia	3-6	91.0	93.6	12.7	12.2	
GEO	Georgia	3-5	47.3	39.7			
HUN	Hungary	3-6	84	85.2	12.1	12.2	
ΚAZ	Kazakhstan	3-6	57.9	58.0	11.3	11.5	
(GZ	Kyrgyzstan	3-6	21.0	20.6	11.0	11.2	
.VA	Latvia	3-6	90.1	90.8	10.5	10.5	
.TU	Lithuania	3-6	74.7	76.1	11.0	11.1	
MNE	Montenegro	3-5	44.5	45.4			
POL	Poland	3-6	75.7	76.1	11.3	11.5	
MDA	Republic of Moldova	3-6	79.9°	81.3°	10.5	10.8	
ROU	Romania	3-6	76.6	75.4	10.5	11.2	
RUS	Russian Federation	3-6	73.8	74.1	11.6	11.8	
SRB	Serbia	3-6	58.4°	58.0°	10.5	11.4	
SVK	Slovakia	3-5			13.0	13.2	
SVN	Slovenia	3-5	91.9	92.6	12.1	12.2	
ГЈК	Tajikistan	3-6	6.2	7.5	10.8	11.0	
MKD	The former Yugoslav Republic of Macedonia	3-5	25.9	24.8			
UR	Turkey	3-5	30.1	31.1	5.7	7.5	
ΓKM	Turkmenistan	3-6					
JKR	Ukraine	3-5			11.3	11.4	
JZB	Uzbekistan	3-6	19.5	19.4			
Peveloped R	egions						
AND	Andorra	3-5					
AUS	Australia	4	50.6	51.4	11.8	11.6	
AUT	Austria	3-5			9.0	10.9	
BEL	Belgium	3-5	99.4	99.4	10.5	11.0	
CAN	Canada	4-5	71.2	70.7	12.6	12.5	
ONK	Denmark	3-5	97.9	99.2	11.3	11.7	
IN	Finland	3-6	70.2	70.0	10.2	10.2	
RA	France	3-5	99.5	99.8	10.4	10.9	
DEU	Germany	3-5			12.3	13.1	
GRC	Greece	4-5	76.0	74.8	10.0	10.7	
SL	Iceland	3-5	96.0	98.0	10.8	10.4	
RL	Ireland	3-4	52.0	51.5	12.3	12.0	
SR	Israel	3-5	97.3	96.6	12.7	12.8	
TA	Italy	3-5	92.1	93.9	9.2	9.8	
PN	Japan	3-5			11.3	11.7	

	ION SYSTEM <sup>a</sup>	ES OF EDUCATI	RESOURC	AS)ª	ECT STUDY ARE	JDENTS (SELI	TERTIARY ST	O OF STUDY OF	FIELD
ISC COUNTR	Public expenditure on education, 2005–2014	cher ratio, -2014			Scier 2006		Humanities 2006-	Manufacturing struction, -2013	
CODE									
	(% of GDP)								
d Central As	Eastern Europe an	Central and							
AL	3.3	14.8	19.1	7.6 <sup>b</sup>	6.9 <sup>b</sup>	3.8 <sup>b</sup>	7.6 <sup>b</sup>	14.9 <sup>b</sup>	4.8 <sup>b</sup>
AR	3.3		19.3						
AZ	2.4		11.9	12.2	13.6	13.5	28.6	10.0	2.3
BL	5.1	7.8	15.4	2.8°	2.3°	2.8°	7.1°	44.8°	13.2°
ВІ		11.1	17.1	10.1	6.2	7.0	9.8	16.7	6.6
BG	4.1	12.3	17.4	6.5	4.4	5.5	9.4	29.8	10.5
HF	4.3	7.8	13.7	11.4	6.3	6.6	11.8	26.3	7.7
CY	7.3	9.7	13.8	10.2	7.6	6.8	14.6	18.8	6.0
CZ	4.5	11.2	19.0	17.2	<b>7.</b> 1	7.2	10.9	23.4	6.1
ES	5.2	8.4	11.5	17.7	7.3	9.3	16.5	26.8	6.5
GE	2.0	7.6°	9.1°	16.9	11.9	5.9	18.7	9.3	2.2
HU	4.7	10.0	10.5	11.0	4.4	7.8	10.1	27.7	5.1
KA	3.1	8.6	16.5	2.6°	3.5°	3.7	5.9	31.7	12.0
KG	6.8	15.2°	23.9	6.8	5.6	3.9°	7.8°	20.2°	6.9°
LV	4.9	7.9	11.0	11.0	3.6	5.6	11.9	28.2	5.2
LT	5.2	8.3	12.4	8.2	3.5	5.1	9.4	32.3	5.5
MM									
PC	5.2	8.7	10.2	11.9	5.3	6.7	10.6	25.0	7.9
MD	8.4	9.6	16.3						
RO	3.1	12.8	17.6	5.5	5.0	6.7	9.2	31.5	11.2
RL	4.1	8.8	19.6						
SR	4.8	9.0	15.2	12.8	8.2	8.1	13.0	23.3	8.5
SV	4.1	11.3	14.9	12.4	5.7	6.4	8.2	25.7	7.4
SV	5.7	9.0	16.8	10.4	5.3	6.3	10.4	34.1	8.4
Т	4.0	15.4	22.4	13.0	13.0	17.0	24.5	23.7	3.8
MK		10.5	15.2	16.3	8.4	9.9	14.7	14.6	7.7
TU	2.9	17.9	20.1	7.0	7.0	7.8	11.7	15.2	5.2
TK									
UK	6.2	9.3	16.5	6.9	5.8	3.9	11.6	33.1	10.5
UZ		13.3	15.6	5.5	10.1	6.5	19.9	27.2	4.5
loped Regior	Deve								
AN		7.8	9.3	31.8	2.0	2.1	8.0		
AL	5.1			13.0	5.8	9.7	11.6	18.5	3.6
AL	5.8	9.5	10.8	15.1	7.3	9.2	15.4	23.6	6.7
BE	6.5		11.2	8.6	2.5	9.6	10.2	18.8	3.9
CA	5.4								
DN	8.7			12.8	4.9	10.7	14.1	16.7	6.4
FI	6.8	9.3	13.6	13.3	6.9	8.9	18.0	42.2	8.4
FR	5.7	12.8	17.8	16.6	7.5	9.8	16.4	22.0	6.3
DE	5.1	12.7	11. <i>7</i>	18.9	10.2	9.0	16.9	29.8	6.8
GR	4.1	7.9	9.2	18.9	11.1	8.6	20.1	25.6	9.4
15	7.6		9.9	15.9	5.7	15.4	16.0	15.4	4.3
IF	6.2		16.1	21.1	11.8	14.5	19.7	20.2	3.5
IS	5.6	9.8 <sup>b</sup>	12.5	11. <i>7</i>	6.2	8.4	10.6	31.6	9.4
IT	4.3	10.1	10.3	9.0	7.2	9.8	18.3	26.6	8.8
1.1			17.1	4.0		9.5			

ANNEX 2: REALIZING THE RIGHT TO EDUCATION

			PRE-PRIMARYº	ATTAINMENT		
SO COUNTRY	COUNTRIES	Official age*		ary enrollment, 5-2014	Mean years of scho aged 25 ar 20°	
CODE <sup>Ψ</sup>	AND AREAS	2014	Female			
			(% of pre-primary age population)		(% aged 25 years and older	
IE	Liechtenstein	5-6	69.3°	74.1°		
UX	Luxembourg	3-5	89.9	86.6	10.6	11.9
ΛLT	Malta	3-4	94.7	100.0	9.9	10.7
ЛСО	Monaco	3-5				
ILD	Netherlands	4-5	90.8	91.0	11.3	11.9
IZL	New Zealand	3-4	91.9	88.4	11.7	10.8
IOR	Norway	3-5	98.6	98.6	11.9	11.8
PRT	Portugal	3-5	83.4	84.7	7.1	7.4
MR	San Marino	3-5	85.2	68.0		
SP	Spain	3-5	97.4	97.5	10.1	10.4
WE	Sweden	3-6	94.7	94.9	12.0	11.7
HE	Switzerland	5-6	75.8	76.6	13.0	13.9
BR	United Kingdom	3-4	79.4	78.8	12.2	12.3
JSA	United States	3-5	67.5	68.3	13.4	13.4
ast Asia and						
RN	Brunei Darussalam	3-5	59.3	57.6	8.5	9.0
HM	Cambodia	3-5	15.0	14.4	3.2	5.4
CHN	China	4-6			6.6	7.7
PRK	Democratic People's Republic of Korea	5-6				
JI	Fiji	3-5	15.9	15.5	9.5	9.8
łKG	Hong Kong, China (SAR)	3-5	88.9	88.4	10.6	11.5
NC	Indonesia	5-6	32.5	32.8	6.7	7.9
IR	Kiribati	3-5				
AO	Lao People's Democratic Republic	3-5	26.5	25.6	3.8	5.3
MYS	Malaysia	4-5	71.3	77.1	9.4	10.1
ΛHL	Marshall Islands	4-5				
SM	Micronesia (Federated States of)	3-5	28.2	28.2		
ИNG	Mongolia	3-5	65.0	64.5	9.5	9.0
ИMR	Myanmar	3-4	9.4	8.9	4.3	3.8
IRU	Nauru	3-5	61.8°	70.6°		
PLW	Palau	3-5	68.8°	61.0°		
NG	Papua New Guinea	3-5			3.2	4.8
HL	Philippines	5	38.9	38.6	8.4	7.9
OR	Republic of Korea	3-5	89.3	89.5	11.2	12.7
VSM	Samoa	3-4	23.9	21.9		
GP	Singapore	3-5			10.1	10.9
LB	Solomon Islands	3-5	30.5	30.2		
ΉA	Thailand	3-5	99.8	100.0	7.1	7.5
LS	Timor-Leste	4-5				
ON	Tonga	3-4			10.7	10.8
UV	Tuvalu	3-5	60.5°	57.6°		
UT	Vanuatu	3-5	43.7	41.7		
MM	Viet Nam	3-5			7.0	7.9
	a and the Caribbean					
TG	Antigua and Barbuda	3-4	68.8	75.2		
\RG	Argentina	3-5	75.9	74.5	9.5	9.5

	ION SYSTEM <sup>a</sup>	ES OF EDUCAT	RESOURC	EAS)ª	ECT STUDY ARE	JDENTS (SELI	TERTIARY ST	D OF STUDY OF	FIELD
ISC COUNTR	Public expenditure on education, 2005–2014	cher ratio, i-2014			Sciet 2006		Humanities 2006-	Manufacturing struction, -2013	
CODE									
	(% of GDP)								
L	2.1	10.7	7.4			0.2	1.5	18.6	29.5
LU		7.9	8.4	15.7	6.7	8.2	13.9	12.2	2.7
ML	6.9	8.5	11.5	19.8	7.1	12.0	14.2	14.4	3.4
MC	1.6	5.8							
NL	5.9	13.9	11.5	10.3	2.8	7.4	8.6	13.3	2.8
NZ	7.4	14.4	14.6	20.2	9.9	12.8	14.8	13.2	3.2
NO	6.9			14.0	4.9	10.4	10.4	15.2	3.7
PR	5.6	8.2	11.7	8.3	6.4	8.9	10.1	34.9	10.7
SMI		14.5	6.3						
ES	5.0	11.4	12.6	13.6	5.9	9.7	12.1	26.8	8.4
SW	7.0	9.5	9.6	13.3	6.6	12.7	14.0	29.0	8.1
CH	5.3	9.3	10.8	13.2	6.6	8.7	13.7	23.2	4.9
GBI	6.2	14.3	18.3	20.0	8.8	14.4	18.1	15.6	2.8
US	5.4	14.7°	14.4	11.4	6.4	15.0	15.1	13.9	2.2
nd the Pacifi									
BRI	3.5	9.8	10.2	26.2	19.4	21.6	26.4	17.3	8.7
KHN	2.6	28.9	46.9			14.0			
CHI		14.5	18.2						
PR									
F	4.2	19.3	28.0						
HKG	3.5		14.0		7.4	6.0	14.0	25.0	6.6
IDI	3.6	16.6	18.6°						
KI		17.4	25.0						
LAC	2.8	17.8	25.6	6.6	3.9	12.0	13.8	13.2	2.4
MY	5.9	13.9	12.1	13.0	12.8	8.1	8.8	31.5	14.4
MH									
FSA									
MNO	5.5	14.5	27.6	10.0	4.7	5.7	10.5	30.8	10.3
MM	0.8	34.1	28.2	19.8	26.3	17.5	19.8	17.3	17.0
NRI		20.9	22.4						
PLV				1.4	2.8	16.9	24.5	25.5	1.6
PNO		27.4							**
PH	2.7	34.8	31.4						
KO	5.2	15.9	17.9	9.8	6.5	12.9	26.1	36.6	11.8
WSA	5.8	21.5	30.2						
SG	3.0	14.9	17.4	16.1	12.2	6.4	11.6	34.5	13.9
SLI	9.9	25.9	20.6 16.3	 o ob	7.8 <sup>b</sup>	6.7 <sup>b</sup>	 0. Ob	 17.1 <sup>b</sup>	 4 Ob
TH.	7.6 9.4	19.9 24.3		8.8 <sup>b</sup>	7.0	6.7	8.0 <sup>b</sup>	17.1	4.2 <sup>b</sup>
TOI		14.6	31.4 21.1	••	••				
TU		14.0	۷۱.۱						
VU	5.0		21.7			••			**
VNV	6.3		18.9			3.0	 5.1	33.0	14.6
VIVIV	Latin America and		10.3			5.0	5.1	55.0	14.0
he Caribbea									
he Caribbea ATO	2.4	11.6	13.8	17.7	7.3	0.5	15.4 <sup>c, d</sup>	0.7	0.2

ANNEX 2: REALIZING THE RIGHT TO EDUCATION

			PRE-PRIMARYº	ATTAINMENT				
ISO COUNTRY	COUNTRIES	Official age*	Net pre-primary enrollment, 2005–2014				Mean years of school aged 25 ar 201	
CODE <sup>Ψ</sup>	AND AREAS	2014	Female					
					(% aged 25 yea			
3HS	Bahamas	3-4						
3RB	Barbados	3-4	72.5°	71.3°	9.5	9.2		
BLZ	Belize	3-4	46.1	46.8	11.6	11.5		
BOL	Bolivia (Plurinational State of)	4-5	57.2	57.8	7.1	8.7		
BRA	Brazil	4-6	53.1	53.1	7.8	7.5		
CHL	Chile	4-5	84.9	85.0	9.6	10.0		
COL	Colombia	3-5	33.1	32.9	8.4	8.6		
RI	Costa Rica	4-5	75.4	75.0	7.9	8.0		
CUB	Cuba	3-5	96.8	99.8	9.5	9.9		
OMA	Dominica	3-4	82.1	71.5				
MOO	Dominican Republic	3-5	41.9	40.0	7.8	7.3		
CU	Ecuador	5	86.2	83.8	7.4	7.5		
SLV	El Salvador	4-6	54.4	52.7	7.4	8.0		
GRD	Grenada	3-4	98.0	90.1				
STM	Guatemala	5-6	44.4	44.3	4.0	4.7		
GUY	Guyana	4-5	59.6	54.3	8.9	8.0		
ΗΤΙ 	Haiti	3-5			3.1	6.2		
IND	Honduras	3-5	38.8	37.7	5.5	5.8		
AM	Jamaica	3-5	85.9	84.6	10.0	9.4		
ΛEX	Mexico	4-5	82.9	81.5	8.1	8.6		
IIC	Nicaragua	3-5	55.7	54.3	6.2	5.8		
PAN	Panama	4-5	65.3	64.8	9.4	9.0		
PRY	Paraguay	3-5	32.2	31.7	7.1	7.6		
PER	Peru Saint Kitts and Nevis	3-5	85.5	84.7	8.0	9.3		
CA CA	Saint Lucia	3-4 3-4	 59.7	55.1	••			
/CT	Saint Vincent and the Grenadines	3-4	67.9	67.2				
SUR	Suriname	4-5	<i>7</i> 1.1	68.2				
ТО	Trinidad and Tobago	3-4	66.7°	67.0°	10.3	10.4		
JRY	Uruguay	3-5	77.6	77.6	8.3	7.9		
EN	Venezuela (Bolivarian Republic of)	3-5	72.8	72.2	8.4	7.9		
Aiddle East	and North Africa							
DZA	Algeria	5	73.0	71.4	5.3	6.7		
BHR	Bahrain	3-5	49.4	48.8	6.8	6.5		
:GY	Egypt	4-5	22.0	23.2	5.4	7.7		
RQ	Iraq	4-5	6.5 <sup>b</sup>	6.5 <sup>b</sup>	5.1	7.7		
OR	Jordan	4-5	33.5	34.8	8.6	9.8		
WT	Kuwait	4-5	64.1	65.2	6.8	5.9		
BN	Lebanon	3-5	88.0	90.9	7.3 <sup>b, e</sup>	7.9 <sup>b, e</sup>		
BY	Libya	4-5	8.5	8.8	7.7	7.0		
ΛAR	Morocco	4-5	50.7	62.0	3.2	5.3		
OMN	Oman	4-5	38.8	37.7	7.0 <sup>b, e</sup>	8.5 <sup>b, e</sup>		
TAÇ	Qatar	3-5	57.5	54.4	9.6	8.1		
SAU	Saudi Arabia	3-5	16.7	10.4	7.2	8.3		
SE	State of Palestine	4-5	42.5	42.9				
SYR	Syrian Arab Republic	3-5	5.3	5.4	5.4	7.4		
UN	Tunisia	3-5			5.7	7.6		

	ION SYSTEM <sup>a</sup>	ES OF EDUCAT	RESOURC	EAS)°	ECT STUDY AR	UDENTS (SEL	TERTIARY ST	D OF STUDY OF	FIELI
ISC COUNTR	Public expenditure on education, 2005-2014	cher ratio, i-2014		nces, i-2013		s and Arts, -2013	Humanitie 2006	Manufacturing istruction, 5–2013	
CODE									
	(% of GDP)	atio)	(Ro			students)	(% of all		
BH		12.1	14.1						
BR	5.6	14.6	13.1°	29.0°	11.6°	<b>7</b> °	9.2°		
Bl	6.6	17.4	22.6				••		
ВС	6.9	18.2	24.2						
BF	5.8	16.0	20.5	9.6	3.2	2.3	2.2	20.0	6.5
CH CC	4.5 4.4	20.0 25.2	21.2 24.8	9.8 5.6	2.4 3.6	4.6 4.4	4.8 3.1	29.9 32.7	6.3 13.7
C	6.3	13.8	16.4			3.8			
CL	12.8	8.4	9.1	 5.2	2.5	1.1	1.4	 5.1	1.5
DM		12.2	14.8						
DO	2.2	29.2	23.6						
EC	4.4	14.1	18.7	10.6	4.8	0.9	0.6	21.6	5.9
SI	3.4	38.0	24.5	18.4	7.1	9.5	9.1	16.7	3.6
GR		15.5	16.1	6.7	4.1	1.0	3.9	3.9	3.0
GT	2.9	13.7	25.5						
GL	3.2	20.3	23.2	16.7	8.0	1.6	3.0	20.7	1.3
Н									
HN			33.9	8.1	3.1	3.5	4.4	20.3	6.8
JA	6.1	16.2	21.3						
ME	5.2	17.7	28.0	6.8	5.4	4.1	5.3	37.8	14.0
N	4.6	30.8	30.2						
PA	3.5	15.5	25.5	13.5	13.2	7.2	8.9	28.0	11.9
PF PE	4.8 2.8	8.9 15.5	21. <i>7</i> 18.1			••	••		
KN	4.2	12.4	14.5	••	••	••	••		
LC	4.1	12.4°	16.7						**
VC	5.1	14.7	15.3						
, ,	0.1	1-1.7	10.5			••	••		
SL		11.4	13.3	••		••	••		
TT			17.6°			4.2			
UF	4.5	11.3	13.8	16.8	8.9	4.6	4.9	15.8	6.3
VE	6.9			11.2°	5.5°	1.6°	1.1°	27.9°	8.9°
	Middle East ar								
DZ	4.3		23.2	7.4	7.6	14.6	28.2	14.1	4.9
BH	2.6	9.8°	11.8°		10.2	4.8	10.6	21.4	2.6
EG IR	3.8	12.1 13.7	27.7 17.0	4.2	4.4	15.0 10.5	25.4	8.2	11.1
JC				9.7	9.5	13.8	14.7	24.5	13.2
KW	3.8	8.2 <sup>b</sup>	 8.6						
LB	2.2	8.2	12.0	10.2	11.1	11.0	18.1	25.8	8.7
LE									
MA	5.4		25.7	24.0	20.1	16.9	17.8	10.8	5.3
ОМ	4.3			18.3	24.7	6.1	15.0	29.1	9.8
QA	2.5	9.7	9.9	7.6	6.9	12.5	29.6	34.0	7.9
SA	5.1	11.3 <sup>b</sup>	10.4°	12.7	16.3	22.8	36.2	11.1	0.6
PS		19.9°	23.6	8.8	7.6	6.6	9.3	11.6	4.1
SY	5.1								
TU	6.2	13.6	17.4	27.2	21.9	12.9	26.4	22.6	9.6

ANNEX 2: REALIZING THE RIGHT TO EDUCATION

			PRE-PRIMARY°		ATTAIN	IMENT	
ISO COUNTRY	COUNTRIES	Official age*					
CODE <sup>Ψ</sup>	AND AREAS	2014	Female				
					(% aged 25 ye		
ARE	United Arab Emirates	4-5	60.1	58.9	9.9	8.5	
YEM	Yemen	3-5	0.7	0.8	1.3	3.8	
South Asia							
AFG	Afghanistan	3-6			1.2	5.1	
3GD	Bangladesh	3-5	23.3°	23.8°	4.5	5.5	
BTN	Bhutan	4-5					
ND	India	3-5			3.6	7.2	
RN	Iran (Islamic Republic of)	5	36.0	35.7	7.7	8.6	
MDV	Maldives	3-5	65.7	64.3	4.1	4.8	
NPL	Nepal	3-4	54.4	53.0	2.3	4.5	
PAK	Pakistan	3-4	38.2	42.1	2.9	5.9	
_KA	Sri Lanka	4			9.6	10.1	
Sub-Sahara							
AGO	Angola	5	77.2	52.4			
BEN	Benin	4-5	9.7	9.8	2.1	4.6	
3WA	Botswana	3-5	15.1	14.5	8.7	9.1	
BFA	Burkina Faso	3-5	3.7	3.6	0.3 <sup>b, e</sup>	0.9 <sup>b, e</sup>	
BDI	Burundi	4-6	4.9	4.8	2.2	3.1	
CPV	Cabo Verde	3-5	69.0	69.7			
CMR	Cameroon	4-5	21.6	21.0	5.3	6.7	
CAF	Central African Republic	3-5	5.7	5.6	2.4	4.9	
TCD	Chad	3-5	1.3	1.4			
COM	Comoros	3-5	21.0	19.7			
COG	Congo	3-5	12.9	13.2	4.9	6.5	
CIV	Côte d'Ivoire	3-5	5.2	5.2	3.2	5.3	
COD	Democratic Republic of the Congo	3-5	4.1	3.9	2.3	5.0	
OJI	Djibouti	4-5	3.2	3.2			
GNQ	Equatorial Guinea	4-6	53.1	53.1			
RI	Eritrea	5-6					
TH	Ethiopia	4-6			1.4 <sup>b, d</sup>	3.6 <sup>b, d</sup>	
GAB	Gabon	3-5	35.9	34.6	8.6	6.4	
GMB	Gambia	3-6	28.4	26.3	2.0	3.7	
GHA	Ghana	4-5	97.3	94.8	5.7	8.0	
SIN	Guinea	4-6	10.4	10.9			
GNB	Guinea-Bissau	3-5	4.5	4.3			
ŒN	Kenya	3-5	29.9	26.7	5.8	7.2	
.SO	Lesotho	3-5	26.5	24.9	6.3	4.7	
.BR	Liberia	3-5			2.6	5.8	
MDG	Madagascar	3-5	11.3	10.7			
۸WI	Malawi	3-5			3.4	5.2	
∧LI	Mali	3-6	3.9	3.7	1.6	1.5	
MRT	Mauritania	3-5			2.7	4.8	
MUS	Mauritius	3-4	97.5	100.0	7.7	8.8	
MOZ	Mozambique	3-5			0.8	1.7	
IAM	Namibia	5-6	15.4	15.2	6.3	6.1	
NER	Niger	4-6	5.1	4.9	0.8	2.0	
NGA	Nigeria	3-5					

	ION SYSTEM°	S OF EDUCAT	RESOURCI	AS)°	ECT STUDY ARI	JDENTS (SEL	TERTIARY ST	D OF STUDY OF	FIELI
ISO COUNTRY	Public expenditure on education, 2005–2014	her ratio, -2014	Pupil-tead 2006		Scie 2006		Humanities 2006-	Manufacturing astruction, 5–2013	
CODE									
	(% of GDP)								
ARI		11.5 <sup>b</sup>	16.1	7.9	8.2	3.6	13.4	22.5	9.8
YEM	5.2	16.1	30.3						
South Asia									
AFC		31.6	44.7						
BGE	2.2	32.2	40.2°	15.9	9.6	29.8	30.8	4.5	1.5
BTN INC	4.7 3.4	19.9 25.9	24.0 35.2 <sup>c</sup>	6.0	3.5	25.0	38.4	15.9	8.6
IRN	3.6	25.9	25.7	4.6	10.0	5.0	11.6	50.8	21.7
MD	5.9		11.4	4.0					
NP	4.7	28.8	23.9	4.8	2.4	18.8	16.3	5.0	1.1
PAI	2.1	21.0°	42.5						
LKA	1.7	17.3	24.4	15.1	9.1	36.8	57.6	11.0	2.7
aharan Africo	Sub-S								
AGC	3.5	27.4	42.5						
BEN	5.3	9.8	43.7	9.3	5.1	29.0	15.3	3.9	1.7
BWA	9.5	13.9	25.4	26.5	17.0	9.6	9.0	10.4	3.2
BFA	3.4	26.9	46.1	18.8	7.2	16.7	17.3	4.4	1.9
BD	5.8	31.7	44.8						
CP\	5.0	16.7	22.6	8.6	7.5	4.2	5.8	21.5	5.6
CMF	3.1	21.4	45.6	22.1	10.8	4.3	8.9	6.2	1.2
CAI	1.2	68.1	80.1	13.7	11.5	30.1	32.9	4.2	3.4
TCE	2.3	29.8	62.4						
COM	7.6	8.7	27.8						
COC	6.2 4.6	18. <i>7</i> 22. <i>7</i>	44.4 41.0	22.1	8.1	3.2		14.0	
COL	2.5	15.3	34.7	4.7	1.0	4.0	1.4 3.8	8.4	4.0 1.7
001	2.0	10.0	J-1.7	4.7	1.0	4.0	3.3	0.4	1.,
DJ	8.4	24.5	33.2	17.5	10.9	29.4	40.4	13.6	12.8
GNG			26.2						
ER	2.1	37.9	40.9	12.0	13.9	6.9	8.9	27.4	15.8
ETH	4.7	38.8 <sup>b</sup>	53.7 <sup>b</sup>	13.1	7.7	7.7	7.5	8.1	3.7
GAE			24.5						
GME	4.1		36.1						
GHA	8.1	15.8	30.1	11.0	6.0			9.5	2.7
GIN	2.5	33.1	43.6	16.2	14.0	9.5	5.3	14.3	9.0
GNE KEN	6.7	37.3 41.1 <sup>b</sup>	51.9 56.6 <sup>b</sup>						
LSC	13.0	24.7 <sup>b</sup>	32.6		••	6.2			
LBF	2.8	14.9	26.5	9.7	 5.8	19.0	25.2	 8.5	 1.5
MDC	2.7	27.6	39.8	15.6	7.5	8.4	14.0	10.0	2.5
MW	5.4	41.7 <sup>b</sup>	69.1 <sup>b</sup>						
ML	4.8	19.3	41.3	2.2	0.8	16.4	10.8	2.7	0.4
MR <sup>-</sup>	3.7	26.2	35.4		**				
MUS	3.5	14.7	19.8	14.4	8.3	2.7	8.3	13	2.8
MOZ	5.0	31.2 <sup>b</sup>	54.5	5.9	3.5	7.0	7.3	10.1	3.4
NAM	8.4	24.6	29.8	11.5	8.6	11.6	14.9	5.0	0.9
NEF	4.4	34.7	38.8	14.1	3.3	6.4	3.7	1.6	1.6
NGA		33.1	37.6 <sup>b</sup>		**				

**ANNEX 2:** REALIZING THE RIGHT TO EDUCATION

			PRE-PRIMARY°		ATTAIN	MENT
ISO COUNTE	COUNTRIES					
CODEΨ	AND AREAS	2014				
		2014	(% of pre-primar	y age population)	(% aged 25 yea	ırs and older)
RWA	Rwanda	4-6	11.5	10.9	3.3	3.7
STP	São Tomé and Príncipe	3-5	43.0	40.0		
SEN	Senegal	4-6	10.4	9.2	1.8	3.3
SYC	Seychelles	4-5	96.1	98.7		
SLE	Sierra Leone	3-5	7.2	6.7	2.2	4.0
SOM	Somalia	3-5				
ZAF	South Africa	6			9.3	9.6
SSD	South Sudan	3-5	3.5	3.7		
SDN	Sudan	4-5			2.5	3.8
SWZ	Swaziland	3-5	18.1 <sup>b</sup>	17.9 <sup>b</sup>	3.9	4.2
TGO	Togo	3-5	14.6	14.1	2.9	6.3
UGA	Uganda	3-5	13.9	13.3	4.5	6.3
TZA	United Republic of Tanzania	5-6	31.6	31.1	4.5	5.8
ZMB	Zambia	3-6			5.8	7.3
ZWE	Zimbabwe	3-5	23.9⁵	22.9 <sup>b</sup>	6.7	7.7
Central a	nd Eastern Europe and Central Asia	-	54.3	54.7	10.6	10.7
Develope	d Regions	_	77.9	78.4	11.8	12.1
East Asia	and the Pacific	_	44.0	44.2	6.8	7.8
Latin Ame	erica and the Caribbean	_	67.6	66.7	8.1	8.6
Middle Ed	ast and North Africa	_	22.3	23.7	5.2 7.3	
South Asi	a	_	_	_	3.9	5.7
Sub-Saho	aran Africa	_	17.3	16.2	4.3	5.9
World		_	42.9	43.2	7.3	8.2

Source: Columns 1, 2, 3, 6, 7, 8, 9, 10, 11, 12 and 13: UIS 2015. Columns 4 and 5: Barro and Lee 2015. Column 14: World Bank 2015d.

FIELI	D OF STUDY O	F TERTIARY ST	UDENTS (SELE	ECT STUDY ARE	EAS)ª	RESOURC	ES OF EDUCAT	TION SYSTEM <sup>a</sup>	
and Con	Manufacturing Instruction, 5–2013		s and Arts, –2013	Sciences, 2006-2013			acher ratio, G-2014	Public expenditure on education, 2005-2014	ISO COUNTRY
Female									CODEΨ
		(% of all students)						(% of GDP)	
3.2	7.3	3.5	6.7	9.7	16.5	59.8	22.8	5.1	RWA
••						31.4	19.8	9.5	STP
						31.6	27.4°	5.6	SEN
		9.3		3.6	40.0	12.6	12.2	3.6	SYC
						34.8	20.7	2.9	SLE
						35.5	19.3		SOM
						28.7	25.0	6.6	ZAF
						49.9 <sup>b</sup>			SSD
						46.1	31.1 <sup>b</sup>		SDN
2.2	11.6	9.8	6.7	4.2	9.7	29.1	16.3	8.3	SWZ
						41.3	26.2	4.5	TGO
			5.1			45.6	21.3 <sup>b</sup>	3.3	UGA
2.2	4.3	4.2	3.9	3.2	6.0	43.4 <sup>b</sup>	26.4	6.2	TZA
						47.9 <sup>b</sup>		1.3	ZMB
5.9	18.4	12.7	11.0	5.5	11.3	35.9	22.4	2.5	ZWE
_	_	11.4	6.3	6.1	8.8	17.5	12.1	4.2	
_	_	16.1	12.1	6.4	12.6	14.5	13.1	5.3	
_	_	_	-	_	_	20.3	17.0	-	
_	_	_	_	_	_	23.7	18.3	5.5	
-	-	25.2	15.0	9.3	-	22.8	_	4.5	
_	_	_	_	_	_	36.1	26.0	3.3	
_	_	_	_	_	-	43.0	27.3	5.6	
_	_	_	_	_	_	29.9	21.1	5.1	

- Notes:
  ".." indicates that data are not available.
  ".." indicates where average is not applicable or where available data are insufficient to derive average.

  ".." indicates where average is not applicable or where available data are insufficient to derive average.

  ".." ISO country code refers to the three letter standard for the representation of names of countries published by the International Organization for Standardization.

  ".." Age at which students would enter pre-primary education level. The lowest value is the official entrance age; the upper bound is an estimate based on the theoretical duration of pre-primary level of education.

  Data refer to the most recent available during the period specified.
- b. Estimate based on UIS 2015.
- c. d.
- National estimate.
  Refers to 2011.
  Refers to a period earlier than specified.

ANNEX 3:
RIGHT AT WORK: LAWS, POLICIES AND WORKING CONDITIONS

		LAWS MAN	DATING GENDE	R EQUALITY	М.	ATERNITY ANI	D PATERNITY LEAV	E
ISO COUNTRY	COUNTRIES AND AREAS	Equal remuneration for work of equal value	Non- discrimination based on gender in hiring	Banning sexual harassment in employment	Minimum length of paid maternity leave	Wages paid during maternity leave	Funding for maternity leave	Minimum length of paternity leave
CODE <sup>Ψ</sup>	AND AREAS		2014					
Central and I	Eastern Europe and Centr	al Asia						
ALB	Albania	No	Yes	Yes⁻	52	80 <sup>b</sup>	Social insurance	0
ARM	Armenia	Yes	No	Yesd	20	100	Social insurance	0
AZE	Azerbaijan	Yes	Yes	Yesd	18	100	Social insurance	14
BLR	Belarus	Yes	No	No	18	100	Social insurance	0
BIH	Bosnia and Herzegovina	Yes	Yes	Yes	52	50°	Social insurance	7 <sup>f</sup>
BGR	Bulgaria	Yes	No	Yes <sup>c</sup>	32	90	Social insurance	15 <sup>f</sup>
HRV	Croatia	Yes	Yes	Yes	58	100 <sup>9</sup>	Social insurance	7 <sup>f</sup>
CYP	Cyprus			Yes	18	75	Social insurance	0
CZE	Czech Republic	Yes	Yes	Yesc	28	70	Social insurance	0
EST	Estonia	No	Yes	Yes⁴	20	100	Social insurance	10 <sup>f</sup>
GEO	Georgia	No	No	Yes⁴	18	100	Social insurance	10
HUN	Hungary	Yes	Yes	Yes <sup>d</sup>	24	70	Social insurance	5
(AZ	Kazakhstan	No	Yes	No	18	100	Social insurance	5
(GZ	Kyrgyzstan	Yes	No	No	18	7x min wg <sup>h</sup>	Social insurance	
.VA	Latvia	Yes	No	Yes <sup>d</sup>	16	80	Social insurance	10 <sup>f</sup>
_TU	Lithuania	No	No	Yesd	18	100	Social insurance	30 <sup>f</sup>
MNE	Montenegro	Yes	Yes		52	100	Social insurance	
POL	Poland	Yes	No	Yes⁻	26	100	Social insurance	14 <sup>f</sup>
MDA	Republic of Moldova	Yes	Yes	Yes <sup>d</sup>	18	100	Social insurance	0
ROU	Romania	No	Yes	Yes <sup>d</sup>	18	85	Social insurance	5 <sup>f</sup>
RUS	Russian Federation	No	No	Noi	20	100 <sup>k</sup>	Social insurance	0
SRB	Serbia	No	Yes	Yes <sup>c</sup>	20	100	Social insurance	<b>7</b> <sup>f</sup>
SVK	Slovakia	No	Yes	Yes <sup>d</sup>	34	65	Social insurance	0
SVN	Slovenia	No	Yes	Yes <sup>c</sup>	15	100	Social insurance	90 <sup>m</sup>
ГЈК	Tajikistan	Yes	Yes	No	20	100	Social insurance	0
MKD	The former Yugoslav Republic of Macedonia	No	Yes	Yes <sup>c</sup>	39	100	Social insurance	
ΓUR	Turkey	No	No	Yes <sup>c</sup>	16	67	Social insurance	0
ΓKM	Turkmenistan			No	16	100	Social insurance	
JKR	Ukraine	No	Yes	Yes <sup>d</sup>	18	100	Social insurance	0
JZB	Uzbekistan	No	No	Yes <sup>d</sup>	18	100	Social insurance	0
Developed Re	egions							
AND	Andorra				16	100	Social insurance	
AUS	Australia	Yes	Yes	Yesd	52	"	Social insurance	14°
AUT	Austria	No	No	Yes	16	100	Social insurance	0
BEL	Belgium	Yes	Yes	Yes	15	82 <sup>p</sup>	Social insurance	10
CAN	Canada	Yes	Yes	Yes	17	55 <sup>k</sup>	Social insurance	0
ONK	Denmark	Yes	No	Yes	18	100	Mixed	14 <sup>f</sup>
TIN	Finland	No	No	Yes	18	70 <sup>k</sup>	Social insurance	54
-RA	France	No	Yes	Yes	16	100 <sup>k</sup>	Social insurance	11 <sup>f</sup>
DEU	Germany	No	Yes	Yes	14	100	Mixed	0
GRC	Greece				17	100	Social insurance	2 <sup>f</sup>
		Yes	Yes	Yes				
SL	Iceland	No	No	Yes	13	P08	Social insurance	90
RL	Ireland	Yes	Yes	Yes	42	80 <sup>r</sup>	Social insurance	0
ISR	Israel	No	No	Yes	14	100 <sup>k</sup>	Social insurance	0

### TIME USE<sup>a</sup>

Survey	Age	Unpaid care and	d domestic work	Paid	work	Tota	work	ISO COUNTRY
year			Male	Female		Female		CODE <sup>Ψ</sup>
						Central and	Eastern Europe an	d Central Asia
2010-11	20-74	347	46	129	281	476	327	ALB
2008	15-80	296	53	88	261	384	314	ARM
								AZE
								BLR
								BIH
2009-10	20-74	284	139	152	204	436	343	BGR
								HRV
								CYP
								CZE
2009-10	20-74	242	147	179	235	421	382	EST
								GEO
2009-10	20-74	285	153	132	201	417	354	HUN
2012	10+	246	110	133	203	379	313	KAZ
2005	20-74	342	139	210	353	552	492	KGZ
2003	20-74	236	110	209	300	445	410	LVA
2003	20–74	269	129	211	284	480	413	LTU MNE
2003-04	 15-64	 296	 15 <i>7</i>	136	234	432	 391	POL
2003-04 2011-12 <sup>i</sup>	20-74	305	168	187	246	492	414	MDA
2011-12	20-74	294	134	124	199	418	333	ROU
								RUS
2010-11 <sup>l</sup>	15+	291	136	129	227	420	363	SRB
								SVK
2000-01	15-64	286	166	169	236	455	402	SVN
								TJK
2009	20-74	281	87	120	216	401	303	MKD
2006	15-64	377	116	73	282	450	398	TUR
2000								TKM
								UKR
								UZB
							Deve	loped Regions
								AND
2006	15+	311	172	128	248	439	420	AUS
2008-09	15-64	327	135	195	307	522	442	AUT
2005	15-64	245	151	125	202	370	353	BEL
2010	15+	257	170	180	255	437	425	CAN
2001	15-64	243	186	147	211	390	397	DNK
2009-10	15-64	232	159	159	199	391	358	FIN
2009	15-64	233	143	116	173	349	316	FRA
2001-02	15-64	269	164	134	222	403	386	DEU
	••							GRC
								ISL
2005	15-64	296	129	142	280	438	409	IRL
	••							ISR

ANNEX 3:
RIGHT AT WORK: LAWS, POLICIES AND WORKING CONDITIONS

		LAWS MAN	IDATING GENDE	ER EQUALITY	М	MATERNITY AND PATERNITY LEAVE			
ISO COUNTRY	COUNTRIES AND AREAS	Equal remuneration for work of equal value	Non– discrimination based on gender in hiring	Banning sexual harassment in employment	Minimum length of paid maternity leave	Wages paid during maternity leave	Funding for maternity leave	Minimum length of paternity leave	
CODEΨ	AND AREAS								
TA	Italy	Yes	No	Yes <sup>d</sup>	22	80	Social insurance	1 <sup>f</sup>	
PN	Japan	No	Yes	Yes <sup>d</sup>	14	67	Social insurance	0	
.IE	Liechtenstein								
.UX	Luxembourg			Yes	16	100	Social insurance	2	
ИLT	Malta				18	100s	Mixed	0	
лсо	Monaco			••	16	90 <sup>k</sup>	Social insurance		
ILD	Netherlands	Yes	Yes	Yes	16	100 <sup>k</sup>	Social insurance	2 <sup>f</sup>	
NZL	New Zealand	No	Yes	Yes	14	100 <sup>k</sup>	Social insurance	14	
NOR	Norway	Yes	Yes	Yes <sup>c</sup>	35	100 <sup>†</sup>	Social insurance	14	
PRT	Portugal	Yes	Yes	Yes	17	100 <sup>u</sup>	Social insurance	20 <sup>f</sup>	
MR	San Marino				22	100	Social insurance		
SP	Spain	Yes	Yes	Yes	16	100	Social insurance	15 <sup>f</sup>	
WE	Sweden	No	Yes	Yesc	14	80	Social insurance	10 <sup>f</sup>	
CHE	Switzerland	No	Yes	Yes	14	80 <sup>k</sup>	Mixed	0	
BR	United Kingdom	Yes	Yes	Yes	52	90°	Mixed	14 <sup>w</sup>	
JSA	United States	Yes	Yes	Yes	12	0×		0	
ast Asia and		163	163	163	12	0		U	
BRN	Brunei Darussalam				9	100 <sup>y</sup>	Employer	0	
		 V	 V	 Vc			Employer		
CHM CHN	Cambodia China	Yes	Yes	Yes	13 14	50	Employer Social insurance	10 <sup>f</sup>	
PRK	Democratic People's Republic of Korea	No 	Yes 	Yes <sup>c</sup>		100 			
:JI	Fiji	Yes	Yes	Yes⁻	12	100	Employer	0	
HKG	Hong Kong, China (SAR)	No	Yes	Yes <sup>d</sup>	10	80	Mixed		
ON	Indonesia	No	No	Yesd	13	100	Employer	2 <sup>f</sup>	
IR	Kiribati				12	25	Employer	0	
AO	Lao People's Democratic Republic	Yes	No	Yes <sup>d</sup>	13	100	Social insurance	0	
ΛYS	Malaysia	No	No	Yes <sup>d</sup>	9	100	Employer	0	
ИНL	Marshall Islands								
SM	Micronesia (Federated States of)								
ИNG	Mongolia	No	No	Yes <sup>d</sup>	17	70	Social insurance	0	
MMR	Myanmar			Yes <sup>d</sup>	12	67	Social insurance	6 <sup>f</sup>	
IRU	Nauru								
PLW	Palau								
NG	Papua New Guinea	No	No	No		0		0	
HL	Philippines	Yes	No	Yes <sup>d</sup>	9	100	Social insurance	<b>7</b> <sup>f</sup>	
OR	Republic of Korea	Yes	Yes	Yes	13	100	Mixed	3	
VSM	Samoa								
GP	Singapore	No	No	Yes <sup>d</sup>	16	100²	Mixed	<b>7</b> <sup>f</sup>	
LB	Solomon Islands				12	25	Employer	0	
'HA	Thailand	No	No	Yes <sup>d</sup>	13	100°°	Mixed	0	
LS	Timor-Leste			Yes <sup>d</sup>					
ON	Tonga								
UV	Tuvalu						···		
			••	••	••		••		

### TIME USE<sup>a</sup>

Survey	Survey Age year group	Unpaid care an	d domestic work	Paid	work	Total	ISO COUNTRY	
year				Female	Male	Female	Male	CODE <sup>Ψ</sup>
2008-09	15-64	315	104	135	268	450	372	ITA
2011	15-64	299	62	178	375	477	437	JPN
••								LIE
								LUX
								MLT
2011	20–74	 212	133	123	226	335	359	MCO NLD
2009-10	15-64	264	141	160	279	424	420	NZL
2010	16-74	296	184	185	251	481	435	NOR
1999	15+	302	77	160	269	462	346	PRT
								SMR
2009-10	15-64	258	154	195	280	453	434	ESP
2010-11	20-64	254	155	227	275	481	430	SWE
								CHE
2005	15-64	258	141	169	259	427	400	GBR
2013	15+	232	86	166	252	398	338	USA
							East Asia a	nd the Pacific
								BRN
2004	18-60	234	56	237	370	471	426	KHM
2008	15–80	234	91	263	360	497	451	CHN
				••	••		••	PRK
								FJI
								HKG
								IDN
2002-03	10+	 150	 36	 270	 312	 420	348	KIR LAO
2002-03	10+	150	36	270	312	420	340	LAO
								MYS
								MHL
								FSM
2011	10.	200	120	238	348	F29	487	MNG
2011	12+	290	139	230	340	528	40/	MMR
								NRU
								PLW
			:					PNG
								PHL
2009	15-64	227	45	167	282	394	327	KOR
••								WSM
								SGP
								SLB
								THA
								TLS
								TON TUV
								101

ANNEX 3:
RIGHT AT WORK: LAWS, POLICIES AND WORKING CONDITIONS

		LAWS MAN	IDATING GENDE	ER EQUALITY	MATERNITY AND PATERNITY LEAVE			
ISO COUNTRY	COUNTRIES AND AREAS	Equal remuneration for work of equal value	Non- discrimination based on gender in hiring	Banning sexual harassment in employment	Minimum length of paid maternity leave	Wages paid during maternity leave	Funding for maternity leave	Minimum length of paternity leave
CODE <sup>Ψ</sup>			2014					
						(% of total wage)		
/UT	Vanuatu				12	67	Employer	
/NM	Viet Nam	Yes	Yes	Yesc	26	100	Social insurance	0
atin Americ	a and the Caribbean							
ATG	Antigua and Barbuda				13	100 <sup>ab</sup>	Mixed	
\RG	Argentina	Yes	Yes	Yes⁻	13	100	Social insurance	2 <sup>f</sup>
BHS	Bahamas				12	100	Mixed	7
BRB	Barbados				12	100	Social insurance	0
BLZ	Belize				14	100	Social insurance	0
3OL	Bolivia (Plurinational State of)	Yes	No	Yes	13	95	Social insurance	0
BRA	Brazil	Yes	Yes	Yes	17	100	Social insurance	5 <sup>f</sup>
CHL	Chile	No	No	Yes	18	100 <sup>k</sup>	Social insurance	5 <sup>f</sup>
COL	Colombia	No	No	Yes	14	100	Social insurance	8 <sup>f</sup>
CRI	Costa Rica	No	Yes	Yes⁻	17	100	Mixed	0
CUB	Cuba			Yes	18	100	Social insurance	0
OMA	Dominica				12	60	Social insurance	0
MOC	Dominican Republic	No	No	Yesd	12	100	Mixed	2 <sup>f</sup>
CU	Ecuador	Yes	Yes	Yes⁻	12	100	Mixed	10 <sup>f</sup>
SLV	El Salvador	No	Yes	Yes⁻	12	75	Social insurance	3 <sup>f</sup>
GRD	Grenada				13	100ªe	Mixed	0
STM	Guatemala	No	Yes	Noj	12	100	Mixed	2 <sup>f</sup>
GUY	Guyana				13	70	Social insurance	0
HTI	Haiti	No	No	No	12	100 <sup>af</sup>	Employer	0
HND	Honduras	No	Yes	Yes	12	100 <sup>ag</sup>	Mixed	0
AM	Jamaica	No	No	No	12	100 <sup>y</sup>	Employer	0
MEX	Mexico	No	Yes	Yes <sup>d</sup>	12	100	Social insurance	0
NIC	Nicaragua	No	Yes	Yes	12	100	Mixed	0
PAN	Panama	No	No	Yes	14	100	Social insurance	0
PRY	Paraguay	Yes	No	Yes	12	50 <sup>ah</sup>	Social insurance	3 <sup>f</sup>
PER	Peru	No	No	Yes	13	100	Social insurance	<b>4</b> <sup>f</sup>
(NA	Saint Kitts and Nevis				13	65	Social insurance	0
_CA	Saint Lucia				13	65	Social insurance	0
/CT	Saint Vincent and the Grenadines				13	65	Social insurance	
SUR	Suriname							
ТО	Trinidad and Tobago			No	13	100	Mixed	0
JRY	Uruguay	Yes	Yes	Yes⁻	12	100	Social insurance	3
/EN	Venezuela (Bolivarian Republic of)	No	Yes	Yes	26	100	Social insurance	14 <sup>f</sup>
Aiddle East	and North Africa							
DZA	Algeria	Yes	No	Yes <sup>d</sup>	14	100	Social insurance	3 <sup>f</sup>
BHR	Bahrain			Yes <sup>d</sup>	9	100 <sup>ai</sup>	Employer	0
GY	Egypt	No	No	Noj	13	100	Mixed	0
RQ	Iraq			Yes <sup>d</sup>	9	100	Employer	0
OR	Jordan	No	No	Yes <sup>d</sup>	10	100	Social insurance	0
ίWΤ	Kuwait	No	No	No	10	100	Employer	0

Survey	Survey Age year group	Unpaid care and	d domestic work	Paid	work	Total	work	ISO COUNTRY
year								CODE
				(minutes		(minutes		
								VUT
								MNV
						I	Latin America and t	he Caribbean
								ATG
2005°c	15-74	257	93	165	314	422	407	ARG
								BHS
								BRB
								BLZ
								BOL
2012	15+	202	52	170	316	372	368	BRA
2007 <sup>ad</sup>	12+	241	86	148	273	389	359	CHL
2012	15+	276	85	179	374	455	459	COL
2011	15+	154	34	317	446	471	480	CRI
								CUB
								DMA
								DOM
2012	15+	330	81	163	342	493	423	ECU
2010	10+	147	321	450	496	597	817	SLV
								GRD
2011	15+	418	82	132	431	550	513	GTM
								GUY
							••	HTI
2009	15+	247	83	145	351	392	434	HND
								JAM
2009	15+	406	123	170	391	576	514	MEX NIC
2011	15+	288	119	 199	356	487	 475	PAN
2011	15+	200	113	133	330	407	47.5	PRY
2010	15+	397	127	184	368	581	495	PER
								KNA
								LCA
								VCT
								SUR
								TTO
2007	15+	376	148	162	311	538	459	URY
								VEN
							Middle East and	d North Africa
2012	12+	312	54	30	198	342	252	DZA
								BHR
								EGY
2007	10+	347	240	28	234	375	474	IRQ
								JOR
								KWT
								LBN

ANNEX 3:
RIGHT AT WORK: LAWS, POLICIES AND WORKING CONDITIONS

		LAWS MAN	IDATING GENDE	ER EQUALITY	M.	MATERNITY AND PATERNITY LEAVE			
ISO COUNTRY	COUNTRIES AND AREAS	Equal remuneration for work of equal value	Non- discrimination based on gender in hiring	Banning sexual harassment in employment	Minimum length of paid maternity leave	Wages paid during maternity leave	Funding for maternity leave	Minimum length of paternity leave	
CODE <sup>Ψ</sup>	AND AREAS								
_BY	Libya			No	14	50° <sup>j</sup>	Mixed	3	
MAR	Morocco	Yes	Yes	Yes <sup>d</sup>	14	100	Social insurance	3 <sup>f</sup>	
NMC	Oman	No	No	No	7	100	Employer		
TAÇ	Qatar			Yes	7	100	Employer	0	
SAU	Saudi Arabia	No	No	No	10	50 <sup>ak</sup>	Employer	1 <sup>f</sup>	
PSE	State of Palestine	No	No	No	10	100	Employer		
SYR	Syrian Arab Republic	No	No	Yes⁻	17	100	Employer	6	
ΓUN	Tunisia	No	No	Yes <sup>d</sup>	4	67	Social insurance	1	
ARE	United Arab Emirates	No	No	Yes <sup>d</sup>	6	100	Employer	0	
YEM	Yemen	No	No	No	9	100	Employer	0	
South Asia							1 . / 2.		
AFG	Afghanistan			No	13	100	Employer	0	
BGD	Bangladesh	Yes	No	Yes⁻	16	100	Employer	10 <sup>f</sup>	
BTN	Bhutan	103	110	Yes <sup>c</sup>		100	Limpleyer	10	
ND	India	 No	Yes	Yes	12	100	Social insurance	0	
RN	Iran (Islamic Republic of)	No	No	Yesd	13 <sup>an</sup>	67°°	Social insurance	0	
MDV	Maldives								
NPL	Nepal	No No	 No	Yesd	7	100	Employer	0	
PAK	Pakistan	No	No	Yes	12	100	Employer	0	
-KA	Sri Lanka	No	No	Yes	12	100	Employer	0	
Sub-Saharan		110	110	163	12	100	Limployer	U	
AGO		Yes	Yes	No	13	100	Social insurance	0	
	Angola						Mixed		
BEN	Benin	Yes	Yes	Yes	14	90		10 <sup>f</sup>	
BWA	Botswana	No	No	Yesd	12	50	Employer	0	
BFA	Burkina Faso	Yes	No	Yes <sup>d</sup>	14	100	Social insurance	10 <sup>f</sup>	
BDI	Burundi	Yes	Yes	Yes <sup>c</sup>	12	100	Mixed	15 <sup>ap</sup>	
CPV	Cabo Verde				9	90	Social insurance	0	
CMR	Cameroon	No	No	Noj	14	100	Social insurance	10 <sup>f</sup>	
CAF	Central African Republic			Yes <sup>d</sup>	14	50	Social insurance	10 <sup>f</sup>	
CD	Chad	Yes	Yes	No	14	100	Social insurance	10 <sup>f</sup>	
COM	Comoros				14	100	Employer	10 <sup>f</sup>	
COG	Congo	No	No	Yes <sup>d</sup>	15	100	Mixed	10 <sup>f</sup>	
CIV	Côte d'Ivoire	Yes	Yes	Yes⁻	14	100	Social insurance	10 <sup>f</sup>	
COD	Democratic Republic of the Congo	No	No	Yes	14	67	Employer	2 <sup>f</sup>	
ונכ	Djibouti				14	100	Mixed	3 <sup>f</sup>	
SNQ	Equatorial Guinea			Yes <sup>d</sup>	12	75	Social insurance	0	
RI	Eritrea			Yes <sup>d</sup>	9	<sup>aq</sup>	Employer	0	
TH	Ethiopia	No	No	Noj	13	100	Employer	5	
<b>S</b> AB	Gabon	No	No	Noj	14	100	Social insurance	10 <sup>f</sup>	
<b>GMB</b>	Gambia			No	12	100	Employer	0	
ЭНА	Ghana	No	Yes	No	12	100	Employer	0	
SIN	Guinea	Yes	No	No	14	100	Mixed	0	
GNB	Guinea-Bissau			No	9	100	Mixed	0	
KEN	Kenya	Yes	 No	Yesc	13	100	Employer	14 <sup>f</sup>	
	, ۵	.55	.10	. 55	.5	.50	2		

### TIME USE<sup>a</sup>

Survey	Age	Unpaid care and	d domestic work	Paid	work	Total	work	ISO COUNTRY
year								CODE
		· · ·						LBY
2011-12	15+	300	43	81	325	381	368	MAR
2007-08	15+	274	115	58	187	332	302	OMN
2012-13	15+	199	110	120	229	319	339	QAT
								SAU
2012-13	10+	293	55	36	249	329	304	PSE
••							••	SYR
2005-06	15+	315	40	92 <sup>al</sup>	257 <sup>al</sup>	407	297	TUN
								ARE
								YEM
								South Asia
								AFG
2012 <sup>am</sup>	15+	216	84	312	414	528	498	BGD
								BTN
1998-99	15-64	352	52	149	318	501	370	IND
								IRN
								MDV
••							••	NPL
2007	10+	287	28	78	321	365	349	PAK
								LKA
							Sub-Se	aharan Africa
	 6–65				 235			AGO
1998	6-65	195	60	235	235	430	295	BEN
••	••	••		••			••	BWA BFA
••								BDI
••		••			••	••	••	CPV
			••	**	••	**		CMR
••								CAF
••				••		••	••	CAI
								TCD
								СОМ
								COG
••							••	CIV
								COD
								DJI
								GNQ
								ERI
2013	10+	246	66	177	318	423	384	ETH
								GAB
							**	GMB
2009	10+	209	69	246	309	455	378	GHA
2002-03	15+	177	78	154	222	331	300	GIN
								GNB
								KEN

## **ANNEX 3:**

# RIGHT AT WORK: LAWS, POLICIES AND WORKING CONDITIONS

		LAWS MAN	DATING GENDE	R EQUALITY	M.	ATERNITY ANI	O PATERNITY LEAV	E
ISO COUNTRY	COUNTRIES	Equal remuneration for work of equal value	Non- discrimination based on gender in hiring	Banning sexual harassment in employment	Minimum length of paid maternity leave	Wages paid during maternity leave	Funding for maternity leave	Minimum length of paternity leave
CODEΨ	AND AREAS						2013	
LSO	Lesotho	Yes	No	Yes <sup>d</sup>	12	100	Employer	0
LBR	Liberia	No	No	Noj				
MDG	Madagascar	Yes	No	Yes	14	100	Mixed	10 <sup>f</sup>
MWI	Malawi	Yes	Yes	Yes <sup>d</sup>	8	100	Employer	0
MLI	Mali	No	No	No	14	100	Social insurance	3
MRT	Mauritania	No	Yes	No	14	100	Social insurance	10
MUS	Mauritius	Yes	Yes	Yes⁻	12	100	Employer	5
MOZ	Mozambique	No	No	Yes	9	100	Social insurance	1 <sup>ar</sup>
NAM	Namibia	Yes	Yes	Yes <sup>d</sup>	12	100 <sup>k</sup>	Mixed	0
NER	Niger	Yes	Yes	Yes <sup>c</sup>	14	100	Mixed	0
NGA	Nigeria	No	No	No	12	50	Employer	0
RWA	Rwanda	No	No	Yes	12	100 <sup>as</sup>	Employer	4 <sup>f</sup>
STP	São Tomé and Príncipe				9	100	Social insurance	0
SEN	Senegal	No	No	Yes <sup>c</sup>	14	100	Social insurance	0
SYC	Seychelles				14	Flat rate <sup>at</sup>	Social insurance	4 <sup>f</sup>
SLE	Sierra Leone	No	No	Yes <sup>d</sup>	12	100	Employer	
SOM	Somalia			No	14	50	Employer	0
ZAF	South Africa	No	No	Yes <sup>d</sup>	17	60	Social insurance	3 <sup>f</sup>
SSD	South Sudan							
SDN	Sudan	No	No	No	8	100	Employer	0
SWZ	Swaziland			Noj	12	100°	Employer	0
TGO	Togo	Yes	Yes	Yes	14	100	Mixed	10 <sup>f</sup>
UGA	Uganda	Yes	No	Yes <sup>c</sup>	10	100	Employer	$4^{f}$
TZA	United Republic of Tanzania	Yes	Yes	Yes <sup>d</sup>	12	100	Social insurance	3 <sup>f</sup>
ZMB	Zambia	No	No	Yes <sup>d</sup>	12	100	Employer	0
ZWE	Zimbabwe	Yes	Yes	Yes <sup>d</sup>	14	100	Employer	0

Columns 1 and 2: World Bank 2015c.

Column 3: OECD 2015.

Columns 4-7: ILO 2014d.

Columns 8-15: UN Women compilation based on various sources. Sources available upon request.

- ".." indicates that data are not available.
- ISO country code refers to the three letter standard for the representation of names of countries published by the International Organization for Standardization.

  The classification of unpaid care and domestic work activities differs across countries.
- Caution is thus needed in cross-country comparisons. Total work is the sum of unpaid care and domestic work and paid work.

  b. 80 per cent prior to birth up to 150 days after; 50 per cent for remainder.
- There is specific legislation in place. The law is adequate overall, but there are reported problems of implementation.
- There is specific legislation in place, but the law is inadequate.
- The replacement rate varies depending on the various cantonal regulations: 50–80 per cent (Federation of Bosnia and Herzegovina); 100 per cent (Republic of Srpska). The employer is reimbursed for initial payment.
- 100 per cent.
- 100 per cent until 6 months after birth, then a flat-rate benefit.

- h. 7 times the minimum wage level.
- Data excludes the territory of the Transnistria and municipality of Bender.
- There is no specific legislation, but there is evidence of legislation being planned or drafted.
- Up to a ceiling.
- AP Kosovo and Metohija are excluded from this survey.
- m. 100 per cent for first 15 days, and flat rate for the remaining.
- n. 18 weeks paid at Federal minimum wage.
- o. Paid at Federal minimum wage.
- p. 82 per cent for the first 30 days; 75 per cent for the remainder (up to a ceiling).
- q. 80 per cent up to a ceiling for 26 weeks.
- r. For 26 weeks.
- s. For 14 weeks. t. Or 80 per cent for 45 weeks.
- v. 6 weeks at 90 per cent; lower of 90 per cent/flat rate for weeks 7–39; weeks 40–52 unpaid.

# TIME USE°

Survey year									
		Female						CODEΨ	
		(minutes			per day)				
2002-03	15+	342	175	124	279	466	454	LSO	
								LBR	
2001	6-65	225	55	175	290	400	345	MDG	
								MWI	
								MLI	
								MRT	
2003	10+	277	73	116	296	393	369	MUS	
								MOZ	
								NAM	
								NER	
								NGA	
2010-11	16+	231	77	205	265	436	342	RWA	
								STP	
								SEN	
								SYC	
2003-04 <sup>au</sup>	15+	314	105					SLE	
								SOM	
2000	15-64	257	92	127	207	384	299	ZAF	
				••				SSD	
								SDN	
								SWZ	
								TGO	
2009-10	14-64	223	188	256	308	479	496	UGA	
2006	15+	253	75	251	345	504	420	TZA	
								ZMB	
				**				ZWE	

- w. 90 per cent of average weekly earning.
- United States: provisions for paid maternity leave benefits exist in 5 states: New York, New Jersey, California, Hawaii and Rhode Island. For instance, California provides 6 weeks at 55 per cent of previous earnings."
- For 8 weeks.
- ac. For first 2 births.
  ac. 100 per cent for first 45 days (employer); 50 per cent for last 45 days (social insurance).
  ab. 100 per cent for 6 weeks; 60 per cent for 7 weeks.

- ac. Only for Greater Buenos Aires.
  ad. Only for Greater Santiago.
  ae. 100 per cent for 2 months; 65 per cent for last month.
- af. For 6 weeks.

- ag. For 10 weeks. ah. For 9 weeks. ai. 100 per cent for 45 days.

- aj. 100 per cent for self-employed women for 13 weeks.
- ak. Between 50 and 100 per cent.
  al. Includes looking for work.
  am. Pilot survey. Data refer to employed only.
- an. For 13 weeks; 17 weeks if breastfeeding.
- ao. For 12 weeks. ap. Paid 50 per cent.
- aq. Amount unidentified.
- ar. Biennially.
  as. First 6 weeks and 20 per cent thereafter.
  at. Flat rate monthly benefit for 12 weeks.

- au. Urban only. av. For 2 weeks only.

RIGHT TO WORK: OPPORTUNITIES, CONSTRAINTS AND EQUALITY

		ı	UNEMPLOYMENT RATE®				
ISO		Fer	nale	Мо	ale	Female	Male
COUNTRY CODE <sup>Ψ</sup>	COUNTRIES  AND AREAS					201	
Central and	Eastern Europe and Central	Asia					
ALB	Albania	53.2	44.9	74.7	65.5	13.8	17.6
ARM	Armenia	60.0	54.2	<i>77</i> .1	72.6	17.5	15.2
AZE	Azerbaijan	54.0	62.9	70.7	69.6	6.6	4.4
BLR	Belarus	60.4	50.1	75.3	63.1	4.3	7.3
BIH	Bosnia and Herzegovina	35.8	34.1	57.5	57.3	30.9	26.8
BGR	Bulgaria	54.9	47.9	62.7	59.0	11.9	13.8
HRV	Croatia	46.5	44.7	68.5	58.4	16.8	18.4
CYP	Cyprus	40.8	56.0	70.8	<i>7</i> 1.1	14.9	16.5
CZE	Czech Republic	51.6	51.1	70.6	68.3	8.2	5.9
EST	Estonia	63.0	56.2	76.6	68.9	8.3	9.3
GEO	Georgia	55.1	56.5	74.5	75.1	13.2	15.2
HUN	Hungary	46.2	44.8	64.4	60.0	10.2	10.1
(AZ	Kazakhstan	62.4	67.7	78.0	77.9	6.3	4.1
(GZ	Kyrgyzstan	58.4	56.0	74.3	79.5	9.2	7.2
.VA	Latvia	62.6	54.9	76.7	67.6	10.5	11.8
.TU	Lithuania	59.4	55.8	74.4	67.3	10.5	13.1
MNE	Montenegro	44.7	43.0	63.2	57.3	20.8	19.0
POL	Poland	55.2	48.9	72.1	64.9	11.1	9.7
MDA	Republic of Moldova	61.1	37.6	74.2	44.2	3.9	6.2
ROU	Romania	51.6	48.7	66.8	64.9	6.6	7.9
RUS	Russian Federation	59.6	57.1	76.3	71.7	5.2	5.9 19.2
SRB SVK	Serbia Slovakia	44.3 58.9	44.5 51.1	67.3 72.1	60.9 68.6	26.0 14.5	13.9
SVN	Slovakia	47.8	52.3	59.9	63.2	11.2	9.4
ГЈК	Tajikistan	58.1	58.9	75.6	77.1	9.6	11.5
MKD	The former Yugoslav Republic of Macedonia	42.6	43.1	66.9	67.5	28.9	29.0
TUR	Turkey	34.1	29.4	80.8	70.8	11.9	9.1
ΓKM	Turkmenistan	46.4	46.9	74.8	76.9	10.7	10.5
JKR	Ukraine	56.1	53.2	70.7	66.9	6.7	9.0
JZB	Uzbekistan	46.2	48.1	73.3	75.6	10.9	10.5
Developed R	egions						
AND	Andorra						
AUS	Australia	52.3	58.8	75.7	71.8	5.6	5.7
TUA	Austria	43.0	54.6	69.7	67.7	4.9	4.9
BEL	Belgium	36.6	47.5	61.1	59.3	8.1	8.6
CAN	Canada	57.9	61.6	76.0	71.0	6.6	7.5
ONK	Denmark	61.5	58.7	75.3	66.4	7.3	6.7
IN	Finland	58.8	55.7	<i>7</i> 1.8	64.0	7.5	8.8
RA	France	46.1	50.7	65.2	61.6	10.4	10.4
DEU	Germany	43.4	53.6	69.6	66.4	4.9	5.6
GRC	Greece	36.0	44.2	66.8	62.5	31.3	24.3
SL	Iceland	67.7	70.5	81.9	77.4	5.2	5.9
RL	Ireland	35.5	53.1	70.6	68.1	10.8	15.0
SR	Israel	41.3	57.9	62.6	69.1	6.3	6.2
TA	Italy	35.1	39.6	66.5	59.5	13.1	11.6
PN	Japan	50.1	48.8	77.2	70.4	3.7	4.3

	OUTH YMENT RATE*		ATIONAL SEGREGA CCUPATIONAL GR		INFO	ICULTURAL RMAL YMENT°	UNADJUSTED GENDER PAY GAP*,°	
Female	Male	Managerial. professional and technical positions	Clerical. services and sales workers	Plant and machine operators	Female	Male		ISO
2								COUNTRY CODE <sup>®</sup>
-9			!				nd Eastern Europe a	nd Central Asia
24.1	32.0	52.8	37.4	32.4			11.5 <sup>b</sup>	ALB
39.1	29.6	54.3	53.3	3.9	12.7	24.8	34.4°	ARM
15.8	13.3	58.1	58.4	8.1			52.5 <sup>d</sup>	AZE
12.6	12.0	63.3	77.6	18.4			25.5 <sup>d</sup>	BLR
61.5	59.7							BIH
26.4	31.7	55.3	62.2	25.9			20.6 <sup>c, d</sup>	BGR
51.7	51.4	49.3	63.7	25.6	-	-	10.0 <sup>c, d</sup>	HRV
34.7	38.5	46.6	62.9	7.4			18.2 <sup>c, d</sup>	CYP
19.2	18.6	45.0	70.8	24.2			21.5 <sup>d, e</sup>	CZE
19.4	17.3	54.9	76.0	27.1			25.6 <sup>f</sup>	EST
34.8	28.7	57.4	55.7	2.0			36.4°	GEO
28.1	26.1	55.5	63.8	30.1			21.6 <sup>c, d</sup>	HUN
5.1	3.9	58.1	63.4	11.3	**	••	36.2	KAZ
18.2	13.8	60.2	53.8	18.3	47.4	62.8	26.7 <sup>d</sup>	KGZ
21.7	19.1	58.8	75.3	10.5	47.4	02.0	16.8 <sup>d</sup>	LVA
	23.0	60.8	73.6		••	••		LTU
20.4				21.8	**	••	14.3°	
40.5	41.9	47.5	54.8	7.1			 15.0c	MNE
29.9	25.2	54.9	63.5	13.3			15.0°	POL
13.1	16.1	58.3	73.3	7.9	11.4	20.8	11.6 <sup>9</sup>	MDA
24.2	23.5	54.8	62.1	24.6			7.8 <sup>d</sup>	ROU
14.9	14.1	58.8	72.9	10.7			25.8 <sup>c, e</sup>	RUS
56.2	44.2	52.3	54.6	11.0	4.3	7.5	11. <i>7</i> °	SRB
31.3	34.9	51.8	65.6	23.9			22.5 <sup>d</sup>	SVK
24.4	21.6	52.3	59.9	28.3			4.6 <sup>d, e, h</sup>	SVN
12.4	17.7						50.9 <sup>b</sup>	TJK
51.0	52.9	46.6	43.2	40.8	8.1	15.2	6.3 <sup>d</sup>	MKD
23.6	18.7	30.8	31.2	10.8	31.3	29.7	7.1 <sup>c, d</sup>	TUR
21.6	19.2							TKM
16.4	18.8	57.8	71.0	18.2	6.4	12.4	22.8 <sup>c, d</sup>	UKR
22.0	19.2							UZB
								eloped Regions
								AND
11.3	13.0	49.3	71.7	13.4			35.4 <sup>i</sup>	AUS
9.5	8.8	46.3	69.0	14.2			38.1 <sup>d</sup>	AUT
21.8	24.1	47.2	64.9	13.7		••	22.7 <sup>j</sup>	BEL
12.3	15.1	53.2	68.4	16.1	**	••	24.4°	CAN
11.8	14.1	50.6	65.6	16.7			15 <sup>f, k</sup>	DNK
							21.9 <sup>d, l</sup>	
17.5	21.5	50.3	73.8	14.8	**	**		FIN
25.0	22.7	46.2	70.3	18.4			18.6 <sup>d, g</sup>	FRA
7.0	8.5	48.5	64.4	14.6			19.3°	DEU
64.4	53.5	47.2	50.2	9.0			23.3°	GRC
8.2	14.1	52.3	65.7	11.6			23.1e	ISL
23.4	29.7	48.5	70.8	14.9			27.3 <sup>f, l, m, n</sup>	IRL
10.8	10.6	51.3	64.4	9.8			33.9 <sup>d</sup>	ISR
41.0	38.7	43.0	61.3	18.8			20°	ITA
5.9	7.6	36.0	59.9₽	18.99			28.6°	JPN

ANNEX 4:
RIGHT TO WORK: OPPORTUNITIES, CONSTRAINTS AND EQUALITY

		ı	LABOUR FORCE PA	rticipation rate <sup>,</sup>	к	UNEMPLOYMENT RATE®		
ISO		Fen	nale	Мо	ale	Female	Male	
COUNTRY CODE <sup>Ψ</sup>	COUNTRIES — AND AREAS							
.IE	Liechtenstein							
.UX	Luxembourg	34.2	50.7	68.3	64.6	6.6	5.3	
ΛLT	Malta	27.0	37.9	78.5	66.3	6.5	6.5	
лсо	Monaco							
ILD	Netherlands	43.0	58.5	70.2	70.6	6.2	7.1	
IZL	New Zealand	53.6	62.0	74.3	73.8	6.9	5.6	
IOR	Norway	55.2	61.2	71.3	68.7	3.3	3.7	
PRT	Portugal	49.0	54.9	72.3	66.2	16.6	16.4	
SMR	San Marino	+5.5			00.Z	10.0	10.7	
SP	Spain	33.8	52.5	68.9	65.8	27.3	26.0	
SWE	Sweden	62.4	60.3	71.2	67.9	7.9	8.2	
CHE	Switzerland	56.0	61.8	80.5	74.9	4.5	4.3	
BR	United Kingdom	52.6	55.7	74.7	68.7	7.0	7.9	
JSA	United States	56.4	56.3	75.4	68.9	7.0	7.3	
	d the Pacific	56.4	30.3	75.4	60.9	7.1	7.7	
a <b>st Asia and</b> BRN		45.0	F2.6	02.5	75.2	4.1	2.0	
	Brunei Darussalam	45.2	52.6	82.5	75.3	4.1	3.6	
MHX	Cambodia	76.8	78.8	83.8	86.5	0.3	0.3	
CHN	China	72.7	63.9	84.8	78.3	3.8	5.2	
PRK	Democratic People's Republic of Korea	76.6	72.2	87.9	84.2	4.0	5.1	
IJ	Fiji	29.1	37.5	83.4	72.0	11.4	6.4	
HKG	Hong Kong, China (SAR)	47.2	51.3	79.3	67.8	2.8	3.8	
DN	Indonesia	50.2	51.4	81.1	84.2	7.3	5.6	
IR	Kiribati							
AO	Lao People's Democratic Republic	80.0	76.3	82.9	79.1	1.2	1.7	
ΛYS	Malaysia	43.1	44.4	79.8	75.5	3.4	3.1	
ΛHL	Marshall Islands							
SM	Micronesia (Federated States of)							
ЛNG	Mongolia	52.5	56.6	62.6	69.3	4.8	4.9	
ИMR	Myanmar	72.4	75.2	79.2	82.3	3.7	3.1	
IRU	Nauru							
PLW	Palau							
NG	Papua New Guinea	70.9	70.5	73.9	74.0	2.6	1.7	
PHL	Philippines	47.9	51.1	82.8	79.7	6.9	7.2	
OR	Republic of Korea	47.1	50.1	73.4	72.1	2.8	3.3	
VSM	Samoa	40.0	23.5	76.7	58.4			
GP	Singapore	50.7	58.8	79.3	77.2	3.0	2.6	
LB	Solomon Islands	52.7	53.4	77.1	79.0	4.3	3.5	
'HA	Thailand	76.0	64.3	87.3	80.7	0.7	0.8	
LS	Timor-Leste	41.5	24.6	80.0	50.8	6.1	3.6	
ON	Tonga	35.9	53.5	75.5	74.6			
'UV	Tuvalu							
/UT	Vanuatu	78.6	61.5	88.1	80.0			
/NM	Viet Nam	74.2	73.0	84.6	82.2	2.2	1.8	
	a and the Caribbean	_						
TG	Antigua and Barbuda							
5	,igaa ana barbada					••		

	UTH MENT RATE*		ATIONAL SEGREGAT OCCUPATIONAL GRO		INFO	ICULTURAL RMAL YMENT°	UNADJUSTED GENDER PAY GAP*.°	
Female	Male	Managerial. professional and technical positions	Clerical. services and sales workers	Plant and machine operators	Female	Male		ISO
20	013							COUNTRY CODE <sup>Ψ</sup>
	13-24)				emplo	ymem)	17.2 <sup>d, e, r</sup>	LIE
18.9	19.5	45.8	 57.6	7.9			12.9°	LUX
12.0	15.8	39.1	55.5	22.3			23.9	MLT
								MCO
11.2	10.8	45.4	67.3	9.0			42.4 <sup>d</sup>	NLD
16.3	15.4	50.5	70.4	16.0		••	30.8 <sup>c, d, s</sup>	NZL
7.5	10.7	46.4	68.4	13.5			12.1 <sup>d, e</sup>	NOR
39.5	36.3	49.4	63.2	33.2			17.8°	PRT
								SMR
56.7	57.8	46.6	60.9	13.1			23.0 <sup>†</sup>	ESP
22.6	25.1	50.2	68.4	15.6			11.0 <sup>u</sup>	SWE
8.8	8.9	44.8	67.3	17.5		••	38.3 <sup>c, d, r</sup>	CHE
17.8	22.5	45.8	68.1	11.4			36.2 <sup>d</sup>	GBR
14.2	17.2	51.4	59.5				17.4 <sup>e, r</sup>	USA
							East Asia	and the Pacific
12.8	10.8	41.3	42.4	5.6				BRN
0.8	0.7	32.8	63.3	7.0		••	27.4 <sup>f</sup>	KHM
8.1	11.7	43.8	45.0		35.5°	30.0°	22.9 <sup>w</sup>	CHN
8.6	11.1							PRK
25.1	15.6						14.9×	FJI
7.6	10.6	40.2	64.3	3.1			30.0°	HKG
22.1	21.2	43.7	50.6	14.3	72.9 <sup>y</sup>	72.3 <sup>y</sup>	21.6 <sup>d</sup>	IDN
		49.0	54.6	3.6	7 2.3	72.5	21.0	KIR
2.6	4.3							LAO
11.8	10.5	39.3	55.6	20.9			3.2 <sup>c, d, e</sup>	MYS
								MHL
								FSM
9.7	8.8	57.5	66.6	6.5			15.1 <sup>c, z</sup>	MNG
10.9	8.9						12.2 <sup>f, aa</sup>	MMR NRU
		••	••	••		••		PLW
 5.4	3.9							PNG
18.6	15.4	 52.0	 54.4	12.2	70.2	69.9	-3.2 <sup>c, f</sup>	PHL
8.9	9.5	43.7	52.6	13.3			31.9 <sup>c, ab</sup>	KOR
		48.7	50.5	14.8			14.1 <sup>d</sup>	WSM
11.3	9.4	42.5	64.6	15.8			11.1 <sup>c, d, e, r</sup>	SGP
10.9	8.9							SLB
3.3	2.9	50.2	61.1	32.2	43.5	41.2	2.5 <sup>c, d, e</sup>	THA
18.7	10.1	35.4	36.4			**		TLS
		39.7	60.7	2.0				TON
		44.1	63.4					TUV
		40.1	51.9	17.4				VUT
6.2	4.8	50.4	61.5	36.5	61.6	65.4	9.4 <sup>d, s</sup>	MNV
							Latin America and	the Caribbean
**		52.6	70.7	6.3		••		ATG

ANNEX 4:
RIGHT TO WORK: OPPORTUNITIES, CONSTRAINTS AND EQUALITY

		l	ABOUR FORCE PAR	RTICIPATION RATE <sup>X</sup>	К	UNEMPLOYMENT RATE®		
ISO	COLUNTRIES	Fen	nale	Мс	ale	Female	Male	
COUNTRY CODE <sup>Ψ</sup>	COUNTRIES - AND AREAS							
ARG	Argentina	41.0	47.5	77.7	75.0	9.0	6.5	
BHS	Bahamas	64.8	69.3	79.4	79.3	14.0	13.2	
BRB	Barbados	61.4	65.9	77.7	76.6	14.5	10.2	
BLZ	Belize	36.0	49.2	82.3	82.3	21.0	10.8	
BOL	Bolivia (Plurinational State of)	50.4	64.2	82.7	80.9	3.2	2.1	
BRA	Brazil	44.6	59.4	85.4	80.8	7.8	4.5	
CHL	Chile	32.2	49.2	77.1	74.8	7.0	5.3	
COL	Colombia	31.6	55.8	77.3	79.7	13.8	8.1	
CRI	Costa Rica	32.9	46.6	84.0	79.0	10.4	6.0	
CUB	Cuba	35.0	43.4	72.3	70.0	3.9	2.9	
DMA	Dominica				-			
DOM	Dominican Republic	44.1	51.3	84.3	78.6	22.5	9.9	
ECU	Ecuador	39.3	54.7	84.0	82.7	5.6	3.2	
SLV	El Salvador	40.6	47.8	83.1	79.0	4.3	7.8	
GRD	Grenada				-			
GTM	Guatemala	40.5	49.3	87.9	88.2	4.0	2.0	
GUY	Guyana	36.2	42.6	83.0	80.5	14.2	9.5	
HTI	Haiti	56.8	60.9	77.4	71.0	8.0	6.1	
HND	Honduras	33.2	42.8	86.2	82.9	5.7	3.4	
JAM	Jamaica	66.4	56.1	81.8	70.9	19.5	11.3	
MEX	Mexico	34.3	45.1	83.9	79.9	5.0	4.9	
NIC	Nicaragua	35.0	47.4	83.1	80.3	7.5	7.0	
PAN	Panama	38.9	49.0	79.3	81.8	5.1	3.4	
PRY	Paraguay	53.6	55.7	90.9	84.8	6.5	4.3	
PER	Peru	46.0	68.2	77.6	84.4	4.2	3.6	
KNA	Saint Kitts and Nevis							
LCA	Saint Lucia	57.3	62.7	75.9	76.2			
VCT	Saint Vincent and the Grenadines	44.2	55.7	80.8	78.0			
SUR	Suriname	43.5	40.5	71.8	68.8	10.7	6.1	
TTO	Trinidad and Tobago	38.6	53.0	76.3	75.5	7.5	4.5	
URY	Uruguay	45.0	55.6	77.5	76.8	8.4	5.1	
VEN	Venezuela (Bolivarian Republic of)	37.3	51.1	80.8	79.2	8.2	7.0	
Middle East	and North Africa							
DZA	Algeria	9.9	15.2	74.7	72.2	16.8	8.4	
BHR	Bahrain	27.9	39.2	87.9	86.9	17.7	4.9	
EGY	Egypt	25.8	23.7	74.6	74.8	29.3	7.4	
IRQ	Iraq	10.8	14.9	71.6	69.8	24.1	14.3	
JOR	Jordan	9.2	15.6	65.6	66.6	22.1	10.5	
KWT	Kuwait	34.7	43.6	78.3	83.1	2.4	3.3	
LBN	Lebanon	16.5	23.3	70.3	70.9	11.0	5.1	
LBY	Libya	18.0	30.0	73.9	76.4	30.2	15.3	
MAR	Morocco	26.2	26.5	80.4	75.8	9.8	9.0	
OMN	Oman	17.3	29.0	80.9	82.6	15.3	6.7	
QAT	Qatar	41.6	50.8	94.1	95.5	3.4	0.2	
SAU	Saudi Arabia	14.4	20.2	80.4	78.3	21.3	2.9	
PSE	State of Palestine	10.0	15.4	67.7	66.4	21.3	23.8	

	UNADJUSTED GENDER PAY GAP*, °	ICULTURAL RMAL YMENT°	INFO		ATIONAL SEGREGA OCCUPATIONAL GR		UTH 'MENT RATE*	
ISO		Male	Female	Plant and machine operators	Clerical. services and sales workers	Managerial. professional and technical positions	Male	Female
COUNTRY CODE <sup>Ψ</sup>								2
ARG	22.2 <sup>r</sup>	49.8	49.6	13.6	50.2	49.0	17.2	24.3
BHS					68.8	57.5	27.0	31.0
BRB				16.0	69.4	53.8	24.4	30.4
BLZ				9.0	59.8	46.1	21.7	42.2
BOL	25.7 <sup>c, d, g</sup>	72.4	78.5	0.8	65.4	39.0	4.1	6.0
BRA	22.1 <sup>c</sup>	39.2	45.9	22.4	61.2	50.8	10.7	17.5
CHL	33.2 <sup>c, r, ac, ad</sup>			6.7	63.6	44.6	13.9	19.2
COL	8.2	57.0	62.7		62.9	42.2	16.2	26.4
CRI	6.2 <sup>c, d, e</sup>	42.2	46.0	8.9	53.3	43.1	14.5	24.3
CUB				42.2	38.1	38.1	6.4	7.6
DMA				5.7	65.8	52.3		
DOM	10.9 <sup>c, d</sup>	46.7	51.4	10.0	56.4	51.4	21.9	41.8
ECU	2.8 <sup>d</sup>	58.8	63.7	8.1	55.5	48.5	8.1	13.2
SLV	11.5 <sup>n, ae, af</sup>	60.1	72.5	28.5	62.6	45.9	12.8	10.8
GRD GTM	 5.7 <sup>c, d</sup>				 57.7			
GIM	8.9 <sup>f, n</sup>			11.8 4.5	50.7	49.1 51.5	3.0 20.1	8.0 32.0
HTI	0.9**		••		50.7	51.5	14.7	20.5
HND	-2.4 <sup>f</sup>	73.0	74.8				5.7	12.1
JAM	-2.4	73.0	74.0	8.3	67.4	59.3	28.3	45.2
MEX	17.4	50.8	57.8	17.6	55.6	39.3	8.6	10.9
NIC		64.9	66.6	19.4	63.5	49.5	8.8	13.5
PAN	2.2 <sup>ag</sup>	41.8	46.5	3.5	56.9	51.6	8.5	13.6
PRY	17.4°	67.9	74.4	3.4	58.4	49.8	9.0	15.1
PER	30.3 <sup>ab</sup>	65.1	75.7	3.5	64.4	42.8	8.7	9.1
KNA								
LCA				24.2	60.8	54.8		
VCT								
SUR				3.4	60.9	54.8°	18.7	31.4
TTO				7.1	66.9 <sup>p</sup>	52.5	10.9	16.5
URY	24.8 <sup>c, f</sup>	39.3 <sup>ah</sup>	38.3 <sup>ah</sup>	14.1	64.1	52.5	15.8	22.3
VEN	7.5°	47.5	47.4	3.0	56.7	58.0	14.0	20.1
nd North Africa	Middle East a							
DZA	-0.1 <sup>ai</sup>			1.1	16.1	39.8	21.0	38.7
BHR	0.4 <sup>n, ab</sup>			0.1	30.8	26.9	25.7	33.0
EGY	22.2 <sup>n, af</sup>	56.3	23.1	8.3	16.1	23.8	25.8	71.1
IRQ	18.2 <sup>f, n, aj</sup>						30.0	59.3
JOR	10.9 <sup>f, ak</sup>			0.2	11.0	33.7	28.0	55.9
KWT				0.3	32.9	31.9	22.8	12.7
LBN	6.0 <sup>f</sup>			2.6	36.5	33.4	18.8	24.3
LBY							38.5	77.2
MAR	17.0°l			3.2	15.9	32.5	19.0	16.9
OMN	3.1 <sup>f, ab, am</sup>			7.9	9.4	29.7	17.9	32.1
QAT	15.5 <sup>d</sup>			0.2	19.8	21.8	0.5	9.7
SAU	1.6 <sup>c, d</sup>				15.6	21.7	21.1	55.3
PSE	15.9 <sup>c, f, aj</sup>	54.5	40.0	5.7	12.7	38.2	34.6	56.4

ANNEX 4:
RIGHT TO WORK: OPPORTUNITIES, CONSTRAINTS AND EQUALITY

		L	ABOUR FORCE PAF	UNEMPLOYMENT RATE <sup>®</sup>			
ISO	00111170150	Fem	nale	Мс	ıle	Female	Male
COUNTRY CODE <sup>Ψ</sup>	COUNTRIES AND AREAS	1990				20	
SYR	Syrian Arab Republic	18.1	13.5	81.0	72.7	28.4	7.7
TUN	Tunisia	20.9	25.1	76.3	70.9	15.5	12.4
ARE	United Arab Emirates	25.0	46.5	91.3	92.0	8.8	2.8
YEM	Yemen	16.2	25.4	73.7	72.2	38.8	9.9
South Asia							
AFG	Afghanistan	15.5	15.8	81.4	79.5	12.2	7.1
BGD	Bangladesh	61.7	57.4	88.7	84.1	5.0	3.9
BTN	Bhutan	49.4	66.7	78.1	77.2	2.5	1.9
IND	India	34.8	27.0	85.1	79.9	4.0	3.5
IRN	Iran (Islamic Republic of)	9.7	16.6	80.6	73.6	20.1	11.6
MDV	Maldives	20.2	56.2	77.1	77.5	18.3	6.7
NPL	Nepal	79.8	79.9	90.4	87.1	2.4	3.0
PAK	Pakistan	13.4	24.6	84.6	82.9	9.3	4.0
LKA	Sri Lanka	36.4	35.1	78.1	76.3	6.6	3.1
Sub-Saharaı							
AGO	Angola	65.8	63.3	76.2	76.9	7.2	6.5
BEN	Benin	57.2	67.6	89.4	78.3	1.0	1.1
BWA	Botswana	66.8	71.9	80.6	81.6	21.6	15.6
BFA	Burkina Faso	76.5	77.1	91.1	90.0	2.2	3.9
BDI	Burundi	90.8	83.3	90.4	82.0	7.4	6.4
CPV	Cabo Verde	41.8	51.5	85.3	83.7	7.3	6.7
CMR	Cameroon	55.2	63.8	79.6	76.8	4.4	3.7
CAF	Central African Republic	69.3	72.6	87.1	85.1	8.3	7.0
TCD	Chad	64.2	64.0	80.7	79.2	7.5	6.7
COM	Comoros	27.2	35.2	80.6	80.1	7.0	6.4
COG	Congo	59.6	68.5	73.1	73.0	6.8	6.3
CIV	Côte d'Ivoire	43.4	52.4	87.7	81.4	3.6	4.2
COD	Democratic Republic of the Congo	67.5	70.7	75.1	73.2	8.9	7.2
DJI	Djibouti	27.3	36.3	66.5	67.7		
GNQ	Equatorial Guinea	80.2	80.7	91.6	92.2	8.1	7.9
ERI	Eritrea	75.7	80.0	92.0	89.8	7.5	6.9
ETH	Ethiopia	72.0	78.2	90.1	89.3	8.8	2.9
GAB	Gabon	56.6	56.2	69.2	65.4	25.6	14.4
GMB	Gambia	69.6	72.2	85.2	82.9	7.4	6.6
GHA	Ghana	69.6	67.3	72.8	71.4	4.8	4.3
GIN	Guinea Pissau	64.4	65.6	79.0	78.3	1.5	2.0
GNB KEN	Guinea-Bissau	60.0	68.2	78.1	78.5	7.4	6.8 8.1
LSO	Kenya Lesotho	70.2 67.2	62.2 59.0	80.4 83.1	72.4 73.5	10.5 28.3	21.7
LBR	Liberia	56.1	58.2	64.6	64.8	3.8	3.6
MDG	Madagascar	83.6	86.6	88.8	90.5	4.6	2.5
MWI	Malawi	76.0	84.6	79.6	81.5	8.8	6.3
MLI	Mali	37.1	50.8	65.2	81.4	11.3	6.3
MRT	Mauritania	18.4	28.7	77.6	79.1	28.0	32.1
MUS	Mauritius	37.1	43.6	81.2	79.1	13.5	5.2
MOZ	Mozambique	85.3	85.5	80.6	82.8	9.3	7.2
1.102	lozarribique	03.3	00.0	00.0	02.0	5.5	1.2

	UTH 'MENT RATE*		ATIONAL SEGREGAT OCCUPATIONAL GRO		INFO	RICULTURAL RMAL YMENT°	UNADJUSTED GENDER PAY GAP*.°	
Female	Male	Managerial. professional and technical positions	Clerical. services and sales workers	Plant and machine operators	Female	Male		ISO
20								COUNTRY CODE <sup>Ψ</sup>
65.9	23.2	36.5	11.1	1.9			3.4 <sup>n, z</sup>	SYR
29.3	32.0	33.0	25.3	38.3				TUN
17.0	8.1	19.4	36.9	0.7			29.9 <sup>c, an</sup>	ARE
53.7	20.3	9.9	5.0	1.6				YEM
								South Asia
22.8	16.4							AFG
9.5	9.0	12.5	21.7	4.5				BGD
6.8	6.5	30.1	56.3	4.2				BTN
11.3	10.3				84.7	83.3	32.6°	IND
41.7	26.4	32.1	16.2	1.3			25.0°°	IRN
36.4	18.7	42.4	45.0	4.1			29.2	MDV
3.3	5.9	28.4	37.4	6.2			40.5 <sup>c, f, ak</sup>	NPL
11.9	7.5	9.6	2.5	0.8	78.6	75.8	38.5 <sup>d, e</sup>	PAK
24.0	14.1	41.5	35.8	11.5	55.7 <sup>ap</sup>	65.2 <sup>ap</sup>	31.5 <sup>c, e</sup>	LKA
							Sub-	Saharan Africa
11.1	10.1							AGO
1.8	1.5							BEN
39.9	28.7	47.2	66.5	10.4			2.7 <sup>d</sup>	BWA
3.7	6.0							BFA
11.4	9.9							BDI
11.4	10.4							CPV
7.9	7.0						39.2 <sup>r, aq</sup>	CMR
13.8	11.4							CAF
11.3	10.3							TCD
11.4	10.3					••		COM
11.2	10.2							COG
5.1	6.1				82.8	60.5		CIV
14.7	13.8						37.1 <sup>f, n</sup>	COD
								DJI
13.2	12.0							GNQ
11.4	10.3							ERI
12.0	4.4	31.7	65.2	14.6			31.5 <sup>c, ae</sup>	ETH
40.6	30.6							GAB
11.2	10.2	24.4	57.0	2.0				GMB
10.0	7.4	39.1	74.4	5.8			33.3 <sup>n</sup>	GHA
0.8	2.0	58.6	59.2	0.0	••	••		GIN
11. <i>7</i>	10.9							GNB
17.3	16.8				••	••		KEN
41.2	27.6	56.7	56.2	49.0				LSO
5.6	3.4	33.3	64.9	15.4	72.0	46.7		LBR
5.7	4.7	40.9	65.8	15.9			26.0 <sup>c, d</sup>	MDG
14.4	12.5						39.2 <sup>ar</sup>	MWI
14.4	8.3						62.5 <sup>r, aq</sup>	MLI
38.7	44.5							MRT
32.3	17.0	39.5	47.2	22.6	18.1	14.9	29.7 <sup>as</sup>	MUS
14.6	13.9							MOZ

## **ANNEX 4:**

# RIGHT TO WORK: OPPORTUNITIES, CONSTRAINTS AND EQUALITY

		L	ABOUR FORCE PAF	UNEMPLOYMENT RATE®			
	COUNTRIES						
COUNTRY CODE <sup>Ψ</sup>	AND AREAS					20	13
NAM	Namibia	48.0	54.7	64.5	63.7	18.7	15.2
NER	Niger	24.5	40.0	92.3	89.7	4.5	5.3
NGA	Nigeria	39.0	48.2	74.8	63.7	7.4	7.6
RWA	Rwanda	88.9	86.4	89.0	85.3	0.4	0.8
STP	São Tomé and Príncipe	36.4	45.3	76.4	77.8		
SEN	Senegal	62.1	66.0	89.2	88.0	13.2	7.9
SYC	Seychelles						
SLE	Sierra Leone	63.3	65.7	66.1	69.0	2.1	4.3
SOM	Somalia	35.0	37.2	78.2	75.5	7.4	6.7
ZAF	South Africa	39.4	44.5	68.2	60.5	28.0	22.3
SSD	South Sudan						
SDN	Sudan	27.3	31.3	78.1	76.0	20.4	13.0
SWZ	Swaziland	41.9	43.9	73.7	71.6	25.6	20.5
TGO	Togo	66.6	80.6	84.5	81.3	7.2	6.6
UGA	Uganda	82.4	75.8	81.9	79.2	4.5	3.2
TZA	United Republic of Tanzania	86.9	88.1	91.4	90.2	4.5	2.4
ZMB	Zambia	73.6	73.1	86.0	85.6	11.4	14.9
ZWE	Zimbabwe	67.1	83.4	79.5	89.8	5.4	5.3
Central and I	Eastern Europe and	53.9	50.0	73.6	69.2	8.8	8.8
Developed Re	egions	49.3	53.4	72.8	67.6	8.4	8.6
East Asia and	I the Pacific	68.6	62.2	83.9	79.2	4.1	4.8
Latin Americ	a and the Caribbean	40.4	53.8	82.2	79.6	7.7	5.2
Middle East o	ınd North Africa	19.7	21.9	76.3	75.2	22.7	8.1
South Asia		34.7	29.8	85.1	80.3	5.5	4.0
Sub-Saharar	Africa	58.9	63.6	79.8	76.6	9.4	7.3
World		52.3	50.3	80.6	76.7	7.0	5.9

Columns 1-8: ILO 2015c.

Columns 9, 10, 11 and 14: ILO 2015a, unless otherwise specified. Columns 12 and 13: ILO and WIEGO 2013.

- $\,\%\,$  indicates that data are not available. " $\,-\,$ " indicates where average is not applicable or where available data are insufficient to derive
- The unadjusted gender pay gap is measured as the difference between women's and men's gross earnings as a percentage of men's earnings. It aims to capture the difference between women's and men's earnings, irrespective of the number of hours worked, the type of activity or the type of occupation. Unless otherwise noted it refers to the gross monthly earnings of wage and salaried employees working full- or part-time. Because wage data generally excludes selfemployed workers, particularly contributing family workers who are mostly women, and who by definition do not recieve direct compensation for their labour, the gender wage gap as presented here is likely to understate the true difference between women and men. Therefore it should be considered together with other labour market indicators such as those presented in this Table and discussed in Chapter 2. Due to differences in how wage data are collected, cross-country comparisons should also be made with caution.
  Ψ. ISO country code refers to the three letter standard for the representation of names of countries
- published by the International Organization for Standardization.
- The labour force participation rate (LFPR) captures people who are currently employed and those who are unemployed (i.e., people who are not employed but are available and actively looking for a job) as a percentage of the working-age population. The working-age population is generally defined as people aged 15 and above (with some national variation in cut-off points).

- The unemployment rate indicates the proportion of the labour force that does not have a job and is actively looking and available for work.
- Indicates the proportion of 'youth' (for the purpose of this indicator defined as persons aged 15 to 24) in the labour force that does not have a job and is actively looking and available for work. Data refer to the most recent available during the period specified.
- ECE 2015.
- Refers to main job only.
  Includes institutional population.
- d.
- Calculated using data from ILO 2015b. Full-time equivalents
- Refers to all jobs with the same employer.
- Excluding agriculture and non-market services.
- Refers to private sector only.
- Excluding agriculture.
- Including overtime and/or irregular bonuses. Refers to a period earlier than specified.
- Eurostat 2015.
- p. Including armed forces.

	UTH 'MENT RATE*		ATIONAL SEGREGA OCCUPATIONAL GRO		INFO	ICULTURAL RMAL YMENT°	UNADJUSTED GENDER PAY GAP*.°	
Female	Male	Managerial. professional and technical positions	Clerical. services and sales workers	Plant and machine operators	Female	Male		ISO
20	013						2008-2014	COUNTRY CODE <sup>Ψ</sup>
						tal non-agricultural employment) (%)		
39.1	29.9	53.5	64.3	3.5	47.0	41.1	16.3°	NAM
5.7	7.2							NER
13.2	14.0							NGA
0.5	0.9	41.2	44.4	3.0				RWA
		35.3	57.3	9.2				STP
19.4	11.4							SEN
		52.8	70.8	12.3			21.2	SYC
3.0	6.6							SLE
11.3	10.2							SOM
59.2	48.9	44.4	57.5	13.0	36.8	29.5	20.9	ZAF
								SSD
27.5	22.6							SDN
46.0	39.9						14.6	SWZ
11.2	10.2							TGO
7.0	6.1	39.1	57.0	3.4	73.2	67.7	36.7 <sup>r</sup>	UGA
7.4	5.5	36.6	47.8	12.9	82.7	72.8	5.8 <sup>d</sup>	TZA
22.5	26.6				76.1	60.9	37.2 <sup>at</sup>	ZMB
9.2	9.3	42.3	51.4	6.4	66.1	42.7		ZWE
20.0	18.9	55.4	62.1	13.9	-	-	21.8	
15.8	18.2	47.3	62.5	15.1	_	_	22.9	
9.8	12.1				_	_	20.1	
16.9	11,1	47.1	58.8	17.8	_	_	18.8	
51.1	23.1	27.0	17.1	4.7	_	_	13.7	
11.6	10.4	16.3	18.2	2.6	_	_	33.1	
12.8	11.0	••			_	_	29.5°	
13.4	12.7	45.2	54.3	14.1	_	_	23.5°	

- Including mining and construction labourers and craft and related trades workers.
- Excluding overseas territories.
- Excluding overseus territories. Excluding agriculture, public administration, activities of households as employers and of extraterritorial organisations and bodies.
- Includes only private sector, wage earners, blue color, production workers.
- Urban, 6 cities only. ILO 2015b.
- Weighted average calculated using Narsey 2014°.
- Banten and Yogyakarta only
- z. Salaried, white colar, office workers only.aa. Manufacturing industries only.
- ab. Private sector only.
- ac. Calculated using data from Instituto Nacional de Estadisticas (Chile) 2014.
- ad. Excludes domestic work.
- ae. Urban areas only.
- Includes only wage earners, blue color and production workers.
- ag. Full-time workers
- ah. Including persons with unknown kind of activity

- Office National des Statistiques (Algeria) 2014. ai.
- Refers to net earnings.
- Includes payments in kind and/or overtime/irregular bonuses and/or family allowances.
- al. Douidich 2011.
- am. Nationals only.
- an. Excluding labour camps.
- ao. Said, Petrovich and Aboul-Ezz 2014. ap. Excludes Northern Province
- aq. Comblon et al. 2014.
- National Statistical Office (Malawi) 2014.
- as.
- Employees, employers and own-account workers.

  Central Statistical Office (Zambia) 2013.

  Due to the low coverage in sub-Saharan Africa (16 out of 49 countries which together account for
- 50 per cent of the region's employed population), this value needs to be interpreted with caution.

  av. Value represents a weighted average of data for 119 countries that together account for 90 per cent of the world's total employed population. The regional coverage is as follows: CEECA (93 per cent of employed population), Developed (100 per cent), EAP (98 per cent), LAC (97 per cent), MENA (87 per cent), SA (88 per cent) and SSA (50 per cent).

ANNEX 5:

# THE RIGHT TO SOCIAL SECURITY

				SOCIAL TR	ANSFERS			
ISO	COUNTRIES	Female active contribution to pension scheme <sup>a</sup>	Male active contribution to pension scheme <sup>a</sup>	Gender equality in statutory pensionable age <sup>b</sup>	Female old age pension recipients <sup>c, d</sup>	Male old age pension recipients <sup>c, d</sup>	Benefit level of social pension* d	Public social security expenditure, % of GDP <sup>d, e</sup>
COUNTRY CODE <sup>Ψ</sup>	AND AREAS	2003	-2012	2014	2001	-2013	2006-2014	2005-2013
								(% of GDP)
Central and I	Eastern Europe and Centra	l Asia			'			
ALB	Albania			No	60.8	100.0		8.2
ARM	Armenia			Yes			123 <sup>j</sup>	7.0
AZE	Azerbaijan		••	No	79.0	82.6	261 <sup>j</sup>	7.3
BLR	Belarus	57.4	29.1	No			255 <sup>j</sup>	11.8
BIH	Bosnia and Herzegovina		••	No				10.5
BGR	Bulgaria	51.6	57.2	No	95.5	99.4	372 <sup>k</sup>	12.9
HRV	Croatia	46.8	54.9	No	44.2	85.1		14.8
CYP	Cyprus	57.1	59.0		57.2	100.0	1,15 <i>7</i> <sup>j</sup>	19.5
CZE	Czech Republic			Yes	100.0	100.0		14.1
EST	Estonia			Yes	97.5	98.5	654 <sup>j</sup>	14.7
GEO	Georgia		••	No			264 <sup>1</sup>	6.6
HUN	Hungary	<i>7</i> 1.1	70.9	Yes	87.6	97.7	406 <sup>k</sup>	17.7
KAZ	Kazakhstan		••	No			173 <sup>j</sup>	4.1
KGZ	Kyrgyzstan			No	100.0	100.0	103 <sup>j</sup>	5.8
LVA	Latvia		••	Yes	100.0	100.0	282 <sup>j</sup>	12.3
LTU	Lithuania			Yes	100.0	100.0	125 <sup>j</sup>	12.2
MNE	Montenegro			No				13.8
POL	Poland			No	94.9	100.0		15.9
MDA	Republic of Moldova	33.7	33.5	No	77.0	63.7	30 <sup>j</sup>	13.1
ROU	Romania			No	88.0	100.0		13.2
RUS	Russian Federation		••	No	100.0	100.0		12.0
SRB	Serbia			No	44.8	48.4		17.7
SVK	Slovakia		••	Yes	100.0	100.0		11.4
SVN	Slovenia	55.4	67.9	Yes	85.9	100.0	761 <sup>k</sup>	17.4
TJK	Tajikistan			No	72.1	95.6	46 <sup>j</sup>	5.0
MKD	The former Yugoslav Republic of Macedonia			No				13.5
TUR	Turkey	11.7	44.1	No			226 <sup>k</sup>	7.2
TKM	Turkmenistan		••				134 <sup>j</sup>	
UKR	Ukraine			Yes			428 <sup>k</sup>	13.6
UZB	Uzbekistan			No			270 <sup>j</sup>	8.4
Developed Re	egions							
AND	Andorra							
AUS	Australia	64.6	74.5	Yes	87.6	77.5	2,537 <sup>k</sup>	10.6
AUT	Austria			Yes	93.7	77.5		20.4
BEL	Belgium			Yes	67.8	100.0	2,940 <sup>k</sup>	21.1
CAN	Canada	66.8	69.9	Yes	••		1,150 <sup>m</sup>	10.7
DNK	Denmark			Yes	100.0	100.0	1,758 <sup>k</sup>	23.0
FIN	Finland			Yes	100.0	100.0	1,585 <sup>j</sup>	22.0
FRA	France			Yes	100.0	100.0	2,294 <sup>k</sup>	23.8
DEU	Germany	58.7	61.1	Yes	100.0	100.0	1,029 <sup>k</sup>	19.1
GRC	Greece	55.8	72.7	Yes	54.6	100.0	1,284 <sup>k</sup>	18.9
ISL	Iceland			Yes	100.0	100.0	484 <sup>k</sup>	10.9
IRL	Ireland			Yes	66.3	100.0	2,177k	17.3
ISR	Israel			No			1,058 <sup>k</sup>	11.7
ITA	Italy			Yes	69.2	100.0	1,417 <sup>k</sup>	20.2
JPN	Japan			Yes				16.8
LIE	Liechtenstein							

			EALTH SERVICES	Н	
	Number of nurses and midwives <sup>d p</sup>	Number of physicians <sup>d, 1</sup>	Out of pocket health expenditure <sup>h</sup>	Health expenditure per capita, PPP <sup>3</sup>	Public health expenditure, % of GDP <sup>f</sup>
COUNTRY CODE <sup>4</sup>					
	00 people)				(% of GDP)
and Central Asia	tral and Eastern Europe ar	Cer			
ALE	4.0	1.1	52.2	541	2.8
ARA	4.9	2.7	54.6	299	1.9
AZI	6.7	3.4	69.0	572	1.2
BLF	10.5	3.8	19.5	790	3.9
BIH	5.2	1.7	27.8	928	7.0
BGI	4.7	3.8	42.3	1,177	4.2
HR'	5.3	3.0	13.9	1,410	5.6
CYI	4.5	2.3	49.5	2,266	3.2
CZI	8.4	3.6	14.2	2,046	6.5
ES.	6.5	3.3	18.4	1,385	4.7
GEC	0.2	4.2	64.7	561	1.7
1UH	6.4	3.0	27.1	1,729	5.0
KAZ	8.2	3.6	41.7	608	2.4
KG	6.1	2.0	34.8	175	4.3
LV	4.7	2.9	37.4	1,188	3.4
LTU	7.2	4.1	28.5	1,426	4.7
MNI	5.2	2.0	36.7	1,019	4.5
PO	5.8	2.2	22.8	1,489	4.7
MDA	6.5	2.9	45.3	490	5.3
ROU	5.5	2.4	21.8	873	4.0
RUS	8.5	4.3	34.3	1,474	3.8
SRE	4.5 0.3	2.1 3.0	37.1 22.8	1,250	6.4 5.5
IVS IVS	8.5	2.5	11.9	1,977 2,420	6.4
TJI	4.5	1.9	60.1	129	1.7
MK[	0.6	2.6	35.9	835	4.6
TUI	2.4	1.7	16.8	1,144	4.7
TKN	4.4	2.4	36.8	209	1.3
UKI	7.6	3.5	42.4	562	4.1
UZE	12.0	2.4	44.1	221	3.1
veloped Region		2.0	17.5	2 400	6.4
ANI	4.6	3.9	17.5	3,499	6.4
AU: AU	10.6 7.9	3.3 4.8	18.5 15.2	<b>4</b> ,068 5,065	6.1 8. <i>7</i>
BE	15.8	3.0	19.7	4,320	8.2
CAN	9.3		15.0		7.7
DNI	16.1	2.1 3.4	12.6	4,676 4,720	9.6
FIN	10.8	2.9	18.6	3,545	6.9
FR/	9.3	3.2	7.4	4,260	9.0
DEL	11.5	3.8	12.1	4,617	8.6
GRO	0.2	6.2	29.7	2,346	6.3
IS	15.6	3.5	17.9	3,436	7.3
IR	15.7	2.7	15.0	3,529	5.2
ISI	4.9	3.3	25.0	2,239	4.6
IT/	0.3	4.1	20.2	3,040	7.2
JPI	11.5	2.3	14.1	3,578	8.3
LII					

ANNEX 5:

# THE RIGHT TO SOCIAL SECURITY

		SOCIAL TRANSFERS							
ISO	COUNTRIES	Female active contribution to pension scheme <sup>a</sup>	Male active contribution to pension scheme <sup>o</sup>	Gender equality in statutory pensionable age <sup>b</sup>	Female old age pension recipients <sup>c, d</sup>	Male old age pension recipients <sup>c, d</sup>	Benefit level of social pension <sup>x, d</sup>	Public socio security expenditure % of GDP <sup>d, 6</sup>	
COUNTRY CODE <sup>Ψ</sup>	AND AREAS	2003			2001		2006-2014	2005-2013	
								(% of GDP)	
LUX	Luxembourg	100.0	100.0		56.4	100.0		16.5	
MLT	Malta				32.0	97.5	1,838 <sup>k</sup>	14.3	
мсо	Monaco								
NLD	Netherlands	100.0	100.0	Yes	100.0	100.0	3,1381	15.7	
NZL	New Zealand			Yes	96.5	99.8	2,378 <sup>1</sup>	12.8	
NOR	Norway			Yes	100.0	100.0	1,481 <sup>k</sup>	15.8	
PRT	Portugal			Yes	100.0	100.0	777 <sup>k</sup>	18.5	
SMR	San Marino							15.3	
ESP	Spain	59.4	72.4	Yes	46.6	97.4	1,297k	19.2	
SWE	Sweden			Yes	100.0	100.0	2,248 <sup>j</sup>	21.3	
CHE	Switzerland			No	100.0	100.0	1,888 <sup>j</sup>	13.8	
GBR	United Kingdom			Yes <sup>n</sup>	99.2	100.0	2,289k	16.4	
JSA	United States	76.0	81.1	Yes	90.8	94.8	1,896 <sup>k</sup>	11.3	
East Asia and	the Pacific								
BRN	Brunei Darussalam						729 <sup>i</sup>	0.7	
(HM	Cambodia	0.0	0.0	Yes				0.8	
CHN	China			No			34	5.6	
PRK	Democratic People's Republic of Korea								
-JI	Fiji			Yes		••	46 <sup>j</sup>		
HKG	Hong Kong, China (SAR)			Yes			515 <sup>k</sup>	2.3	
DN	Indonesia			Yes			107 <sup>k</sup>	1.6	
(IR	Kiribati						510 <sup>1</sup>	1.6	
_AO	Lao People's Democratic Republic			No				0.5	
MYS	Malaysia	23.6	32.4	Yes			414 <sup>k</sup>	1.0	
MHL	Marshall Islands							9.6	
FSM	Micronesia (Federated States of)								
ИNG	Mongolia			No	100.0	100.0	87 <sup>k</sup>	5.8	
ИMR	Myanmar							0.7	
NRU	Nauru							1.2	
PLW	Palau							7.0	
PNG	Papua New Guinea			Yes			42 <sup>l,o</sup>	1.1	
PHL	Philippines			Yes			51 <sup>k</sup>	1.0	
(OR	Republic of Korea			Yes			300 <sup>k</sup>	5.1	
WSM	Samoa						255 <sup>1</sup>	1.1	
SGP	Singapore	0.0	0.0	Yes				1.6	
SLB	Solomon Islands	26.1	66.5					1.3	
ГНА	Thailand			Yes	84.6	77.9	88 <sup>j</sup>	5.0	
TLS	Timor-Leste	0.0	0.0		100.0	100.0	287 <sup>1</sup>	2.6	
TON	Tonga							1.1	
ΓUV	Tuvalu							4.7	
/UT	Vanuatu	17.5	16.4					0.8	
MNV	Viet Nam	16.8	17.7	No			56 <sup>k</sup>	3.7	
atin America	and the Caribbean								
ATG	Antigua and Barbuda						323 <sup>k</sup>	3.1	
ARG	Argentina	25.8	45.7	No	93.3	86.8	1,439 <sup>k</sup>	12.8	
BHS	Bahamas						876 <sup>k</sup>	2.8	

			EALTH SERVICES	Н	
nd IS	Number of nurses and midwives <sup>d, p</sup>	Number of physicians <sup>d, i</sup>	Out of pocket health expenditure <sup>h</sup>	Health expenditure per capita, PPP₃	Public health expenditure, % of GDP <sup>r</sup>
COUNTI COD					
	000 people)		(% of total health expenditure)		(% of GDP)
L	12.5	2.8	11.2	6,341	5.8
٨	7.1	3.5	32.3	2,548	6.0
M	17.2	7.2	7.0	6,026	3.9
N	8.4	2.9	5.6	5,385	9.9
١	10.9	2.7	10.9	3,292	8.5
N	13.4	3.7	13.4	5,970	7.7
F	5.3	3.9	31.7	2,400	5.9
SI	8.9	5.1	12.3	3,736	5.7
E	5.1	3.7	20.3	3,145	7.1
S'	11.9	3.8	16.1	4,158	7.9
C	17.4	3.9	28.1 9.9	6,062	7.0
G	8.8	2.8		3,495	7.8
ل <b>Asia and the Pac</b> i	9.8	2.5	11.1	8,895	8.3
Asia and the Paci B	7.7	1.5	8.1	1,218	2.1
Kŀ	0.9	0.2	61.7	135	1.3
C	1.9	1.9	34.3	480	3.0
F	4.1	3.3			
	2.2	0.4	22.5	197	2.6
Н					
ı	1.4	0.2	45.4	150	1.2
	3.7	0.4	0.1	264	8.9
L	0.9	0.2	38.2	84	1.5
N	3.3	1.2	35.6	676	2.2
N	1.7	0.4	13.1	418	12.9
F	3.3	0.2	9.5	489	11.5
М	3.5	2.8	34.6	345	4.0
MI	1.0	0.6	71.3	25	0.4
N			7.5		
Р	5.7	1.4	10.6	1,680	7.3
Р	0.5	0.1	9.5	151	4.3
F	6.0	1.2	52.0	203	1.7
K	5.0	2.1	36.1	2,321	4.1
W	1.9	0.5	7.3	308	6.0
S	6.4	1.9	58.6	2,881	1.7
5	2.1	0.2	2.2	252	7.7
T	2.1	0.4	13.1	385	3.0
Ti	1.1 3.9	0.1 0.6	4.0 10.9	80 270	3.2 4.5
T	5.8	1.1	0.1	433	15.4
V	1.7	0.1	7.6	167	3.1
v 1V	1.1	1.2	48.8	233	2.8
	Latin America and	2	.5.0	200	2.0
Α			22.2	1,029	3.9
А	0.5	3.2	20.1	1,551	5.9
В	4.1	2.8	29.1	2,377	3.5

ANNEX 5: THE RIGHT TO SOCIAL SECURITY

				SOCIAL TR	ANSFERS				
ISO	COUNTRIES	Female active contribution to pension scheme <sup>a</sup>	Male active contribution to pension scheme <sup>a</sup>	Gender equality in statutory pensionable age <sup>b</sup>	Female old age pension recipients <sup>c, d</sup>	Male old age pension recipients <sup>c, d</sup>	Benefit level of social pension <sup>x, d</sup>	Public social security expenditure, % of GDP <sup>d, e</sup>	
COUNTRY CODE <sup>Ψ</sup>	AND AREAS	2003-			2001		2006-2014	2005-2013	
								(% of GDP)	
BRB	Barbados					••	1,289 <sup>k</sup>	7.1	
BLZ	Belize	30.6	58.0				248 <sup>k</sup>	2.0	
BOL	Bolivia (Plurinational State of)	15.8	28.6	No	100.0	100.0	180 <sup>1</sup>	8.5	
BRA	Brazil	26.2	36.8	No	83.0	90.6	870 <sup>k</sup>	15.5	
CHL	Chile	32.0	48.8	No	73.4	76.4	515 <sup>k</sup>	6.8	
COL	Colombia	22.5	25.7	No	18.4	28.3	115 <sup>k,o</sup>	8.6	
CRI	Costa Rica	27.2	53.4	No	48.8	65.4	444 <sup>k</sup>	8.9	
CUB	Cuba					••		13.1	
DMA	Dominica	56.1	49.9					3.8	
DOM	Dominican Republic	17.5	22.5	Yes	6.2	16.5	 15.0k	3.1	
ECU	Ecuador El Salvador	11.5	18.1	Yes	50.8	55.5 31.6	158 <sup>k</sup> 251 <sup>k,o</sup>	2.3 4.0	
SLV GRD	Grenada	16.3	24.0	No	10.3		251"-	1.6	
GTM	Guatemala	10.5	18.3	Yes	10.3	18.2	 208 <sup>k</sup>	3.1	
GUY	Guyana	0.0	0.0		100.0	100.0	358 <sup>1</sup>	3.7	
HTI	Haiti			Yes	100.0	100.0	330	1.1	
HND	Honduras	9.6	12.8	No	5.8	13.8		0.9	
JAM	Jamaica			No			39 <sup>k</sup>	1.6	
MEX	Mexico	18.3	32.1	Yes	17.2	34.6	160 <sup>j</sup>	5.0	
NIC	Nicaragua	12.4	16.6	Yes	16.2	42.3		2.9	
PAN	Panama	35.3	57.5	No	28.9	49.4	195 <sup>j</sup>	4.4	
PRY	Paraguay	11.1	15.9	Yes	20.0	24.9	445 <sup>k</sup>	4.1	
PER	Peru	17.6	32.4	Yes	26.1	41.4	197 <sup>k</sup>	5.3	
KNA	Saint Kitts and Nevis	79.3	76.6		39.7	51.6		3.0	
LCA	Saint Lucia	42.3	44.1		8.3	10.3		1.7	
VCT	Saint Vincent and the Grenadines						279 <sup>k</sup>	4.4	
SUR	Suriname						557 <sup>1</sup>		
TTO	Trinidad and Tobago					••	1,234 <sup>k</sup>	5.6	
URY	Uruguay	58.1	72.7	Yes	77.7	74.6	953 <sup>k</sup>	13.1	
VEN	Venezuela (Bolivarian Republic of)	20.8	27.4	No	50.2	70.0	548 <sup>k</sup>	5.3	
	and North Africa								
DZA	Algeria			No			162 <sup>k</sup>	5.4	
BHR	Bahrain	7.3	12.4	 V				1.6	
EGY	Egypt	12.7	45.1	Yes	8.0	61.7		11.7	
IRQ	Iraq		 22 O	 No	11 0	92.2		5.3	
JOR KWT	Jordan Kuwait	11.5	33.0	No	11.8	82.3		8.8 9.2	
LBN	Lebanon		••	 Yes			••	0.4	
LBY	Libya	3.5	18.5		••	**		4.4	
MAR	Morocco			 Yes			••	4.4	
OMN	Oman	4.4	11.3	No				2.3	
QAT	Qatar							0.2	
SAU	Saudi Arabia	2.1	43.8	 No				1.1	
PSE	State of Palestine								
SYR	Syrian Arab Republic			Yes				0.4	
TUN	Tunisia			Yes				8.9	

	F	IEALTH SERVICES			
Public health expenditure, % of GDP <sup>r</sup>	Health expenditure per capita, PPP <sup>3</sup>	Out of pocket health expenditure <sup>h</sup>	Number of physicians <sup>d, i</sup>	Number of nurses and midwives <sup>d.p</sup>	ISO
				00-2013	COUNTRY CODE <sup>Ψ</sup>
(% of GDP)				000 people)	
4.1	1,307	34.4	1.8	4.9	BRB
3.8	458	24.5	0.8	2.0	BLZ
4.1	305	23.2	0.5	1.0	BOL
4.3	1,109	31.0	1.9	7.6	BRA
3.5	1,606	32.2	1.0	0.1	CHL
5.2	723	14.8	1.5	0.6	COL
7.6	1,311	23.1	1.1	0.8	CRI
8.1	405	5.8	6.7	9.1	CUB
4.2	740	23.8	1.6	5.6	DMA
2.8	553	38.7	1.5	1.3	DOM
2.9 4.2	652 475	51.4 32.4	1.7 1.6	2.0	ECU SLV
3.0	691	52.2	0.7	3.8	GRD
2.4	346	53.3	0.9	0.9	GTM
4.3	223	31.3	0.2	0.5	GUY
1.5	84	3.5			HTI
4.3	354	45.6	0.4	1.1	HND
3.3	461	28.9	0.4	1.1	JAM
3.2	1,062	44.1	2.1	2.5	MEX
4.5	335	39.1	0.4	1.1	NIC
5.2	1,260	24.8	1.6	2.4	PAN
4.3	633	53.3	1.1	1.8	PRY
3.0	555	35.7	1.1	1.5	PER
2.3	1,065	55.2	1.2	7.0	KNA
4.7	945	44.3	0.5	2.2	LCA
4.3	573	17.9			VCT
3.4	521	10.1	0.9	5.9	SUR
2.7	1,450	42.0	1.2	3.6	TTO
6.1	1,427	16.5	3.7	5.5	URY
1.6	628	63.7	1.9	1.1	VEN
				Middle East ar	nd North Africa
4.4	439	15.0	1.2	1.9	DZA
2.8	971	16.5	0.9	2.4	BHR
2.0	323	59.6	2.8	3.5	EGY
1.9	149	46.4	0.6	1.4	IRQ
6.2	483	28.5	2.6	4.0	JOR
2.1	1,377	15.8	1.8	4.6	KWT
2.9 3.0	1,016 439	44.8 22.7	3.2 1.9	2.7 6.8	LBN LBY
2.1	340	58.8	0.6	0.9	MAR
2.1	810	12.0	2.2	5.0	OMN
1.8	1,805	8.5	7.7	11.9	QAT
2.1	1,004	18.7	0.9	2.1	SAU
					PSE
1.6	196	53.9	1.5	1.9	SYR
4.2	686	35.5	1.2	3.3	TUN

ANNEX 5:

## THE RIGHT TO SOCIAL SECURITY

				SOCIAL TR	ANSFERS				
ISO	COUNTRIES	Female active contribution to pension scheme <sup>a</sup>	Male active contribution to pension scheme <sup>a</sup>	Gender equality in statutory pensionable age <sup>b</sup>	Female old age pension recipients <sup>c, d</sup>	Male old age pension recipients <sup>c, d</sup>	Benefit level of social pension <sup>x, d</sup>	Public social security expenditure, % of GDP <sup>d, e</sup>	
COUNTRY CODE <sup>Ψ</sup>	AND AREAS	2003		2014	2001	-2013	2006-2014	2005-2013	
CODE					(% above statutory pension age)			(% of GDP)	
ARE	United Arab Emirates			No				2.2	
YEM	Yemen	0.5	4.8	No				4.4	
South Asia									
AFG	Afghanistan							2.0	
BGD	Bangladesh	0.0	0.0	Yes		••	22 <sup>k</sup>	1.6	
BTN	Bhutan	6.1	12.1					2.2	
IND	India	••		Yes		••	22 <sup>k</sup>	1.4	
IRN	Iran (Islamic Republic of)			No				10.7	
MDV	Maldives						431 <sup>j</sup>	5.9	
NPL	Nepal	1.0	4.1				36 <sup>j</sup>	0.7	
PAK	Pakistan			No				1.3	
LKA	Sri Lanka			No				1.7	
Sub-Saharan	Africa								
AGO	Angola			No				4.6	
BEN	Benin			Yes				2.0	
BWA	Botswana			Yes	100.0	100.0	148 <sup>i</sup>	3.0	
BFA	Burkina Faso	1.7	4.9	Yes	0.5	7.1		1.8	
BDI	Burundi	1.0	8.2	Yes	2.0	6.8		2.1	
CPV	Cabo Verde	17.7	23.6		52.8	59.8	178 <sup>1</sup>	4.5	
CMR	Cameroon	1.7	8.7	Yes	5.9	20.2		0.8	
CAF	Central African Republic							0.6	
TCD	Chad			Yes				0.3	
COM	Comoros								
COG	Congo	4.2	9.5	Yes	4.7	42.4		1.4	
CIV	Côte d'Ivoire			Yes				1.1	
COD	Democratic Republic of the Congo			No				0.7	
DJI	Djibouti							2.0	
GNQ	Equatorial Guinea							0.4	
ERI	Eritrea							0.4	
ETH	Ethiopia			Yes				0.6	
GAB	Gabon	23.6	89.1	Yes					
GMB	Gambia							0.5	
GHA	Ghana	3.9	9.4	Yes				2.4	
GIN	Guinea			Yes				0.5	
GNB	Guinea-Bissau							3.1	
KEN	Kenya			Yes			115 <sup>k</sup>	0.9	
LSO	Lesotho			Yes	100.0	100.0	243 <sup>j</sup>	0.2	
LBR	Liberia			Yes				9.9	
MDG	Madagascar			No				0.3	
MWI	Malawi	0.0	0.0	Yes				1.4	
MLI	Mali			Yes	3.7	8.5		2.1	
MRT	Mauritania			No				0.8	
MUS	Mauritius			Yes	100.0	100.0	532 <sup>1</sup>	6.7	
MOZ	Mozambique			No	15.9	20.0	40 <sup>k</sup>	2.0	
NAM	Namibia			Yes			225 <sup>1</sup>	4.6	
NER	Niger	0.7	1.9	Yes				0.5	
NGA	Nigeria	3.1	7.6	Yes			270 <sup>k,o</sup>	1.1	

	F	IEALTH SERVICES			
Public health expenditure, % of GDP <sup>†</sup>	Health expenditure per capita, PPP <sup>3</sup>	Out of pocket health expenditure <sup>h</sup>	Number of physicians <sup>d, i</sup>	Number of nurses and midwives <sup>d, p</sup>	ISO
					COUNTRY CODE <sup>Ψ</sup>
(% of GDP)				000 people)	
1.9	1,355	20.4	1.9	4.1	ARE
1.5	118	71.7	0.2	0.7	YEM
					South Asia
1.8	47	74.4	0.2	0.1	AFG
1.2	68	63.4	0.4	0.2	BGD
3.2	253	15.3	0.3	1.0	BTN
1.3	157	57.6	0.7	1.7	IND
2.7	1,562	52.5	0.9	1.4	IRN
3.9	771	48.3	1.4	5.0	MDV
2.2	80	49.2	0.2	0.5	NPL
1.0	91	61.9	0.8	0.6	PAK
1.3	189	49.9	0.7	1.6	LKA
				Sub-S	Saharan Africa
2.2	212	26.7	0.2	1.7	AGO
2.3	70	44.3	0.1	0.8	BEN
3.0	872	5.5	0.3	2.8	BWA
3.4	90	36.4	0.0	0.6	BFA
4.8	45	28.3	0.0	0.2	BDI
3.0	166	21.2	0.3	0.5	CPV
1.7 1.9	120 32	62.7 45.6	0.1	0.4	CMR CAF
0.9	42	66.4	0.0	0.3	TCD
2.5	56	44.1	0.0	0.7	COM
2.3	140	25.1	0.1	0.8	COG
1.9	144	55.8	0.1	0.5	CIV
2.9	24	32.5	0.1	0.5	COD
5.3	231	40.0	0.2	0.8	DJI
2.6	1,432	43.5	0.3	0.5	GNQ
1.2	17	52.5	0.1	0.6	ERI
1.9	44	41.2	0.0	0.2	ETH
1.8	558	41.4	0.3	5.0	GAB
3.3	98	16.3	0.0	0.6	GMB
3.0	106	28.7	0.1	0.9	GHA
1.8	67	66.6	0.1	0.0	GIN
1.3	66	43.2	0.0	0.6	GNB
1.8	84	47.6	0.2	0.8	KEN
9.1	227	14.8	0.0	0.6	LSO
4.6	102	21.2	0.0	0.3	LBR
2.5	40	31.5	0.2	0.3	MDG
7.0	83	12.6	0.0	0.3	MWI
2.3	74	60.7	0.1	0.4	MLI
4.1	122	34.1	0.1	0.7	MRT
2.4	784	46.8	1.1	3.7	MUS
2.8	66	5.0	0.0	0.4	MOZ
5.1	619	6.9	0.4	2.8	NAM
2.8	44	53.1	0.0	0.1	NER
1.9	161	65.9	0.4	1.6	NGA

#### **ANNEX 5:**

## THE RIGHT TO SOCIAL SECURITY

		SOCIAL TRANSFERS							
ISO COUNTRY	, COUNTRIES	Female active contribution to pension scheme <sup>a</sup>	Male active contribution to pension scheme <sup>a</sup>	Gender equality in statutory pensionable age <sup>b</sup>	Female old age pension recipients <sup>c, d</sup>	Male old age pension recipients <sup>c, d</sup>	Benefit level of social pension <sup>x, d</sup>	Public social security expenditure, % of GDP <sup>d, e</sup>	
CODE	AND AREAS	2003			2001		2006-2014	2005-2013	
		(% aged 15-64)			(% above statutory pension age)		(% of \$1.25 per day poverty line)	(% of GDP)	
RWA	Rwanda	2.0	5.7	Yes				1.6	
STP	São Tomé and Príncipe							0.7	
SEN	Senegal			Yes				2.1	
SYC	Seychelles				100.0	100.0	1,015 <sup>1</sup>	4.4	
SLE	Sierra Leone			Yes				0.6	
SOM	Somalia								
ZAF	South Africa						652 <sup>k</sup>	5.1	
SSD	South Sudan								
SDN	Sudan			Yes				0.3	
SWZ	Swaziland						95 <sup>j</sup>	1.8	
TGO	Togo			Yes				2.3	
UGA	Uganda	4.2	3.4	Yes			56 <sup>l,o</sup>	1.2	
TZA	United Republic of Tanzania	1.9	4.2	Yes				2.3	
ZMB	Zambia	5.5	12.1	Yes			37 <sup>l,o</sup>	1.8	
ZWE	Zimbabwe			Yes	••			1.3	
Central an	d Eastern Europe and ia	-	-	_	_	_	-	11.8	
Developed	Regions	-	-	-	_	_	-	15.3	
East Asia a	ınd the Pacific	_	-	_	_	_	-	4.8	
Latin Amer	rica and the Caribbean	-	-	-	-	-	-	9.5	
Middle Eas	st and North Africa	_	_	_	_	_	_	3.7	
South Asia		-	-	_	-	-	-	2.7	
Sub-Sahar	an Africa	_	_	_	_	_	_	2.8	
World		-	-	_	_	-	-	12.3	

Columns 1, 2, 4, 5 and 7: ILO 2014e. Column 3: World Bank 2015c. Column 6: HelpAge International 2014c. Columns 8–12: World Bank 2015d.

#### Notes:

- indicates that data are not available.
- "." indicates that data are not available.

  \*—" indicates where average is not applicable or where available data are insufficient to derive
- Ψ. ISO country code refers to the three letter standard for the representation of names of countries published by the International Organization for Standardization.
   ж. This indicator reflects the amount of the transfer relative to the US \$1.25 a day extreme
- poverty line. It is calculated by taking the amount of the transfer in PPP\$ and then dividing it by 38.02, which is the \$1.25 a day poverty line for a month. Many countries will have a percentage that is much higher than 100 per cent. However, this does not necessarily mean that the pension is enough to provide an adequate standard of living in that country.
- a. Data refer to the most recent available during the period specified. Data refer to women
- and men aged 20-59, unless otherwise specified.

  Based on the age at which women and men can retire and receive full or partial benefits.
- Proportion of older women and men (above statutory pensionable age) receiving an old-
- age pension. d. Data refer to the most recent available during the period specified.
- Total annual public social protection expenditure is the sum of expenditure (including benefit roral annual public social protection expenditure is the sum of expenditure (including benefit expenditure and administration costs) of all existing public social security/social protection schemes or programmes in the country. The scope of the indicators corresponds to the scope of the Social Security (Minimum Standards) Convention, (No. 102) (ILO 1952), which established 9 classes of benefits: medical care, sickness benefit, unemployment benefit, oldage benefit, employment injury benefit, family benefit, maternity benefit, invalidity benefit

	Н	EALTH SERVICES			
Public health expenditure, % of GDP <sup>r</sup>					ISO
					COUNTRY CODE <sup>Ψ</sup>
(% of GDP)					
6.1	144	21.1	0.1	0.7	RWA
2.5	144	51.6	0.5	1.9	STP
2.8	96	34.1	0.1	0.4	SEN
4.3	1,197	2.4	1.5	7.9	SYC
2.5	205	76.2	0.0	0.2	SLE
			0.0	0.1	SOM
4.2	982	7.2	0.8	4.9	ZAF
1.0	33	56.7			SSD
1.7	159	73.7	0.3	0.8	SDN
6.3	447	10.9	0.2	1.6	SWZ
4.4	75	41.1	0.1	0.3	TGO
1.9	108	49.3	0.1	1.3	UGA
2.8	109	31.8	0.0	0.2	TZA
4.2	112	23.9	0.1	0.8	ZMB
			0.1	1.3	ZWE
4.4	1,105	30.2	3.1	6.7	
	·				
8.1	5,575	15.5	3.0	9.2	
3.0	449	29.7	1.5	2.1	
3.9	964	32.1	1.9	3.8	
2.4	447	23.9	1.6	2.5	
1.5	202	49.4	0.7	1.4	
3.0	159	28.1	0.2	1.0	
6.5	1,121	22.2	1.5	3.2	

and survivors' benefit, plus other income support and assistance programmes, including conditional cash transfers, available to the poor and not included under the above classes. Public health expenditure consists of recurrent and capital spending from government (central

- and local) budgets, external borrowings and grants (including donations from international agencies and non-governmental organizations), and social (or compulsory) health insurance funds.
- g. The total health expenditure is the sum of public and private health expenditures as a ratio of total population. It covers the provision of health services (preventive and curative), family planning activities, nutrition activities, and emergency aid designated for health, but does not include provision of water and sanitation. Data are in international dollars converted using 2005 PPP rates.
- Out-of-pocket expenditure is any direct outlay by households, including gratuities and in-kind payments, to health practitioners and suppliers of pharmaceuticals, therapeutic
- appliances, and other goods and services whose primary intent is to contribute to the restoration or enhancement of the health status of individuals or population groups. It is a part of private health expenditure.
- Physicians include generalist and specialist medical practitioners.
- Nurses and midwives include professional nurses, professional midwives, auxiliary nurses, auxiliary midwives, enrolled nurses, enrolled midwives and other associated personnel, such as dental nurses and primary care nurses.
- Pensions tested. Means tested.
- Universal.
- Universal with recovery from high-income earners.
- Based on the age at which women and men can retire and receive full benefits.
- Regional programme.

### ANNEX 6:

# CONVENTION ON THE ELIMINATION OF ALL FORMS OF DISCRIMINATION AGAINST WOMEN

					RESERVATIO	NS TO CED	AW		
	CEDAW status <sup>a</sup>	Optional protocol <sup>b</sup>	Compatibility with religious, customary or traditional laws and practices <sup>c</sup>	Elimination of discrimination <sup>d</sup>	Equality in employment <sup>e</sup>	Equality of nationality <sup>f</sup>	Equality to choose residence <sup>g</sup>	Equal rights in marriage and family <sup>h</sup>	Social protection <sup>i</sup>
Central and Eastern Europe	and Central Asia								
Albania	ratified	ratified							
Armenia	ratified	ratified							
Azerbaijan	ratified	ratified							
Belarus	ratified	ratified							
Bosnia and Herzegovina	ratified	ratified							
Bulgaria	ratified	ratified							
Croatia	ratified	ratified							
Cyprus	ratified	ratified							
Czech Republic	ratified	ratified							
Estonia	ratified								
Georgia	ratified	ratified							
Hungary	ratified	ratified							
Kazakhstan	ratified	ratified							
Kyrgyzstan	ratified	ratified							
Latvia	ratified								
Lithuania	ratified	ratified							
Montenegro	ratified	ratified							
Poland	ratified	ratified							
Moldova, Republic of	ratified	ratified							
Romania	ratified	ratified							
Russian Federation	ratified	ratified							
Serbia	ratified	ratified							
Slovakia	ratified	ratified							
Slovenia	ratified	ratified							
Tajikistan	ratified	ratified							
The former Yugoslav Republic of Macedonia	ratified	ratified							
Turkey	ratified	ratified							
Turkmenistan	ratified	ratified							
Ukraine	ratified	ratified							
Uzbekistan	ratified								
Developed Regions									
Andorra	ratified	ratified							
Australia	ratified	ratified			reservation				reservation
Austria	ratified	ratified			reservation				
Belgium	ratified	ratified							
Canada	ratified	ratified							
Denmark	ratified	ratified							
Finland	ratified	ratified							
France	ratified	ratified				reservation			
Germany	ratified	ratified							
Greece	ratified	ratified							
Iceland	ratified	ratified							
Ireland	ratified	ratified			reservation			reservation <sup>m</sup>	
Israel	ratified		reservation					reservation	
Italy	ratified	ratified							
Japan	ratified								
Liechtenstein	ratified	ratified							
Luxembourg	ratified	ratified							

### RESERVATIONS TO CEDAW

	CEDAW status°								Social protection <sup>i</sup>
Monaco	ratified					reservation		reservation	reservation
Netherlands	ratified	ratified				reservation		reservation	reservation
New Zealand	ratified	ratified	reservation	reconstitut					
	ratified	ratified	reservation	reservation					
Norway									
Portugal	ratified	ratified							
San Marino	ratified	ratified							
Spain	ratified	ratified							
Sweden	ratified	ratified							
Switzerland	ratified	ratified						reservation	
United Kingdom	ratified	ratified				reservation		reservation <sup>l</sup>	reservation
United States	has signed but not ratified	-	-	-	-	-	-	-	-
East Asia and the Pacific									
Brunei Darussalam	ratified		reservation			reservation		~	
Cambodia	ratified	ratified							
China	ratified								
Democratic People's Republic of Korea	ratified			reservation		reservation			
Fiji	ratified								
Hong Kong, China (SAR)	-	-	-	-	-	-	-	-	-
Indonesia	ratified	signature only							
Kiribati	ratified								
Lao People's Democratic Republic	ratified								
Malaysia	ratified		reservation			reservation		reservation	
Marshall Islands	ratified								
Micronesia (Federated States of)	ratified			reservation	reservation			reservation	reservation
Mongolia	ratified	ratified							
Myanmar	ratified								
Nauru	has not signed or ratified	_	-	-	_	_	_	_	_
Palau	has not signed or ratified	_	_	_	_	_	-	_	-
Papua New Guinea	ratified								
Philippines	ratified	ratified							
Korea, Republic of	ratified	ratified				reservation		reservation	
Samoa	ratified								
Singapore	ratified		reservation	reservation	reservation			reservation	
Solomon Islands	ratified	ratified							
Thailand	ratified	ratified							
Timor-Leste	ratified	ratified							
Tonga	has not signed or ratified	_	_	_	_	_	_	_	_
Tuvalu	ratified								
Vanuatu	ratified	ratified							
Viet Nam	ratified								
Latin America and the Co									
Antigua and Barbuda	ratified	ratified							
Argentina	ratified	ratified							
Bahamas	ratified	Tallifed		reservation		reservation			
Barbados	ratified			70001 7011011		. Coci vanon			
Belize	ratified	ratified							
20.120	rainieu	Tannea							

### ANNEX 6:

# CONVENTION ON THE ELIMINATION OF ALL FORMS OF DISCRIMINATION AGAINST WOMEN

			RESERVATIONS TO CEDAW							
	CEDAW status°	Optional protocol <sup>b</sup>	Compatibility with religious, customary or traditional laws and practices <sup>c</sup>	Elimination of discrimination <sup>d</sup>	Equality in employmente	Equality of nationality <sup>f</sup>	Equality to choose residence <sup>9</sup>	Equal rights in marriage and family <sup>h</sup>	Social protection	
Bolivia (Plurinational State of)	ratified	ratified		,						
Brazil	ratified	ratified								
Chile	ratified	signature only								
Colombia	ratified	ratified								
Costa Rica	ratified	ratified								
Cuba	ratified	signature only								
Dominica	ratified									
Dominican Republic	ratified	ratified								
Ecuador	ratified	ratified								
El Salvador	ratified	signature only								
Grenada	ratified	•								
Guatemala	ratified	ratified								
Guyana	ratified									
Haiti	ratified									
Honduras	ratified									
Jamaica	ratified									
Mexico	ratified	ratified								
Nicaragua	ratified									
Panama	ratified	ratified								
Paraguay	ratified	ratified								
Peru	ratified	ratified								
Saint Kitts and Nevis	ratified	ratified								
Saint Lucia	ratified	ramioa								
Saint Vincent and the Grenadines	ratified									
Suriname	ratified									
Trinidad and Tobago	ratified									
Uruguay	ratified	ratified								
Venezuela (Bolivarian Republic of)	ratified	ratified								
Middle East and North Africa	1									
Algeria	ratified			reservation			reservation	reservation		
Bahrain	ratified		reservation	reservation		reservation		reservation		
Egypt	ratified		reservation	reservation				reservation		
Iraq	ratified		reservation	reservation				reservation		
Jordan	ratified		100011411011	100011411011		reservation		reservation		
Kuwait	ratified		reservation			reservation		reservation		
Lebanon	ratified		. ccc. valion			reservation		reservation		
Libya	ratified	ratified	reservation	reservation		. Cool validit		reservation		
Morocco	ratified	Tallifed	reservation <sup>k</sup>	reservation <sup>k</sup>			reservation <sup>k</sup>	. 0001 Valio11		
Oman	ratified		reservation	16361 VUIIOII		reservation	reservation	reservation		
Qatar	ratified		reservation <sup>k</sup>	reservation		reservation	reservation	reservation		
Saudi Arabia	ratified			reservation			reservation	reservation		
			reservation			reservation		~		
State of Palestine	ratified					*************	**************************************	**************		
Syrian Arab Republic	ratified		reservation	reservation		reservation	reservation	reservation		
Tunisia	ratified	ratified								
United Arab Emirates	ratified		reservation	reservation		reservation		reservation		

## RESERVATIONS TO CEDAW

	CEDAW status <sup>a</sup>	Optional protocol <sup>b</sup>	Compatibility with religious, customary or traditional laws and practices <sup>c</sup>	Elimination of discrimination <sup>d</sup>	Equality in employment	Equality of nationality <sup>f</sup>	Equality to choose residence <sup>g</sup>	Equal rights in marriage and family <sup>h</sup>	Social protection <sup>i</sup>
Yemen	ratified								
South Asia									
Afghanistan	ratified								
Bangladesh	ratified	ratified	reservation	reservation				~	
Bhutan	ratified								
India	ratified		reservation <sup>k</sup>					$reservation^{k} \\$	
Iran (Islamic Republic of)	has not signed or ratified	-	-	-	-	-	-	-	-
Maldives	ratified	ratified	reservation					reservation	
Nepal	ratified	ratified							
Pakistan	ratified								
Sri Lanka	ratified	ratified							
Sub-Saharan Africa									
Angola	ratified	ratified							
Benin	ratified	signature only							
Botswana	ratified	ratified							
Burkina Faso	ratified	ratified							
Burundi	ratified	signature only							
Cabo Verde	ratified	ratified							
Cameroon	ratified	ratified							
Central African Republic	ratified								
Chad	ratified	signature only							
Comoros	ratified								
Congo	ratified	signature only							
Côte d'Ivoire	ratified	ratified							
Democratic Republic of the Congo	ratified								
Djibouti	ratified								
Equatorial Guinea	ratified	ratified							
Eritrea	ratified								
Ethiopia	ratified								
Gabon	ratified	ratified							
Gambia	ratified								
Ghana	ratified	ratified							
Guinea	ratified								
Guinea-Bissau	ratified	ratified							
Kenya	ratified								
Lesotho	ratified	ratified	reservation	reservation					
Liberia	ratified	signature only							
Madagascar	ratified	signature only							
Malawi	ratified	signature only							
Mali	ratified	ratified							
Mauritania	ratified		reservation					reservation	reservation
Mauritius	ratified	ratified							
Mozambique	ratified	ratified							

#### **ANNEX 6:**

# CONVENTION ON THE ELIMINATION OF ALL FORMS OF DISCRIMINATION AGAINST WOMEN

			RESERVATIONS TO CEDAW						
	CEDAW status <sup>a</sup>	Optional protocol <sup>b</sup>	Compatibility with religious, customary or traditional laws and practices <sup>c</sup>	Elimination of discrimination <sup>d</sup>	Equality in employmente	Equality of nationality <sup>f</sup>	Equality to choose residence <sup>9</sup>	Equal rights in marriage and family <sup>h</sup>	
Namibia	ratified	ratified							
Niger	ratified	ratified	reservation	reservation			reservation	reservation	
Nigeria	ratified	ratified							
Rwanda	ratified	ratified							
São Tomé and Príncipe	ratified	signature only							
Senegal	ratified	ratified							
Seychelles	ratified	ratified							
Sierra Leone	ratified	signature only							
Somalia	has not signed or ratified	-	-	-	-	-	-	-	-
South Africa	ratified	ratified							
South Sudan	has not signed or ratified	-	-	-	-	-	-	-	-
Sudan	has not signed or ratified	-	-	-	-	-	-	-	-
Swaziland	ratified								
Togo	ratified								
Uganda	ratified								
United Republic of Tanzania	ratified	ratified							
Zambia	ratified	signature only							
Zimbabwe	ratified								

#### Source

Columns 1-9: UN Women systematisation based on data from UN 2015, as of March 2015

#### Notes:

- "-" indicates where information on CEDAW status and/or CEDAW reservations are not applicable.
  - The table does not include reservations entered by countries which extend, or reserve the right to extend, more favourable treatment to women, because these measures, used to address structural discrimination against women, are explicitly mandated by the Convention, in the form of temporary special measures.
- Indicates countries that have no explicit reservation to Article 16 on equal rights in marriage
  and family, but they maintain a general reservation in relation to the use of religious laws that
  mandate differential treatment of men and women in respect to family law or "personal law"
  matters.
- a. The Convention on the Elimination of All Forms of Discrimination against Women was adopted in 1979 by the United Nations General Assembly in its resolution A/RES/34/180. It came into force on 3 September 1981.
- b. The Optional Protocol to the Convention on the Elimination of All Forms of Discrimination against Women was adopted by the United Nations General Assembly on 6 October 1999 in its resolution A/RES/54/4 and came into force on 22 December 2000. Article 2 of the Protocol states that: 'Communications may be submitted by or on behalf of individuals or groups of individuals, under the jurisdiction of a State Party, claiming to be victims of a violation of any of the rights set forth in the Convention by that State Party. Where a communication is submitted on behalf of individuals or groups of individuals, this shall be with their consent unless the author can justify acting on their behalf without such consent."
- c. 'Compatibility with religious laws or traditional codes' indicates that a State finds some provisions of CEDAW incompatible with traditional codes that the State cannot or will not change; this category includes countries that explicitly adhere to Shari'a or tribal laws or that protect and grant supremacy to minority traditions over their own national laws.
- d. 'Elimination of discrimination' indicates reservations to the commitments to condemn discrimination against women in 'all its forms' contained in Article 2. The CEDAW Committee has identified these rights as central to the object and purpose of the Convention.
- 'Equality in employment' indicates reservations to CEDAW's provisions on equality in employment.

- f. 'Equality of nationality' refers to reservations concerning Article 9, which ensures equal nationality and citizenship rights, including the transmission of citizenship from mother to child.
  g. 'Equality to choose residence' reflects a country's reservation to Article 15(4), which
- Equality to choose residence reflects a country's reservation to Africia 15(4), which
  accords to men and women the same legal rights with regard to their movement and the
  freedom to choose their residence and domicile.
- h. 'Equal rights in marriage and family' encapsulates reservations from countries to CEDAW's provisions on rights relating to marital and family issues, including the obligation to ensure women and men equal rights to marry, to exercise free and full consent, to dissolve marriage, to make parental decisions, to decide on the number and spacing of children, to act as guardian to their children, to choose a profession, and to own and manage property. Most of these relate to Article 16. The CEDAW Committee has identified these rights as central to the object and purpose of the Convention.
- Reservations in this category are entered by Member States in relation to articles of CEDAW on social protection and social security (Articles 11(e); 14(2)(c); 11(2)(b); and 13 (o)), including on pensions, maternity leave, family benefits and unemployment and disability benefits.
- k. This reservation is expressed in the form of a Declaration
- I. The text of the reservation reads: 'As regards subparagraph 1 (f) of article 16, the United Kingdom does not regard the reference to the paramountcy of the interests of the children as being directly relevant to the elimination of discrimination against women, and declares in this connection that the legislation of the United Kingdom regulating adoption, while giving a principal position to the promotion of the children's welfare, does not give to the child's interests the same paramount place as in issues concerning custody over children'.
- m. The text of the reservation reads: 'Articles 16, 1 (d) and (f): Ireland is of the view that the attainment in Ireland of the objectives of the Convention does not necessitate the extension to men of rights identical to those accorded by law to women in respect of the guardianship, adoption and custody of children born out of wedlock and reserves the right to implement the Convention subject to that understanding'.

#### **ANNEX 7:**

Colombia

## UN WOMEN REGIONAL GROUPINGS

#### **CENTRAL AND EASTERN EUROPE AND CENTRAL ASIA**

Montenegro Tajikistan Albania Czech Republic

Poland The former Yugoslav Republic of Armenia Estonia

Macedonia Azerbaijan Georgia Republic of Moldova Turkey Hungary Romania Belarus Turkmenistan Bosnia and Herzegovina Kazakhstan Russian Federation Ukraine Bulgaria Kyrgyzstan Serbia Uzbekistan

Croatia Latvia Slovakia Cyprus Lithuania Slovenia

**DEVELOPED REGIONS** 

Andorra Germany Luxembourg Spain Australia Malta . Sweden Greece Austria Iceland Monaco Switzerland Belaium Ireland Netherlands United Kingdom

Canada Israel New Zealand Denmark Italy Norway Finland lapan Portugal France Liechtenstein San Marino

#### **EAST ASIA AND THE PACIFIC**

**United States** 

Brunei Darussalam Kiribati Solomon Islands Nauru Lao People's Democratic Republic Cambodia Palau Thailand Papua New Guinea Timor-Leste Malaysia

Democratic People's Republic of Korea Marshall Islands Philippines Tonga

Micronesia (Federated States of) Republic of Korea Tuvalu Hong Kong, China (SAR) Mongolia Samoa Vanuatu Indonesia Myanmar Singapore Viet Nam

### **LATIN AMERICA AND THE CARIBBEAN**

Antigua and Barbuda Costa Rica Haiti Saint Vincent and the Grenadines Argentina Cuba Honduras

Bahamas Dominica lamaica Suriname

Dominican Republic Barbados Trinidad and Tobago Mexico Uruguay Belize Ecuador Nicaragua

Bolivia (Plurinational State of) El Salvador Panama Venezuela (Bolivarian Republic of) Brazil Grenada Paraguay

Chile Guatemala Peru Saint Kitts and Nevis

#### MIDDLE EAST AND NORTH AFRICA

Algeria Kuwait Qatar United Arab Emirates

Bahrain Lebanon Saudi Arabia Yemen Egypt Libya State of Palestine

Morocco Syrian Arab Republic Iraq Tunisia Jordan Oman

Guyana

### **SOUTH ASIA**

Afghanistan India Nepal Bangladesh Iran (Islamic Republic of) Pakistan Bhutan Maldives Sri Lanka

#### **SUB-SAHARAN AFRICA**

Angola Djibouti Malawi Somalia Mali South Africa Benin Equatorial Guinea Botswana Eritrea Mauritania South Sudan Mauritius Burkina Faso Ethiopia Sudan

Burundi Gabon Mozambique Swaziland Cabo Verde Gambia Namibia Togo Cameroon Ghana Niger Uganda

Central African Republic Guinea United Republic of Tanzania Nigeria Chad Guinea-Bissau Rwanda 7ambia

São Tomé and Príncipe Comoros Kenya Zimbabwe Congo Lesotho Senegal

Seychelles Liberia Democratic Republic of the Congo Madagascar Sierra Leone

# **BACKGROUND PAPERS**

# TO SUPPORT THE PREPARATION OF THE PROGRESS OF THE WORLD'S WOMEN REPORT, UN WOMEN COMMISSIONED OVER 35 BACKGROUND PAPERS BASED ON RESEARCH OF MORE THAN 50 EXPERTS FROM AROUND THE WORLD:

Albelda, Randy and Diana Salas Coronado. *Healthcare Access in the United States: The Patchwork "Universalism" of the Affordable Care Act.* 

Allotey, Pascale and Sharuna Verghis. Gender, Social Protection and Universal Health Coverage.

Arza, Camila. The Gender Dimensions of Pension Systems: Policies and Constraints for the Protection of Women in Old Age.

Bakker, Isabella. Gender and Global Economic Governance: Ideas, Institutions and Power Potentials.

Başlevent, Cem and Ayşenur Acar. Turkey: Gender and Labour Market Analysis.

Blofield, Merike and Juliana Martinez Franzoni. Work-Family Relations and Inequality in Latin America: The Case of Parental Leave and Care Services.

Braunstein, Elissa. Economic Growth and Social Reproduction: Gender Inequality as Cause and Consequence.

Budlender, Debbie. Gender Equality and Funding Social Policy: Does the Source of Revenue Matter?

Brown, Merle and Debbie Budlender. Spring-Cleaning at Supercare.

Cichon, Rebecca. A Long Way to Go Towards Equality: An Actuarial Estimation of Gender Specific Lifetime Income Gaps in Selected European Countries.

Comblon, Virginie, Anne-Sophie Robillard and François Roubaud. *Gender Analysis of Labor Market Outcomes in the African Region: Evidence from Cameroon and Mali over the Last Decade.* 

Daly, Mary. Child-Related Financial Transfers and Early Childhood Education and Care: A Review of Key Developments, Impacts and Influences in Child-Related Support to Families.

Dong, Xiao-yuan, Shi Li and Sui Yang. Gender Analysis of Labor Market Outcomes in China in the First Decade of the 21st Century.

Elson, Diane. Redressing Socio-Economic Disadvantage: Women's Economic and Social Rights and Economic Policy.

Folbre, Nancy. The Production of People by Means of People.

Fredman, Sandra and Beth Goldblatt. Gender Equality and Human Rights.

Gammage, Sarah and Carla Kraft. Mexico: Gender and Labour Market Analysis in the Decade of the Millennium.

Gammage, Sarah, Carla Kraft and Tomas Albuquerque. *Brazil: Gender and Labour Market Analysis in the Decade of the Millennium.* 

Gammage, Sarah, Carla Kraft and Tomas Albuquerque. *Ecuador: Gender and Labour Market Analysis in the Decade of the Millennium.* 

Gornick, Janet C. and Markus Jäntti. *Gender and Poverty: A Cross-National Study of 37 High- and Middle-Income Countries*.

Hassim, Shireen. Precarious Democracy: Rebuilding States, Rights and the Public Sphere in Rebellious Times.

Htun, Mala and Laurel Weldon. Progressive Policy Change on Women's Economic and Social Rights.

Jolly, Margaret, Helen Lee, Katherine Lepani, Anna Naupa, and Michelle Rooney. Falling through the Net? Gender and Social Protection in the Pacific.

Kedir, Abbi. Ethiopia: Livelihood and Labour Market Insecurity.

Kothari, Miloon. Women's Right to Adequate Housing.

Narsey, Wadan. Fiji: Gender and Labour Market Analysis.

Narsey, Wadan. Vanuatu: Gender and Labour Market Analysis.

O'Hanlon, Lucinda. Women and the Right to Water and Sanitation.

Pickbourn, Lynda. Gender Equality and Social Protection in Poverty Reduction Strategy Papers, 2000-2013.

Plomien, Ania and Monika Potoczna. *Gender Analysis of Labour Market Outcomes in Poland, Romania and Russia in the 2000s.* 

Posel, Dorrit and Daniela Casale. Gender, Education and Labour Market Outcomes.

Pose, Dorrit and Daniela Casale. Gender, Education and Labour Market Outcomes: Case Study-South Africa.

Raveendran, Govindan. India: Gender and Labour Market Analysis.

Roever, Sally and Martha Chen. Making Women's Self-Employment More Viable.

Said, Mona, Andrew Petrovich and Amira Khalil. Egypt: Gender and Labour Market Analysis.

Said, Mona, Andrew Petrovich and Merna Aboul-Ezz. Iran: Gender and Labour Market Analysis.

Suh, Jooyeoun and Nancy Folbre. Valuing Unpaid Child Care in the U.S.: A Prototype Satellite Account Using the American Time Use Survey.

Tripp, Aili Mari. Women's Rights Mobilization across Difference.

# **ENDNOTES**

### **EXECUTIVE SUMMARY**

- 1. UN Economic and Social Council 2015.
- UN Women calculations using data from ILO 2015c.
- 3. Cichon 2014.
- 4. UN DESA 2010
- 5. UNDP 2013b.
- WHO et al. 2014.
- 7. UNICEF 2015.
- 8. ILO 2012a.
- 9. UN 2014a.
- 10. UN Women 2014b.
- 11. Lagarde 2014.
- 12. Kabeer and Natali 2013.
- 13. UN CESCR 2005.
- 14. ILO 2013b
- 15. The causality of these two developments may run either way. Indeed, family-friendly policies are often put in place in response to growing female labour force participation, but their existence may then make it possible for more women to join the labour force.
- 16. ILO 2014h.
- 17. ILO 2011c.
- 18. ILO 2014f.
- 19. Hollingshead 2010; Hutton 2012.
- 20. Mkandawire 2005; Korpi and Palme 1998.
- 21. Htun and Weldon 2011, 2014, 2012.

#### **CHAPTER 1**

- 1. World Bank 2015b
- 2. UN DESA 2013a.
- 3. UNDP 2013b.
- 4. Fukuda-Parr et al. 2013; UN Women 2014b.
- 5. Lagarde 2014.
- 6. FAO 2011
- 7. Seguino 2000.
- 8. This approach follows the lines of Sen 1999.
- 9. Khan and Petrasek 2014.
- 10. Fredman 2011; Fredman and Goldblatt 2014.
- 11. Khan and Petrasek 2014.
- 2. There are, however, a few exceptions. While women and men have the right to vote in Saudi Arabia, women are yet to vote in an election. Both women and men have limited voting rights in Brunei Darussalam. In the United Arab Emirates (UAE) there is limited suffrage as the Parliament is indirectly elected. In some countries women are unable to be head of State because of discriminatory rules of hereditary accession (IPU 2015).
- 13. Htun and Weldon 2011.
- 14. Ibid. Data for the Dominican Republic are available in the case of family law and included, which increases the sample size to 71 (rather than the 70 countries mentioned in the title of the paper).

- 15. Going beyond the 71 countries included in the Htun and Weldon data set, some 24 States continue to uphold reservations to article 16 of CEDAW on equality in marriage and family life, citing conflict with cultural norms or religious laws (Annex 6).
- Harrak 2009; Pittman and Naciri 2010; UN Human Rights Council 2012c.
- 17 Htun and Weldon 2011
- Htun and Weldon 2015. See also Htun and Weldon Forthcoming.
- 19. UN Women 2011.
- 20. UN General Assembly 2012a.
- 21. Hallward-Driemeier et al. 2013.
- 22. Htun and Weldon 2014.
- 23. In 1975, for example, 32 countries (out of 70) had laws against women doing night work and 28 had restrictions on women working in specific occupations; by 2005 this had declined to 21 and 23 countries, respectively.
- 24. See Chapter 2 for an elaboration of equal pay legislation and the distinction between a narrowly defined 'equal pay for equal work' provision as opposed to the more expansive 'equal pay for work of equal value', which is more effective in addressing gender-based pay gaps in the context of labour market segregation.
- 25. Htun and Weldon 2014.
- Nevertheless, a number of low-income countries have been able to provide paid maternity leave for 12 weeks for the small proportion of women who work in the formal sector.
- 27. Seguino 2013b.
- 28. Ibid.
- 29. Connell and Pearse 2014.
- Heilman et al. 2004.
- Occupational segregation and its associated gender-based pay gaps are discussed in more detail in Chapter 2.
- 32. Agarwal 1994.
- 3. Landesa 2013; Rao 2014. The Landesa study focuses on Andhra Pradesh, Bihar and Madhya Pradesh. A study focusing on Karnataka and Maharashtra, where the Act was amended a decade earlier, suggests that daughters have been increasingly able to inherit land as a result of legal reforms, even though the legal amendment did not fully eliminate gender inequality (Deininger et al. 2010).
- 34. Whitehead 2009.
- 35. UN Women 2011.
- 36. Dasgupta 2011.
- 37. Nasri and Tannous 2014.
- 38. Dahlerup 2005.
- 39. Seguino 2013b; Phillips 2004.
- 40. UN CESCR 2005, para. 7.
- Schöpp-Schilling 2003.
- 42. Otto 2014.

- 43. UN CEDAW 2004, para. 8.
- 44. UN CESCR 2005, para. 7.
- 45. UN CEDAW 2004, note 1.
- 46. Dairiam 2014.
- WBG 2012; UN Women 2014b; UN CEDAW 2013, paras. 20–21.
- 48. UN Human Rights Council 2015.
- 49. Otto 2014.
- 50. UN CEDAW 2004.
- 51. This section draws on Elson 2014.
- 52. Eide 1983, Eide 1984, Eide 1987. This approach was first presented in Eide et al. 1984: 154. These principles have since been used by the United Nations Committee on Economic, Social and Cultural Rights in its general comments on specific rights, including those to education, health, water, work and social security.
- 53. UN CESCR 2008.
- UN CESCR 1995, para. 9; UN CESCR 1999a, para. 9.
- 55. UN Human Rights Council 2014.
- 6. UN CESCR 1990.
- 57. See UN CESCR 1999b; UN CESCR 1999c; and UN CESCR 2000, respectively.
- 58. UN CESCR 1991, para. 12; UN CESCR 1999b, para. 28; UN CESCR 2000, para. 18.
- 59. If such retrogressive measures are deliberate, then the State has to show that they have been 'introduced after consideration of all alternatives and are fully justifiable by reference to the totality of rights provided for in the Covenant and in the context of the full use of the maximum of available resources'. UN CESCR 1990, para. 9; UN CESCR 1999c, para. 45; UN CESCR 2000, para. 32; UN CESCR 2003, para. 19.
- 60. Pillay 2012.
- 61. UN General Assembly 1966, article 2(2); UN CESCR 1990, para. 1; UN CESCR 1999c, para. 43; UN CESCR 2000, para. 30; UN CESCR 2003, para. 17.
- UN CESCR 2005, para. 37. See further UN CESCR 2000, para. 54; UN CESCR 2003, paras. 16(a) and 48.
- 33. OHCHR and CESR 2013.
- 64. Utting and Zammit 2006; Razavi et al. 2012.
- 65. Utting 2005; Razavi et al. 2012.
- ILO 2011b. See also Newitt 2013; OHCHR and CESR 2013.
- 67. Newitt 2013.
- 68. Ibid.
- 69. Barrientos and Smith 2006; Barrientos 2008; Zammit 2008; Bain 2010; Newitt 2013.
- 70. OHCHR and CESR 2013.
- 71. Ibic
- 72. UN Human Rights Council 2011a.
- UN Women calculations using data from World Bank 2015d. Country income group classification is based on the World Bank

- classification of low-income economies as those with a gross national income (GNI) per capita of \$1,045 or less in 2013; middle-income economies as those with a GNI per capita of more than \$1,045 but less than \$12,746; and high-income economies as those with a GNI per capita of \$12,746 or more. See World Bank 2015a.
- 74. Ortiz and Cummins 2013; UN Women 2014b.
- 75. OHCHR and CESR 2013.
- 76. Kabeer 2013.
- 77. UN CEDAW 2013, para. 20.
- 78. de Mesquita et al. 2005.
- 79. Hassim 2014.
- Byrnes and Freeman 2011; Lawyers Collective 2014.
- 81. OHCHR and CESR 2013.
- 82. Lee 2007; Paidar 2001.
- 83. Kabeer 2013.
- 84. Ibid.
- 85. Sen 2004.
- 86. Kabeer 2013.
- 87. Khan and Petrasek 2014.
- 88. In the background paper prepared for this report, Sandra Fredman and Beth Goldblatt carried out extensive review of existing human rights treaties and current interpretations of international treaty obligations (see Annex 1 on scope and methodology of the review). The framework they developed also draws on also draws on Fredman 2002; Fredman 2011; Fredman and Goldblatt 2014.
- The three core dimensions of this framework resonate with the framework proposed by Nancy Fraser on 'redistribution, recognition, representation'. See Dahl et al. 2004.
- UN Women calculations using data from ILO 2015c.
- 91. UN Women 2012b; UN 2014b.
- The much cited 'factoid' that 70 per cent of the world's poor are women is now widely regarded as improbable. See Marcoux 1998.
- This methodology was first developed by ECLAC as the Poverty Femininity Index. See ECLAC 2004.
- 94. Research shows that female-headed households are not always the poorest: for example, households where an adult male has migrated and remits funds may be relatively better off. See Chant 1997 and Kabeer 1997.
- 95. ECLAC 2013.
- 96. UN 2014b.
- 97. There are only 23 countries with data disaggregated by both gender and wealth quintile that allow a comparison between the early 2000s (2000–2005) and the most recent year available (2007–2013).
- 98. Cambodia, Colombia, Malawi (2000, 2010); Egypt (2000, 2008); Haiti (2000, 2012); Namibia (2000, 2013); Benin, Nepal, Uganda (2001, 2011); Mali (2001, 2012); Zambia (2001, 2007); Dominican Republic (2002–2013); Bolivia (Plurinational State of), Ghana, Kenya, Madagascar (2003, 2008); Burkina Faso (2003, 2010); Mozambique (2003, 2011); Cameroon (2004, 2011); Lesotho (2004, 2009); Guinea (2005, 2012); Rwanda, Senegal (2005,

- 99. UIS 2015. The gender parity index is the ratio of the number of female students enrolled at primary, secondary or tertiary levels of education to the number of male students in each level.
- 100. UNESCO 2014a.
- 101. Ibid.
- 102. In the absence of comprehensive records of deaths and of causes of death, measuring maternal death accurately is difficult. While estimates are often used to fill the data gaps, these can vary widely depending on the data sources and modelling methodology used (see the commentary on gender statistics in the Annex).
- 103. Armenia, Cambodia, Colombia, Malawi (2000, 2010); Haiti, Peru (2000, 2012); Namibia (2000, 2013); Benin, Nepal, Uganda (2001, 2011); Zambia (2001, 2007); Dominican Republic (2002–2013); Bolivia (Plurinational State of), Ghana, Madagascar (2003, 2008); Burkina Faso (2003, 2010); Mozambique (2003, 2011); Nigeria, Philippines (2003, 2013); Cameroon (2004, 2011); Lesotho (2004, 2009); United Republic of Tanzania (2004, 2010); Guinea (2005, 2012); Rwanda, Senegal (2005, 2010).
- 104. UN 2014a.
- 105. There are only 25 countries with data disaggregated by both gender and wealth quintile that allow a comparison between the early 2000s (2000–2005) and the most recent year available (2007–2013).
- 06. Fukuda-Parr et al. 2013; Ortiz and Cummins 2013; UN Women 2014b.
- 107. UN Women 2014b.
- 108. Ibid.; Emmett 2009; ILO and Asian Development Bank 2011.
- Quisumbing et al. 2008; Hossain et al. 2013;
   UN Women 2014d.
- 110. UN Women 2014b and sources cited therein.
- 111. Ortiz and Cummins 2013; ILO 2014h.
- 112. Elson 2014.
- 113. OHCHR and UN Habitat 2009.
- 114. UN General Assembly 2006, para. 17c.
- 115. OECD 2012a.
- 116. Budig and Misra 2008; Razavi and Staab 2010; see also Chapter 2.
- 117. Esping-Andersen 2009 refers to this as the 'incomplete revolution' of our time.
- 118. Esping-Andersen 2009.
- 119. UN Human Rights Council 2012b.
- 120. Phelan et al. 2008.
- 121. Rollins 1987; Staab and Maher 2006.
- 122. UN Human Rights Council 2012b.
- 123. WHO 2013; Devries et al. 2013.
- 124. Calderón et al. 2011; Date-Bah 2003.125. UN Economic and Social Council 2012a.
- 126. Martin et al. 2009; Amnesty International 2013; Di Silvio 2011; HRW 2008, HRW 2014; IRIN 2011; Mieses 2009; The Advocates for Human Rights 2011; The Government of South Africa 2014; UN Human Rights Council 2007; Vetten et al.
- 2008. 127. Marcus 2009.
- 128. UN CEDAW 1992.

- 129. UN Economic and Social Council 2013b.
- 130. Kabeer 1999.
- 131. Feminist analyses of agency emphasize the role of social structures in framing women's possibilities for agency and the social (that is, collective) activities through which agency is exercised. This brings agency closer to notions of voice and participation (Madhok et al. 2013).
- 132. Goetz and Musembi 2008.
- 133. Stiefel and Wolfe 1994.
- 134. UNIFEM (now part of UN Women) 2008.
- 135. UN 2014a.
- There are no comprehensive global figures available for women's representation in local government.
- 137. Goetz 2009.
- 138. The 'critical mass' argument, based on evidence from Scandinavian countries, suggests that when women make up about 30 per cent or more of decision makers, this is likely to produce significant shifts in policy in favour of women's rights (Dahlerup 1986).
- 139. UNRISD 2005.
- 140. Chattopadhyay and Duflo 2004.
- 141. Agarwal 2010; this study shows that the range is wider than the magic one third having to be women and can lie anywhere between 25 and 33 per cent.
- 142. Everett 2008.
- 143. Goetz 2009.
- 144. UNRISD 2005.
- 145. Ibid
- 146. Nijeholt et al. 1998; Htun and Weldon 2012.
- 147. Goetz 2009.
- 148. Blofield 2012.
- 149. Bhattacharjya et al. 2013.
- 150. Molyneux 1985.
- 151. Desmarais 2003; La Via Campesina 2014
- 152. Desmarais 2003.
- 153. Cornwall 2015.

#### **CHAPTER 2**

- 1. ILO 2009.
- 2. Kabeer 2012.
- 3. UN General Assembly 1948, Article 23.
- 4. UN CESCR 2006.
- UN CESCR 2006; UN General Assembly 1979, article 11. UN CEDAW 1989 also deals exclusively with equal pay.
- 6. UN General Assembly 1966, article 7.
- Ibid., article 6; UN General Assembly 1979, article 11.
- 8. UN General Assembly 1966, article 7.
- 9. Ibid., article 8
- 10. Ibid., articles 9 and 10.
- 11. UN Women 2011.
- Out of 140 countries with available data. World Bank 2015c.
- Out of 161 with available data. OECD 2015, see Annex 3.
- 14. Out of 139 and 138 countries with available data respectively. World Bank 2015c.

- Htun and Weldon 2014; Hallward-Driemeier et al. 2013.
- Out of 140 countries with available data. This
  refers to countries that place restrictions on
  the jobs that women who are neither pregnant
  nor nursing can do (World Bank 2015c).
- 17. Razavi and Staab 2010.
- 18. UN DESA 2010.
- 19. ILO 2013d.
- 20. ILO 2015c.
- 21. ILO 2014c.
- 22. Due to differences in the data, coverage and estimation methods, these figures, as presented in Annex 4, may differ slightly from those reported in ILO 2014c.
- 23. ILO 2014c.
- 24. Dolan and Sorby 2003.
- 25. Atkinson et al. 2011; UNDP 2013b.
- 26 UNRISD 2010a
- 27. ILO 2014g; World Bank 2012.
- 28. Lustig et al. 2012.
- 29. Elborgh-Woytek et al. 2013.
- 30. Berg 2010.
- This compares to an increase from 34 per cent to 40 per cent for employed men (Gammage et al. 2014a).
- 32. Berg 2009.
- The SIMPLES law is a simplified tax regime for mini and small enterprises. See Nes 2012.
- 34. IPEA 2009, as cited in Berg 2010. Bolsa Familia is a Brazilian conditional cash transfer programme introduced in 2003 as part of the Government's Fome Zero (Zero Hunger) Programme.
- 35. The employment-to-population ratio (also called employment rate), expressed as the number of people working for pay or profit as a percentage of the working age population, is also often used as another labour market indicator. The LFPR, the unemployment rate and the employment-to-population ratio are important indicators of the extent to which opportunities are available or barriers exist for people to participate in the labour market. For further definitions and discussions of the merits of these indicators. See ILO 2010c.
- ICLS 2013. For a summary of debates, see Card 2011.
- For additional changes to statistics of work, employment and labour underutilization, see ILO 2013q.
- 38. UN Women calculations using data from ILO
- Kapsos et al. 2014; Kannan and Raveendran 2012; Raveendran 2014.
- 40. Thévenon 2011; Plomien and Potoczna 2014.
- 41. UN DESA 2013b.
- 42. Assuming a normal working life of 45 years from age 20 to age 65. This estimate uses the method of Bloom, Canning et al. 2009, adjusted for the decline in median fertility rates globally from 5.2 per cent to 2.4 per cent.
- 43. Elson 1999; Kabeer 2012.
- 44. Kabeer 2008; Kandiyoti 1988.
- 45. ILO 2015c.

- Staying in education can also constitute a rational but costly response to a lack of opportunities for quality employment (McGuinness 2006).
- 47. This brief section cannot do justice to the full range of important policy issues related to gender equality and education. For further information on education and development, see the multiyear UNESCO Education for All: Global Monitoring Reports.
- 48. Malhotra et al. 2003
- UNESCO 2012b; UN Women calculations using data from Barro and Lee 2014. Values on mean years of education may differ from those presented in Annex 2 due to differences in regional coverage.
- 50. ESF 2006; Elborgh-Woytek et al. 2013.
- 51. Posel and Casale 2014a, b.
- 52. Ibid; Kolev and Sirven 2010.
- 53. Transition is defined as either entering into a stable job (i.e., with a contract of at least 12 months) or into (self-assessed) satisfactory temporary work or self-employment. ILO 2013d; Guarcello et al. 2005; Matsumoto and Elder 2010
- 54. Ñopo et al. 2011.
- 55. Posel and Casale 2014a, b.
- 66. Due to the absence of adequate panel data, the distributions of total lifetime income per cohort cannot be determined. The determination of average total lifetime income gaps thus has to resort to the construction of an indicator for 'standard individuals' rather than statistical averages based on distributions of lifetime incomes. Similar standardizing methodologies are used in situations where individual biographies are too complex or data do not allow for the establishment of statistical distributions and potential effects of transfer systems yet have to be demonstrated. See complete details in Cichon 2014.
- 57. See Annex 4
- 58. Boll 2011. EUR 201,000, based on 5 April 2011 conversion rate.
- UNRISD 2010b. See Chapter 4 for further discussion.
- 60. Elson 1999.
- In addition, voluntary work and unpaid apprenticeships are other forms of unpaid work.
- 62. European Commission et al. 2009.
- 63. ICLS 2013.
- 64. UN DESA 2010.
- 65. Budlender 2008.
- 66. Office National des Statistiques (Algeria) 2013.
- 67. Unpaid care and domestic work is defined in the survey as 'household maintenance' and' care of persons' (see Pakistan Bureau of Statistics 2008). Note that the data for different countries are not strictly comparable since the definitions used in each survey vary.
- 68. Meena 2010.
- 69. UN Women 2014b.
- 70. Eurostat 2014.
- 71. Esping-Andersen 1999; Thévenon 2011, 2013.
- 72. Thévenon 2013.
- 73. Dong et al. 2014.
- 74. Gammage and Kraft 2014.

- 75. Colombo et al. 2011.
- 76. Johnson and Lo Sasso 2006.
- 77. UN DESA 2013d.
- 78. For example, the provision of childcare services to enable women to participate in employment guarantee schemes is discussed in Chapter 3.
- 79. UN Women 2014d.
- See Chapter 6 of UN Women 2014d for a review of policy interventions to provide clean cook stoves.
- 81. For example, in Ghana, time spent on paid work increases when electricity supplies are provided to households and rural women's time burden is reduced by the provision of reliable water supplies near their homes. Similarly, the expansion of electricity networks in rural South Africa was associated with an increase of women's employment by 9.5 percentage points in five years while having no effect on men. See Costa et al. 2009; Dinkelman 2011.
- 82. ILO 2000a, art. 4 and 6. The accompanying recommendation 191 (ILO 2000b), which is intended to provide additional (non-binding) guidance to countries, recommends a minimum of 18 weeks paid maternity leave.
- 83. Out of 185 countries surveyed (ILO 2014d).
- 28 per cent is the 'effective coverage rate' of paid maternity leave globally (ILO 2014h).
- 85. ILO 2014h.
- 86. Ray et al. 2010.
- OECD 2011. There is a range of views on the optimal amount of maternity leave, but several commentators suggest six months is about the right level. See Gornick et al. 2009.
- 88. ILO 2014d. There are currently no ILO standards on paternity or parental leave. The 2009 International Labour Conference Resolution on gender equality at the heart of decent work called for governments to develop, together with the social partners, adequate policies allowing for a better balance of work and family responsibilities for both women and men in order to allow a more equal sharing of these responsibilities. Such policies should include, among other things, paternity and/or parental leave with incentives to encourage men to take up such leave. See ILO 2009, paras. 6 and 42.
- 89. Haas and Rostgaard 2011.
- ILO 2014d. All 16 countries in Central Asia and all developed countries except Switzerland offer parental leave.
- In the region, seven countries have no paternity leave, nine grant between one and five days and three grant more than five days (Blofield and Martinez Franzoni 2014).
- 92. Haas and Rostgaard 2011.
- 93. Rudman and Mescher 2013.
- 94. Haas and Rostgaard 2011.
- 95. One study focused on Sweden, which has been at the forefront of policy innovation in this area, shows that father's greater uptake of parental leave has not led them to take more time off to care for a sick child (Ekberg et al. 2005). A study on the United States, however, found that fathers who took two weeks off work after the birth of their child were more likely to be doing their share of childcare nine months later (Nepomnyaschy and Waldfogel 2007). The effect of parental and paternity leave on social norms surrounding unpaid care and domestic work is an issue meriting further research.

- 96. ILO 2000a, article 6, says that cash benefits should be paid 'at a level which ensures that the woman can maintain herself and her child in proper conditions of health and with a suitable standard of living'. Where cash benefits are based on previous earnings, they should be not less than two thirds of these.
- ILO 2014d. Maternity payments fully replace previous earnings in one third of OECD countries. The United States is the only OECD country where the statutory right to 12 weeks of leave is unpaid (Hegewisch and Gornick 2011).
- 98. Haas and Rosgaard 2011.
- 99. Hegewisch and Gornick 2011.
- 100. ILO 2014d.
- 101. Melkas and Anker 1998.
- 102. World Bank 2011.
- 103. Ibid.; Ñopo et al. 2011.
- 104. Anker 1997; Anker et al. 2003; ILO 2013d.
- Globally, women are 40 per cent of those who are employed. ILO 2015c.
- 106. UN Women calculations using data from US
  Bureau of Labour Statistics 2014.
- 107. See Anker et al. 2003 for research on occupational segregation in the 1990s.
- 108. See Anker 1997; Bettio and Verashchagina 2009; Estevez-Abe 2006 for reviews.
- 109. Blau et al. 2013.
- 110. Ibid
- 111. UNESCO 2012b, Fig 5.5.1; World Bank 2011, Table 3.1.
- 112. Miller et al. 2004; Tripney et al. 2013.
- 113. FRA 2014.
- 114. Hegewisch and O'Farrell 2014.
- 115. Agarwala 2013; Smith et al. 2004.
- 116. McLaughlin et al. 2012.
- Agarwala 2013; Smith et al. 2004; Roever and Chen 2014.
- 118. ILO 2015c.
- 119. Anker 2001, Charles 2003.
- 120. UN Women calculations using data from ILO 2015c; ILO and WIEGO 2013.
- 121. Charles 2003; Charles and Grusky 2005.
- 122. World Bank 2015c.
- 123. UIS 2013.
- 124. ILO 2012a.
- 125. Staritz and Reis 2013.
- 126. UN Women 2014a.
- 127. Todd 2012; Ñopo et al. 2007.
- 128. AWARD 2015.
- 129. Peeters 2007.
- Ibid. The Government's action plan Gender Equality 2014 reiterates this 20 per cent target.
   See The Government of Norway 2012.
- 131. Bettio and Verashchagina 2009.
- 132. The Economist 2014a, b.
- 133. OECD 2015.
- 134. Antecol and Cobb-Clark 2003.
- 135. UN Women 2012a.
- 136. ILO 2014b.
- 137. ITUC 2014.

- 138. Gender pay gaps refer to the difference between the average wages of women and men as a percentage of men's wages.
- 139. Wage data, particularly in developing countries, should always be interpreted with caution. There are important methodological challenges related to the measurement of wages and the extent to which women's and men's wages differ. In addition, wage and income data are notoriously difficult and expensive to collect, as well as unreliable, particularly in developing countries where self-employment is the norm. See Blau and Kahn 2000; Petersen and Morgan 1995; Zveglich and van der Meulen 2004.
- 140. Data for Colombia covers only main cities or metropolitan areas. In the case of the Philippines, the gender pay gap favours women, but women's pay advantage has declined. In Uruguay, women's real wages did not change while men's real wages declined, resulting in a decline of the gender pay gap.
- Campbell and Pearlman 2013; Antonczyk, DeLeire et al. 2010; Bernhardt et al. 1995.
- Cortez 2001; Galiani and Sanguinetti 2003; Kijima 2006.
- 143. Christofides et al. 2013.
- 144. OECD 2012b.
- 145. Christofides et al. 2013
- 146. Ñopo et al. 2011.
- 147. Gender wage gap calculated by UN Women as the difference between women's and men's wages as a percentage of men's wages using data in Table 3.A and 3.B in Ñopo et al. 2011.
- 148. King-Dejardin and Bigotta 2009.
- 149. Gender wage gap calculated by UN Women as the difference between women's and men's wages as a percentage of men's wages using data in Table 3.A and 3.B in Nopo et al. 2011.
- 150. Atal et al. 2009, García-Aracil and Winter 2006.
- 151. Ñopo et al. 2011.
- 152. Arulampalam et al. 2007; Blau and Kahn 2000; Kabeer 2012; Waldfogel 1998.
- Out of 53 for which data were available World Bank 2011.
- 154. Hegewisch and Hartmann 2014.
- 155. Harkness and Waldfogel 2003; Waldfogel 1998, as cited in Budig 2014.
- 156. Budig 2014.
- 157. Gender wage gap calculated by UN Women as the difference between women's and men's wages as a percentage of men's wages using data in Table 3.A and 3.B in Ñopo et al. 2011.
- 158. Christofides et al. 2013.
- Antonczyk, Fitzenberger et al. 2010; Azam and Rospabé 2007; Card et al. 2003; Korpi et al. 2013; Blau and Khan 2003.
- 160. Austen et al. 2013.
- 161. UNISON 2013, 2014.
- 162. Gamwell 2013, UK Supreme Court 2012.
- Davies 2014. GBP 1.1 billion, based on 11 April 2014 conversion rate.
- 164. Austen et al. 2013
- 165. AUS \$2 billion, based on 1 February 2012 conversion rate.

- 166. ACTU 2012.
- 167. European Commission 2013; Greszczuk 2015.
- Male low pay rates calculated by UN Women using low pay and employment data from ILO 2015b.
- 169. Rubery and Grimshaw 2009.
- 170. Belser and Rani 2011. These estimates are based on simulations on the effects of extending the minimum wage to all workers in India, including those in informal employment, and assume perfect compliance.
- 171. ILO 2013i.
- 172. ILO 2014g.
- 173. ILO 2013i.
- 174. Ibid.
- 175. Ibid.
- 176. ILO 2013b.
- 177. UN Women calculations using data from Table 3.5 in Statistics South Africa 2013.
- 178. Dinkelman and Ranchhod 2012. Minimum wage increases are regularly determined by the South African Employment Conditions Commission based on a percentage increase over and above the Consumer Prices Index (CPI).
- 179. ILO 2013i.
- 180. Razavi and Staab 2010. See p. 409 for definitions of what paid care work includes.
- 181. Budig and Misra 2010
- 182. Budig and England 2001; England and Folbre 2002: Razavi and Staab 2010.
- 183. Mulholland 2005.
- 184. Charles 2003; Estevez-Abe 2006
- 185. Folbre 2006.
- 186. Informal employment comprises all informal jobs that are carried out in formal sector enterprises, informal enterprises or households. The term 'informal' denotes jobs that are not covered in law or practice by labour laws or social security. Informal employment generally includes lack of protection in the event of nonpayment of wages, compulsory overtime or extra shifts, lay-offs without notice or compensation, unsafe working conditions and the absence of social benefits such as pensions, pay for sick leave and health insurance. Within informal employment, a distinction is generally made between 'wage employment' on the one hand and self-employment on the other. 'Wage workers', irrespective of whether they are formal or informal, usually hold an explicit or implicit employment contract that stipulates a basic hourly, daily, weekly or monthly remuneration in cash or in kind. irrespective of the revenue of the enterprise. The remuneration of self-employed workers, on the other hand, is directly tied to the earnings of their enterprise. See ILO and WIEGO 2013: ILO 1993.
- 187. UNIFEM (now part of UN Women) 2005.
- UN Women calculations using data from ILO 2015c.
- 189. Kabeer, Assad et al. 2013.
- 190. Townsend et al. 2013.

- Fontana and Paciello 2010. Other forms of non-agricultural employment—for example, in trade activities or small enterprise—constitute only a small fraction of total employment in rural areas
- Data are not available for China see ILO and WIEGO 2013.
- 193. de Schutter 2013.
- 194. UNIFEM (now part of UN Women) 2005.
- 195. Roever and Chen 2014.
- 196. UNIFEM (now part of UN Women) 2005.
- 197. Own-account work is a form of selfemployment in which workers work on their own account and do not employ anyone else. Not all non-standard employment in developed countries is informal and not all informal employment is non-standard. See ILO and WIFGO 2013
- 198. OECD 2014a.
- 199. Office for National Statistics (United Kingdom) 2014b; Pearson and Elson 2015.
- 200. UN Women calculations using wage data from Pearson and Elson 2015, p.16; median annual earnings from Office for National Statistics (United Kingdom) 2014a.
- 201. The concept of the 'informal sector' is not new, but definitions of informal employment have been developed more recently. See endnote 186 for definitions (ILO 2013e).
- 202. Comblon et al. 2014; Dong et al. 2014; Gammage and Kraft 2014; Gammage et al. 2014a, b; Raveendran 2014; Narsey 2014 a, b. Similar trends are reported by ILO data, which show a declining share of women and men in what is termed 'vulnerable employment' although absolute numbers in this category are still rising. And within this category, the number of unpaid contributing workers, about two thirds of whom are women, has increased in sub-Saharan Africa and South Asia (ILO 2015c).
- 203. Comblon et al. 2014; Dong et al. 2014; Gammage and Kraft 2014; Gammage et al. 2014a, b; Raveendran 2014.
- 204. Said, Petrovich and Khalil 2014.
- 205. Brazil (2001, 2009): workers who do not have a signed a Carteira de Trabalho and do not receive medical benefits and pension contributions; Cameroon (2005, 2010) and Mali (2004, 2010): all contributing family workers, all independent workers in the informal sector and all employees without written contracts and who do not benefit from social protection; China (2002, 2010): own-account workers, unpaid contributing family workers, wage workers without labour contracts and casual workers; Ecuador (2000, 2010): workers who do not have a contract, an affiliation to social services or receive social insurance from their employer; Egypt (1998, 2012): workers who do not have a social security card and do not receive medical benefits and pension contributions; Ethiopia (2006, 2012): employees with no contract and/or work where social, legal or regulatory protection is lacking; India (1999-2000, 2011-2012): all casual workers, contributing family workers, those who are self-employed in the informal sector, as well as regular wage/salaried workers without any social security benefits provided by employers; Mexico (2000, 2010): those workers without a contract, and not receiving medical benefits or pension contributions.
- 206. ILO 2013b.

- 207. ILO 2013a. c.
- 208. ILO 2013b.
- 209. Ibid.
- Most of these workers come from Bangladesh, Ethiopia, Indonesia, Nepal, the Philippines and Sri Lanka. Al-Nashif 2012.
- 211. ILO 2013f. See, for example, ILO and CLMC 2014
- 212. ILO 2011a.
- 213. Ratification is a formal commitment by a government to implement the Convention's provisions and report periodically to the ILO on progress. The 17 countries that have so far ratified are: Argentina, Bolivia (Plurinational State of), Colombia, Costa Rica, Ecuador, Finland, Germany, Guyana, Ireland, Italy, Mauritius, Nicaragua, Paraguay, the Philippines, South Africa, Switzerland and Uruguay.
- 214. ILO 2013h.
- 215. Ibid.
- 216. ILO 2010a.
- 217. Ghosh 2015; India Sanitation Portal 2013.
- 218. Sankaran et al. Undated.
- 219. Roever and Chen 2014
- 220. WIEGO 2014a.
- 221. Ibid.
- 222. WIEGO 2015b.
- 223. WIEGO 2015d.
- 224. This section is adapted from a box prepared by Francie Lund (WIEGO) for this report.
- 225. In a number of countries, OHS is becoming integrated into primary health care (PHC). The focus on reproductive health services in PHC that developed over the last 50 years has made women- and family-friendly health services accessible to poorer women. Unless resources are ring-fenced for OHS services within PHC, however, the specifically worker-orientation of OHS could get lost. See Lund 2012.
- 226. Salvador in Brazil, Accra in Ghana, Pune and Ahmedabad in India, Lima in Peru and a variety of places in the United Republic of Tanzania. See WIEGO 2014b.
- 227. Roever and Chen 2014.
- 228. Ibid.
- 229. Ghosh 2013.
- 230. Guérin et al. 2009, cited in ibid.
- 231. Inclusive Cities Undated.
- 232. Ghosh 2013.
- 233. Globally 35 per cent of women are employed in agriculture, rising to more than 60 per cent in sub-Saharan Africa and South Asia, mostly in agricultural self-employment (see Figure 2.9).
- 234. UNRISD 2005; Abalu and Hassan 1998.
- 235. Levien 2015; Doss et al. 2014.
- 236. UN Women 2014d
- 237. See, for example, FAO 2014 and The Comprehensive Africa Agriculture Development Programme, commitment to which was renewed at the African Union Heads of State Summit in June 2014 (CAADP 2014).
- 238. The terms 'land grab' and 'land dispossession' are often used synonymously to refer to instances in which governments make people leave their land involuntarily, including instances in which people are dispossessed of landed resources they own or use, irrespective of

- whether the land is under formal or informal tenure (including customary tenure and commons).
- 239. White and White 2012; Levien 2015.
- 240. Daley 2014.
- 241. Doss et al. 2011.
- 242. Walker 2003, as cited in Razavi 2009.
- 243. Lavers 2014.
- 244. Ali et al. 2011.
- 245. Daley et al. 2010
- 246. Ali et al. 2011.
- 247. Ibid.
- 248. Whitehead and Tsikata 2003.
- 249. Razavi 2009.
- 250. Croppenstedt et al. 2013; Vargas Hill and Vigneri 2011.
- 251. World Bank and IFPRI 2010.
- 252. Manfre et al. 2013.
- 253. Baden 2013a.
- 254. Harriss-White 2000; Kabeer 2012; Levien 2015.
- 255. Baden 2013b; Taylor and Pereznieto 2014.
- 256. Davies 2013; Baden 2013b.
- 257. Baden 2014.
- 258. Ghosh 2013.
- 259. Knowles 2012.
- Bureau of Applied Research in Anthropology 2013.
- 261. Baden 2013b; King 2013.
- 262. Tiba 2011.
- 263. Chirwa et al. 2011, Fisher and Kandiwa 2014.
- 264. The pilot countries are Afghanistan, Burkina Faso, Democratic Republic of the Congo, El Salvador, Ethiopia, Ghana, Guatemala, Honduras, Kenya, Liberia, Malawi, Mali, Mozambique, Nicaragua, Rwanda, Sierra Leone, South Sudan, Uganda, United Republic of Tanzania and Zambia.
- 265. WFP 2014.
- 266. UN Women 2014d
- 267. De Schutter 2014.
- 268. Heintz 2013b.
- 269. Meinzen-Dick et al. 2011.
- 270. Rubery 2013.
- 271. In 2010, in OECD countries, women were on average 57 per cent of general government employees (which includes teachers and nurses that work at the subnational level) and just over 50 per cent of central government employees (OECD 2014c).
- 272. ILO 2015a.
- 273. UNDP 2014a.
- 274. See, for example, Palriwala and Neetha 2010.
- 275. OECD 2014c.
- 276. UNDP 2014a.
- 277. Ibid.
- 278. Ibid.
- 279. UN Security Council 2010.
- 280. ILO 2012d.
- 281. Casale 2011.
- 282. Brown and Budlender 2014.
- 283. Wills et al. 2009.
- 284. Ibid.

- 285. This estimation is based on a threshold of 41.1 health workers per 10,000 populations that are necessary to provide quality services to all in need. ILÓ 2014a.
- 286 LINESCO 2014h
- 287 See Chapter 4 for further discussion on macroeconomics, public expenditure and public sector employment.
- 288. Budig and Misra 2010.
- 289. UNESCO 2014a.
- 290. Ghosh 2012.
- 291. Htun and Weldon 2014.
- 292. Rubery and Grimshaw 2009
- 293. Baden and Pionetti 2011; Agarwal 2014.
- 294. Kabeer 2003
- 295. Vogt 2014.
- 296. Kainer 2006
- 297 Cobble 2012
- 298. Exceptions include Sharan Burrow, General Secretary of the International Trade Union Confederation (ITUC); Frances O'Grady, General Secretary of the Trade Unions Congress (TUC) in the United Kingdom; and Rosa Pavenelli, General Secretary of PSI.
- 299. ILO and ICFTU 2002.
- 300. Bouaffre and Sechi 2014.
- 301 Cobble 2012
- 302 Ibid
- 303. See, for example, Women in Informal Employment: Globalizing and Organizing (WIEGO), a global network that supports organizations of informal workers with a focus on the working poor, especially women (WIEGO 2015c).
- 304. Kabeer, Milward et al. 2013.
- 305. Pollack 2013.
- 306. Tripp 2014.
- 307. SEWA 2009
- 308. Chen 2015.
- 309 II O 2013c
- 310. Cornwall et al. 2013
- Seshu 2013
- **CHAPTER 3**
- Midgley 2009. 1.
- 2. UN General Assembly 2010.
- UN CESCR 2003. 3.
- 4. ILO and WHO 2009; ILO 2011c; ILO 2012c.
- Mackintosh and Tibandebage 2006; Nanda 5.
- Cornia et al. 1987; UNICEF 1989; Ortiz and Cummins 2013; UN Women 2014b.
- Jolly et al. 2014. 7.
- 8. Houtzager 2005.
- UN General Assembly 2013a. 9.
- Utting et al. 2012.
- 11. ILO 2011c.
- 12.
- 13. See Chapters 1 and 2 for further discussion of progress towards gender equality in education.
- UNRISD 2010a; ILO 2010b; ILO 2011c; UN DESA 2013a; UNDP 2014b

- Korpi and Palme 1998; Mkandawire 2005.
- This part of the chapter only discusses transfers in cash. Social transfers can also be provided in kind through, for example, the distribution of goods such as food or the provision of services such as health care, which are discussed in the second part of the chapter.
- 17. Sepulveda et al. 2012.
- 18. Barrientos and Niño-Zarazúa 2010a; Hanlon et
- 19 Benería and Floro 2006; Cook and Kabeer 2010.
- 20 Kabeer 2007.
- 21 OFCD 2011
- OECD 2014b. 22
- 23. Gornick and Jäntti 2014.
- 24. ECLAC 2006.
- 25 Children's Institute 2011.
- 26 ISSA 2010
- 27. UN DESA 2013d.
- 28. Ibid.
- 29. Cook and Dong 2011.
- 30 Gornick and Jäntti 2014.
- 31. Ibid.
- Although, it is difficult to unequivocally allocate household income to individual household members, some income streams, such as earnings and certain pensions, can reasonably be individually assigned.
- UN Women 2014b.
- DFID UK et al. 2009; UNICEF 2012. 34
- 35 Daly 2014.
- 36. Ibid
- WBG 2012.
- 38. Dwyer and Bruce 1988
- 39. Fiszbein et al. 2009.
- 40 Barrientos and Niño-Zarazúa 2010a; DFID UK 2011
- DFID UK 2011; Jones et al. 2008. 41
- 42. Bhatnagar et al. 2003
- 43. Molyneux 2008.
- 44. Molyneux 2007.
- 45. Ibid.
- 46. Baird et al. 2013.
- 47. Kabeer, Assaad et al. 2013; Soares et al. 2007.
- 48. Eyal and Woolard 2011.
- 49. Escobar Latapí and González de la Rocha 2009.
- Gbedemah et al. 2010; OPM 2013. 50.
- UNRISD 2010a
- 52. Sepúlveda et al. 2012: 39; see also Budlender 2014a
- 53. Adato 2000: vii.
- Goldblatt 2005; Molyneux and Thomson 2011. 54.
- Sepúlveda et al. 2012: 46.
- Goldblatt 2003, 2005; Lee-Gong 2010. 56.
- Adato and Roopnaraine 2004, cited in 57. Bradshaw and Quiros 2008.
- 58 Molyneux 2014.
- Molyneux 2007; Chant 2008b. 59
- Sepúlveda et al 2012.
- Jones et al. 2011; Molyneux and Thomson 2011; Cookson 2014.
- 62. Budlender 2014a.

- Baird et al. 2011: Freeland 2013
- Budlender and Woolard 2006
- Baird et al. 2011.
- Rocha and Soares 2009. 66
- Cornwall 2014. 67
- 68 Sholkamy 2011.
- II O 2014e
- 70 ILO 2014h.
- 71 Antonopoulos 2007.
- 72. Budlender 2009.
- 73 The Government of South Africa 2012.
- 74 Dasgupta and Sudarshan 2011.
- 75. Chopra 2009.
- Sudarshan 2011; Pankaj and Tankha 2010; Narayanan 2008.
- 77 Nandi and Tayares 2014
- 78. Golbert 2006
- 79 The Government of South Africa 2009.
- 80 Budlender 2014c.
- 81 Razavi 2011
- 82. Dasgupta and Sudarshan 2011.
- 83.
- Razavi et al. 2012. 84
- 85. Tcherneva and Wray 2007.
- Use of temporary work opportunities at below market wages is not, however, a sustainable approach to delivering care services. Part II section 3 of this chapter discusses the provision of care services in more detail.
- Hoddinott et al. 2013.
- Jones, Tafere et al. 2010; Holmes et al. 2011.
- 89 Lavers 2014
- 90. Berhane et al. 2013.
- Ibid
- 92. Jones, Tafere et al. 2010.
- 93. Ibid.
- Unless indicated otherwise, 'older people' in this chapter refers to women and men above the age of 60.
- UN DESA 2013d.
- 96 II O 2014h
- 97 Holzmann et al. 2009.
- 98 Arza 2014
- 99 OFCD 2011
- 100. Falkingham and Vlachantoni 2012.
- 101. Arza 2014.
- 102. Ibid. According to ILO 2014h, 77 out of 178 countries have only contributory schemes, while another 77 combine contributory with non-contributory (means-tested or universal)
- 103. Some of the schemes to which men contribute predominantly, however, include some protection for their wives-if they outlive them-in the form of widows' pensions.
- 104. Arza 2014.
- 105. Ibid.
- 106. Ibid
- 107. Arenas de Mesa and Montecinos 1999; Fultz and Steinhilber 2003; Fultz 2006; Dion 2008; Müller 2010.
- 108. Arenas de Mesa 2010; Staab 2014.

- 109. Arenas de Mesa and Montecinos 1999.
- 110 Arza 2014
- 111. Fajnzylber 2013
- 112. Ewia and Kay 2011.
- 113. Arza 2014.
- 114. Rofman et al. 2008.
- Although this has been changing in highincome countries, differences remain in many countries.
- 116 Arza 2014
- 117. Vlachantoni 2008.
- 118. Arza 2014.
- Ibid. Measured as a rate of previous earnings, with between 3 and 15 years of career interruption.
- 120. Balcerzak-Paradowska et al. 2003; Staab 2012.
- 121. Fultz 2011.
- 122. Tobias and Omondi 2014; HelpAge International 2014b.
- 123. HelpAge International 2014a.
- 124. HelpAge International 2014c.
- 125. Arza 2014.
- 126. ILO 2010b.
- 127. Fraser 1987.
- 128. Education is discussed separately in Chapters 1 and 2.
- 129. 'In kind services' are valued at production costs.
- 130. Verbist et al. 2012.
- 131. van Houweling et al. 2012, cited in Fontana and Elson 2014.
- 132. Devoto et al. 2012, cited in Fontana and Elson 2014.
- 133. See Annex 5.
- 134. Ibid.
- 135. ILO 2014h.
- 136. See, for example DHS 2011, 2013 and 2014a, b.
- 137. WHO 2015b.
- 138. Snyder et al. 2014.
- 139. Kentikelenis et al. 2014.
- 140. WHO 2015a.
- 141. Hogan 2014.
- 142. IRC 2014.
- 143. UNIFEM (now part of UN Women) 2008.
- 144. George 2003.
- 145. Sen and Östlin 2007; WHO 2010a.
- 146. UN DESA 2013c.
- 147. WHO 2010b
- 148. Due to women's many responsibilities, limited access to means of transport and social norms in some cultures that discourage their presence in public spaces.
- 149. Pandey et al. 2013; Målqvist et al. 2013.
- 150. Bowser and Hill 2010.
- 151. ILO 2014h; WHO 2010b.
- 152. UNRISD 2010a.
- 153. ILO 2014h.
- 154. WHO 2009.
- 155. WHO 2010a.
- 156. Xu et al. 2009.
- 157. Johnson et al. 2012.

- 158. Ravindran 2012; Quick et al. 2014.
- 159. WHO 2010b.
- 160. The paucity of sex-disaggregated data on the outcomes of these reforms makes it is difficult to arrive at definitive conclusions about their impact on women and girls (Allotey and Verghis 2014).
- 161. WHO 2010a.
- 162. Claeson et al. 2000.
- 163. Ravindran 2012. Globally, an estimated 21.6 million unsafe abortions took place in 2008, mostly in developing countries, resulting in 47,000 deaths or about 13 per cent of all maternal deaths in that year (WHO 2011).
- 164. The discussion of US health-care reform is based on a background paper by Albelda and Salas Coronado (2013) commissioned for this report.
- 165. Planned Parenthood 2014.
- 166. Medicare provides health insurance coverage for persons over age 65 and those with some disabilities. Medicaid pays for health-care services for low- and moderate-income children and very low-income adults. It is jointly financed by the state and federal governments and administered by the states (and in some cases local governments). In 2010, women were 62 per cent of those using both Medicare and Medicaid.
- 167. Liptak 2014.
- 168. Only 31 states cover the costs of family planning services for low-income women through Medicaid, with 17 including 'medically necessary' abortion. Since the mid-1970s, however, states have been precluded from using federal Medicaid money on abortions except in cases of rape, incest or when the woman's life is in danger.
- 169. The Civil Servant Medical Benefit Scheme (CSMBS) and the Compulsory Social Security Scheme (SSS) for private sector employees combine to cover 22 per cent of the population (Sakunphanit and Suwanrada 2011).
- 170. Sakunphanit and Suwanrada 2011.
- 171. Ravindran 2012.
- 172. The initial co-payment of 30 Baht (US\$ 0.70) was abolished in 2006, but reintroduced in 2012. A series of groups are exempt from these payments, including the poor, the elderly and children below 12 years of age (Allotey and Verghis 2014).
- 173. Averill and Marriott 2013.
- 174. Gruber et al. 2012; Hanvoravongchai 2013.
- 175. Towse et al. 2004.
- 176. Allotey and Verghis 2014.
- 177. Soors et al. 2010.
- 178. Ravindran 2012.
- 179. Averill and Marriott 2013.
- 180. Gajate-Garrido and Owusua 2013.
- 181. Ghana Statistical Service 2011.
- 182. 200 Rwandan francs (\$0.36) at the primary care level and 10 per cent of the cost at the level of district hospitals (Lu et al. 2012).
- 183. Farmer et al. 2013.
- 184. National Institute of Statistics of Rwanda and ORC Macro 2006; National Institute of Statistics of Rwanda et al. 2012.

- 185. Mutuelles represent a small fraction of total health spending, which remains dependent on international aid (53 per cent in 2012) and outof-pocket payments (21 per cent in 2012). WHO 2014b.
- 186. Farmer et al. 2013.
- 187. WHO et al. 2014.
- 188. Ibid.
- 189. Farmer et al. 2013; Chambers and Booth 2012.
- 190. McIntyre et al. 2013; Oxfam International 2013.
- 191. Ravindran 2012.
- 192. Sen and Olstin 2007.
- 193. ICF International 2015
- 194. WHO 2010a.
- 195. Zhu et al. 2014.
- 196. Khan 2014.
- 197. Bowser and Hill 2010.
- 198. Garcia-Moreno 2002; WHO 2010a.
- 199. Ashford and Feldman-Jacobs 2010.
- 200. Das and Dasgupta 2013.
- 201. Muna 2014; UNFPA and SPC 2010.
- 202. Ewig 2006.
- 203. UNFPA 2014b.
- 204. UN General Assembly 1990, articles 7, 18.
- 205. Knijn and Kremer 1997.
- 206. UN General Assembly 2013b.
- Daly 2001; Gornick and Meyers 2008; Razavi 2007; Williams 2010.
- 208. Bedford 2010.
- 209. Morris 2001; Williams 2004, 2010.
- 210. Parker and Clarke 2002.
- 211. Kröger 2009.
- 212. Fine and Glendinning 2005.
- 213. Kittay 2011: 49.
- 214. UNRISD 2010b.
- 215. There are few data available on care services for the frail elderly or people with disabilities,
- 216. OECD 2014b.
- 217. OECD 2011.
- 218. Daly 2014.
- 219. Fleckenstein and Lee 2014; Morgan 2013.
- 220. See Annex 2 for 2012 pre-primary enrolment data.
- Lopreite and Macdonald 2013; Blofield and Martinez Franzoni 2014; Staab and Gerhard 2011.
- 222. Daly 2014; Blofield and Martinez Franzoni 2014.
- Day-care services for mothers in formal employment are provided through the social security system.
- 224. Araujo et al. 2013.
- 225. Staab and Gerhard 2011.
- 226. Staab 2014, based on household survey data.
- 227. Abe 2010.
- 228. ILO 2014h.
- 229. OECD 2011.
- 230. HelpAge Korea 2014.
- 231. ILO 2014h.
- 232. Mayston et al. 2014.
- 233. Prince et al. 2012.
- 234. Aguirre 2012.

- 235. Aguirre and Ferrari 2014.
- 236. EUROsociAL 2012.
- 237. UN General Assembly 2010. Note that this section deals with access to drinking water and not with water for productive use, such as farming, which also has important gender implications.
- 238. UN 2014a.
- 239. Ibid.
- 240. WHO and UNICEF 2012.
- 241 UN Women 2014d
- 242. Ibid.
- 243. WHO and UNICEF 2012.
- 244. WHO and UNICEF 2014.
- 245. UN Human Rights Council 2012a.
- 246. Ray 2007.
- 247. UN General Assembly 2012b, paras. 70 and 74.
- 248. WHO 2014d.
- 249. Ibid.
- 250. O'Hanlon 2014.
- 251. WHO 2014a.
- 252. O'Hanlon 2014.
- 253. Amnesty International 2010.
- 254. UN Human Rights Council 2012b.
- 255. Johns 2012.
- 256. UN Human Rights Council 2012b.
- 257. UN Women 2012b.
- 258. Ray 2007.
- 259. WHO and UNICEF 2012.
- 260. UNDP 2006.
- 261. Wutich and Ragsdale 2008.
- 262. Cleaver 1998; Antonopoulos and Hirway 2010.
- 263. Fontana and Elson 2014.
- 264. UNDP 2006.
- 265. WSSCC 2014.
- 266. Collignon and and Vézina 2000, cited in UNDP 2006.
- 267. WHO and UNDP 2007.
- 268. UN General Assembly 2011.
- 269. Ray 2014.
- 270. O'Hanlon 2014.
- 271. UNDP 2013a.
- 272. Bennett et al. 2008; UNDP 2006.
- 273. Albuquerque and Roaf 2012.
- 274. Langford and Russell 2008.
- 275. Wesson 2011.
- 276. Albuquerque and Roaf 2012.
- 277. Ibid.
- 278. UNDP 2006.
- 279. UN Human Rights Council 2011b.
- 280. UN Women 2014d.
- 281. Ibid.
- 282. Paul 2014.
- 283. Plan International 2013.

### **CHAPTER 4**

- 1. Sachs 2009.
- 2. Duflo 2012; Kabeer and Natali 2013.
- Lee and Cho 2005.

- 4. Lim 2000.
- Lee and Cho 2005.
- For a list of reports and resources, see the WBG 2014a.
- 7. WBG 2014b.
- 8. WBG 2013.
- 9. Darity 2005.
- 10. Heintz and Balakrishnan 2012.
- 11. UNHCR 2010.
- 12. For an overview of this literature, see Kabeer and Natali 2013.
- Ibid.; Dollar and Gatti 1999; Esteve-Volart 2000;
   Klasen and Lamanna 2009.
- 14. Per capita income is measured as GDP per capita, measured in constant US dollars and adjusted for purchasing power parity. The natural logarithm of per capita GDP is used.
- 15. Klasen and Lamanna 2009.
- 16. Tzannatos 1999.
- 17. Agénor et al. 2010.
- 18. Seguino 2000.
- 19. England 2005.
- 20. Duflo 2012; Kabeer and Natali 2013.
- 21. World Bank 2006.
- 22. Braunstein 2012.
- 23. Seguino 2000.
- 24. Peng 2012.
- 25 Razavi 2012
- 26. On the undervaluation of care work, see England 2005
- Although the collection of water and fuel should in theory be included in SNA calculations of GDP, it rarely is in practice.
- 28. Suh and Folbre 2014.
- The estimates of the value of care work in Figure 4.2 are based on a single hourly rate for unpaid work. For the methodological details, see Budlender 2008.
- 30. UN DESA 2010.
- Agénor et al. 2010. See Chapter 2 for examples where benefits of infrastructure investment in terms of increased women's labour force participation have been calculated.
- 32. Folbre 2013.
- 33. Ibid.
- 34. Elson et al. 2013.
- 35. Folbre 2013.
- 36. Heintz 2006; Kapsos 2005; Khan 2006.
- 37. Kannan and Raveendran 2009.
- 38. Akyüz 2006.
- 39. Hammouya 1999.
- 40. A number of countries that were badly affected by the 2008 global crisis changed their approach to monetary policy as part of their response to the downturn. The recession reduced inflationary pressures and interest rates remained low as monetary policy focused on supplying adequate liquidity to the financial markets.
- Specifically, episodes of inflation reduction characterized by restrictive monetary stances are more likely to be associated with slower growth of women's employment relative to men's, when compared to long-term trends in women's and men's employment (Braunstein and Heintz 2008).

- 42. Takhtamanova and Sierminska 2009.
- 43. Seguino and Heintz 2012.
- 44. Stiglitz 2000.
- 45. The real exchange rate—which reflects the price of tradable goods and services relative to non-tradable goods and services—is considered to exert an important influence on growth and economic performance. For an analysis of its impact, see Barbosa–Filho 2008; Cottani et al. 1990; Dollar 1992; Frenkel and Rapetti 2010; Frenkel and Taylor 2006; Gala and Lucinda 2006; Galindo and Ros 2008; Ghura and Grennes 1993.
- 46. Elson et al. 2013.
- 47 UN Women 2014b
- 48. Ortiz and Cummins 2013.
- 49. Budlender 2014b.
- 50. Di John 2008.
- 51. Keen and Mansour 2009.
- Di John 2008. Estimates suggest that in low-income countries only 30 cents of every dollar lost to trade tax reductions is recovered through other revenue sources (Baunsgaard and Keen 2005).
- 53. Di John 2008.
- In some cases, this can be explained by nontax sources of revenues, such as those derived from natural resources or ODA.
- 55. UNDP 2005.
- 56. IMF 2013b.
- 57. Roy et al. 2007.
- 58. Seguino 2013a.
- 59. Delamonica and Mehrotra 2009.
- 60. Palmer 1991.
- 61. Delamonica and Mehrotra 2009.
- This is the case in Morocco. See Budlender 2014c. Also, see Grown and Valodia 2010.
- 63. Budlender 2014c.
- 64. For more discussion of these issues, see
- 65. Balakrishnan and Elson 2008. See Chapter 1 for detailed presentation of these two
- 66. See Maastricht University and International Commission of Jurists 2011.
- 67. Heintz 2013a
- 68. Di John 2009.
- 69. OECD et al. 2010.
- 70. Ibid.
- 71. IMF 2005. See also Di John 2009.
- 72. ILO 2012b.
- 73. Jolly et al. 2014.
- 74. ILO 2012b.
- 75. Ibid
- 76. ILO 2014f.
- 77. ILO 2012b.
- 78. Claessens et al. 2010.
- 79. Elson 2014.
- 80. Roy et al. 2007.
- 81. ILO 2012b.
- 82. Heintz and Balakrishnan 2012.
- 83. Elson 2014.
- 84. Elson 2006.

- 85 Flson 1998
- 86. UN Women maintains a website with resources on gender-responsive budgeting. See http://gender-financing.unwomen.org.
- 87. UN Women Forthcoming; Elson 1998.
- 88. Pollin and Zhu 2006.
- 89. Elson 2014
- 90. Cunha et al. 2011.
- 91. Bernanke 2012.
- 92. Dobbs et al. 2013; Bell et al. 2012.
- 93. Lavigne et al. 2014.
- 94. For a discussion of these issues in the context of sub-Saharan Africa, see Heintz 2013a.
- See, for example, the findings of the U.S. Financial Crisis Inquiry Commission (Angelides and Thomas 2011).
- 96. Braunstein 2014; Chant 2008a; UNRISD
- 97. Chang and Grabel 2014.
- 98. Cordero and Montecino 2010.
- 99. IMF 2013a: Lim et al. 2011.
- 100. Alderman 2011; Heckman 1999, 2013; Naudeau et al. 2011.
- 101. Engle et al. 2007; Irwin et al. 2007.
- 102. Bornstein et al. 2008.
- 103. Heckman 2013.
- 104. Chong-Bum and Seung-Hoon 2006.
- 105. Bloom, Canning and Sevilla 2003.
- 106. Jones, Harper et al. 2010, Levine et al. 2008.
- 107. Field and Ambrus 2008.
- 108. Conde-Agudelo et al. 2005.
- 109. White and Holmes 2006.
- 110. Hardgrove et al. 2014.
- 111. UNICEF 2011b.
- 112. Adams 2007; Boyden 2013; OECD 2013.
- 113. UNESCO 2012a
- 114. Hardgrove et al. 2014.
- 115. Central Bank News 2015.
- 116. European Central Bank 2015.
- 117 IBP 2012
- 118. The Open Budget Index (OBI) ranks countries (between 0 and 100) based on the responses to 95 survey questions on the degree of budget transparency and the degree to which budget information is publicly available. The survey also asks questions about public participation and oversight, although these questions are not used to calculate the index.
- 119. IBP 2012.
- 120. See WBG 2014a.
- 121. IBP 2011.
- 122. Mbilinyi 2015; Rusimbi and Mbilinyi 2005; TGNP Mtandao 1999.
- 123. Stiglitz 2000.
- 124. Dowell-Jones 2012.
- 125. Stiglitz 2000.
- 126. Ocampo and Vos 2008.
- 127. IILS 2011.
- 128. Ocampo 2010.
- 129. Fukuda-Parr et al. 2013.

- 130. Heintz 2009, 2013a.
- 131. One way of doing this is through mispricing goods and services that are transferred between different branches of the same company operating in different countries. By setting up a branch in a tax haven and then manipulating the price of imports purchased from and exports shipped to other divisions and affiliates of the same company operating in different countries, corporations can show their profits as accruing to the branch in a tax haven rather than in a country with higher taxes.
- 132. Hollingshead 2010; Hutton 2012.
- 133. Bakker 2014.
- 134. Sinclair 2014.
- 135. Ibid.
- 136. Ibid.; Bakker 2014.
- 137. Coomans 2011; Coomans and Kamminga 2004; Sepulveda 2006.
- 138. See Künnemann 2004.
- 139. Elson et al. 2013.
- 140. Coomans and Kamminga 2004.
- 141. Bakker 2014.
- 142. Ibid.
- 143. Ibid
- 144. Cox 1992.
- 145. Heintz 2013a.
- See Maastricht University, and International Commission of Jurists 2011.
- 147. These obligations are only legally binding on States that have ratified the legal instruments on which the Maastricht Principles are based.
- 148. See De Schutter et al. 2012.

# MOVING FORWARD: AN AGENDA FOR PUBLIC ACTION

1. UN General Assembly 2014, para. 4.

# MONITORING WOMEN'S SOCIAL AND ECONOMIC RIGHTS: THE ROLE OF GENDER STATISTICS

- 1. UN Statistics Division 2014a.
- 2. UN 1995
- UN Economic and Social Council 2013a. At the regional level, various initiatives on gender statistics also exist, including coordination mechanisms such as those under the auspices of regional statistical commissions.
- Ibid.; UN Economic and Social Council 2009.
- 5. UN Economic and Social Council 2012b.
  - Following the resolution of the 15th International Conference of Labour Statisticians (ICLS) in 1993, various efforts have been made to develop guidelines and other tools to assist countries in the production of data on informal employment. These include the Guidelines on Informal Employment adopted by the 17th ICLS in 2003 (ILO 2003) as well as a manual on the measurement of informality (ILO 2013e).
- 7. Hirway and Jose 2011.

- See Deaton and Grosh 2000 for details on the merits and challenges of collecting income and consumption data using household surveys.
- 9. Even though the intent is usually to interview the most knowledgeable person, surveyors have to content with the realities on the ground and the person who is available at the time of the survey—who may be a woman—is usually selected for the interview.
- 10. This is an example of the difference between gender statistics and sex-disaggregated data: while sex-disaggregated data are needed to show the differences between women and men, gender statistics is a broader concept that enables the analysis of gender issues.
- 11. UN Economic and Social Council 2012b.
- UN Economic and Social Council 2014; see also UN regional reviews ECA 2014, ECE 2014, ECLAC 2014, ESCAP 2014 and ESCWA 2014.
- 13. UN 2013.
- 14. Maetz 2013.
- 15. The number of maternal deaths in 2013 was estimated to be 289,000. However, based on the range of uncertainty published by the inter-agency monitoring group (WHO, UNPOP, UNICEF, World Bank), the value could be anywhere between 170,000 (40 per cent less) to 500,000 (75 per cent more) deaths. UN Women calculations using data from WHO et al. 2014.
- 16. WHO 2014d.
- 17. See IHSN 2015 for more details.
- 18. UN 2010.
- 19. Ibid.
- 20. Paris21 2011.
- PARIS21 was founded in November 1999 by the United Nations, the European Commission, the Organisation for Economic Co-operation and Development, the International Monetary Fund and the World Bank, in response to the United Nations Economic and Social Council resolution on the goals of the United Nations Conference on Development. It set up a global framework of national, regional and international statisticians, analysts, policy makers, development professionals and other users of statistics. It is a forum and network to promote, influence and facilitate statistical capacity development and the better use of statistics. See http://www.paris21.org/ for more information.
- 22. The Busan Action Plan for Statistics, which was endorsed at the 4th High Level Forum on Aid Effectiveness, includes several provisions related to gender equality, including the requirement that gender statistics are fully mainstreamed into the national statistical system and including an indicator on the number of countries incorporating specific plans for gender statistics in their NSDS in order to track progress.
- 23. OPM 2009.
- See, for example, UN 2010; UN Statistics
   Division 2013; UNFPA 2014a; UN DESA 2014;
   UN DESA 2005.
- 25. UN Statistics Division 2015.
- 26. See http://data2x.org/.

# **REFERENCES**

- Abalu, G. and R. Hassan. 1998. "Agricultural Productivity and Natural Resource Use in Southern Africa." Food Policy 23, no. 6: 477–90.
- Abe, A.K. 2010. "The Changing Shape of the Care Diamond: The Case of Child and Elderly Care in Japan." Gender and Development Programme Paper No. 9. UNRISD, Geneva.
- ACTU (Australian Council of Trade Unions). 2012. "Equal Pay Justice for Social and Community Sector Workers Signals Historic Day." Media release. ACTU, Melbourne.
- Adams, A.V. 2007. "The Role of Youth Skills Development in the Transition to Work: A Global Review." World Bank, Washington, DC.
- Adato, M. 2000. "The Impact of Progresa on Community Social Relationships." International Food Policy Research Institute, Washinaton. DC.
- Adato, M. and T. Roopnaraine. 2004. "A Social Analysis of the Red de Protección Social (RPS) in Nicaragua." International Food Policy Research Institute, Washington, DC.
- The Advocates for Human Rights. 2011. "Violence against LGBT Women." Stop Violence against Women Project. November. http://www.stopvaw.org/violence\_against\_lgbt\_women.
- Agarwal, B. 1994. A Field of One's Own: Gender and Land Rights in South Asia. Cambridge: Cambridge University Press.
- ——. 2010. Gender and Green Governance. Oxford: Oxford University
- —. 2014. "Food Sovereignty, Food Security and Democratic Choice: Critical Contradictions, Difficult Conciliations." Journal of Peasant Studies 41, no. 6: 1247–68.
- Agarwala, R. 2013. Informal Labor, Formal Politics, and Dignified Discontent in India. Cambridge: Cambridge University Press.
- Agénor, P.-R., O. Canuto and L. Pereira da Silva. 2010. "On Gender and Growth: The Role of Intergenerational Health Externalities and Women's Occupational Constraints." Policy Research Working Paper 5492. Poverty Reduction and Economic Management Network, World Bank, Washington, DC.
- Aguirre, R. 2012. "Reflexiones sobre el Proceso de Construcción de la Política de Cuidados en Uruguay." 'Towards a National Care System with a Gender Perspective', Montevideo, Uruguay, 5 December.
- Aguirre, R. and F. Ferrari. 2014. "La Construcción del Sistema de Cuidados en el Uruguay: En Busca de Consensos para una Protección Social Más Igualitaria." Serie Políticas Sociales No. 192. Economic Commission for Latin America and the Caribbean, Santiago.
- Akyüz, Y. 2006. "From Liberalization to Investment and Jobs: Lost in Translation." Policy Integration and Statistics Department Working Paper 74. International Labour Organization, Geneva.
- Albelda, R. and D. Salas Coronado. 2013. "Health-Care Access in the United States: The Patchwork 'Universalism' of the Affordable Care Act." Background paper for *Progress of the World's Women 2015–2016*. UN Women, New York.
- Albuquerque, C.D. with V. Roaf. 2012. On the Right Track: Good Practices in Realising the Rights to Water and Sanitation. Geneva: Office of the High Commissioner for Human Rights.

- Alderman, H., ed. 2011. No Small Matter: The Impact of Poverty, Shocks, and Human Capital Investments in Early Childhood Development. Washington, DC: World Bank.
- Ali, D.A., K. Deininger and M. Goldstein. 2011. "Environmental and Gender Impacts of Land Tenure Regularization in Africa: Pilot Evidence from Rwanda." Policy Research Working Paper No. 5765. World Bank, Washington, DC.
- Allotey, P. and S. Verghis. 2014. "Gender, Social Protection and Universal Health Coverage." Background paper for *Progress of the World's Women 2015–2016*. UN Women, New York.
- Al-Nashif, N. 2012. "Time for Arabs to Live up to Their Call for Social Justice by Protecting Vulnerable Workers." ILO Newsroom. Accessed January 2015. http://www.ilo.org/global/about-the-ilo/newsroom/comment-analysis/WCMS\_187443/lang--en/index.htm
- Amnesty International. 2010. "Insecurity and Indignity: Women's Experiences in the Slums of Nairobi, Kenya." Amnesty International, London
- —. 2013. "Making Love a Crime: Criminalization of Same–Sex Conduct in Sub–Saharan Africa." Amnesty International, London.
- Angelides, P. and B. Thomas. 2011. "The Financial Crisis Inquiry Report: Final Report of the National Commission on the Causes of the Financial and Economic Crisis in the United States." U.S. Government Printing Office, Washington, DC.
- Anker, R. 1997. "Theories of Occupational Segregation by Sex: An Overview." *International Labour Review* 136, no. 3: 315–39.
- ——. 2001. "Theories of Occupational Segregation by Sex: An Overview." In Women, Gender and Work: What Is Equality and How Do We Get There?, edited by M. F. Loutfi, 129–55. Geneva: ILO.
- Anker, R., H. Melkas and A. Korten. 2003. "Gender-Based Occupational Segregation in the 1990s." Working Paper No. 16. International Labour Organization, Geneva.
- Antecol, H. and D. Cobb-Clark. 2003. "Does Sexual Harassment Training Change Attitudes? A View from the Federal Level." *Social Science Quarterly* 84, no. 4: 826–42.
- Antonczyk, D., T. DeLeire and B. Fitzenberger. 2010. "Polarization and Rising Wage Inequality: Comparing the US and Germany." IZA Discussion Paper No. 4842. Institute for the Study of Labour, Page 1987.
- Antonczyk, D., B. Fitzenberger and K. Sommerfeld. 2010. "Rising Wage Inequality, the Decline of Collective Bargaining, and the Gender Wage Gap." *Labour Economics* 17, no. 5: 835–47.
- Antonopoulos, R. 2007. "The Right to a Job, the Right Types of Projects: Employment Guarantee Policies from a Gender Perspective." Working Paper No. 516. The Levy Economics Institute of Bard College, Annandale-on-Hudson, NY.
- Antonopoulos, R. and I. Hirway, eds. 2010. *Unpaid Work and the Economy: Gender, Time-Use and Poverty in Developing Countries*.

  New York: Palgrave Macmillan.
- Araujo, M.C., F. López-Boo and J.M. Puyana. 2013. "Overview of Early Childhood Development Services in Latin America and the Caribbean." Inter-American Development Bank, Washington, DC.

- Arenas de Mesa, A. 2010. Historia de la Reforma Previsional Chilena: Una Experiencia Exitosa de Política Pública en Democracia. Santiago: International Labour Organization.
- Arenas de Mesa, A. and V. Montecinos. 1999. "The Privatization of Social Security and Women's Welfare: Gender Effects of the Chilean Reform." *Latin American Research Review* 34, no. 3: 7–37.
- Arulampalam, W., A.L. Booth and M.L. Bryan. 2007. "Is There a Glass Ceiling over Europe? Exploring the Gender Pay Gap across the Wage Distribution." *Industrial and Labor Relations Review* 60, no. 2: 163–86.
- Arza, C. 2014. "The Gender Dimensions of Pension Systems: Policies and Constraints for the Protection of Women in Old Age." Background paper for *Progress of the World's Women 2015–2016*. UN Women, New York.
- Ashford, L. and C. Feldman-Jacobs. 2010. "The Crucial Role of Health Services in Responding to Gender-Based Violence." Population Reference Bureau and United States Agency for International Development, Washington, DC.
- Atal, J.P., H. Ñopo and N. Winder. 2009. "New Century, Old Disparities: Gender and Ethnic Wage Gaps in Latin America." IDB Working Paper No. 109. Inter-American Development Bank, Washington, DC.
- Atkinson, A.B., T. Piketty and E. Saez. 2011. "Top Incomes in the Long Run of History." *Journal of Economic Literature* 49, no. 1: 3–71.
- Austen, S., T. Jefferson and A. Preston. 2013. "Contrasting Economic Analyses of Equal Remuneration: The Social and Community Services (SACS) Case." Journal of Industrial Relations 55, no. 1: 60–79.
- Averill, C. and A. Marriott. 2013. "Universal Health Coverage: Why Health Insurance Schemes Are Leaving the Poor Behind." Oxfam International, Oxford.
- AWARD (African Women in Agricultural Research and Development). 2015. "About us." Accessed January 2015. www.awardfellowships. org.
- Azam, J.-P. and S. Rospabé. 2007. "Trade Unions Vs. Statistical Discrimination: Theory and Application to Post-Apartheid South Africa." Journal of Development Economics 84, no. 1: 417–44.
- Baden, S. 2013a. "Women's Collective Action in African Agricultural Markets: The Limits of Current Development Practice for Rural Women's Empowerment." *Gender and Development* 21, issue 2: 295–311.
- —. 2013b. Women's Collective Action: Unlocking the Potential of Agricultural Markets. An Oxfam International Research Report. Oxford: Oxfam International.
- 2014. "Women's Economic Empowerment and Collective Action in Agriculture: New Evidence and Measurement Challenges "Policy Brief No. 68. Future Agricultures Consortium, Brighton, UK.
- Baden, S. and C. Pionetti. 2011. Women's Collective Action in Agricultural Markets: Synthesis of Preliminary Findings from Ethiopia, Mali, and Tanzania. Oxford: Oxform GB.
- Bain, C. 2010. "Structuring the Flexible and Feminized Labor Market: GlobalGAP Standards for Agricultural Labor in Chile." Signs 35, no. 2: 343–70.
- Baird, S., C. McIntosh and B. Özler. 2011. "Cash or Condition? Evidence from a Cash Transfer Experiment." *Quarterly Journal of Economics* 126, no. 4: 1709–53.
- Baird, S.J., E. Chirwa, J. De Hoop and B. Özler. 2013. "Girl Power: Cash Transfers and Adolescent Welfare – Evidence from a Cluster-Randomized Experiment in Malawi." NBER Working Paper No. 19479. National Bureau of Economic Research, Cambridge, MA.

- Bakker, I. 2014. "Gender and Global Economic Governance: Ideas, Institutions and Power Potentials." Background paper for *Progress of the World's Women 2015–2016*. UN Women, New York.
- Balakrishnan, R. and D. Elson. 2008. "Auditing Economic Policy in the Light of Obligations on Economic and Social Rights." *Essex Human Rights Review* 5, no. 1: 1–19.
- Balcerzak-Paradowska, B., A. Chłoń-Domińczak, I.E. Kotowska, A. Olejniczuk-Merta, I. Topińska and I. Wóycicka. 2003. "The Gender Dimensions of Social Security Reform in Poland." In *The Gender Dimensions of Social Security Reform in Central and Eastern Europe: Case Studies of the Czech Republic, Hungary and Poland*, edited by E. Fultz, M. Ruck and S. Steinhilber, 187–314. Budapest: International Labour Office.
- Barbosa-Filho, N.H. 2008. "Inflation Targeting in Brazil: 1999–2006." International Review of Applied Economics 22, no. 2: 187–200.
- Barrientos, A. and M. Niño-Zarazúa. 2010a. "Effects of Non-Contributory Social Transfers in Developing Countries: A Compendium." In Extending Social Security to All: A Guide through Challenges and Options. Geneva: International Labour Office.
- —. 2010b. "Social Assistance in Developing Countries Database: Version 5.0." Brooks World Poverty Institute, University of Manchester and Chronic Poverty Research Centre, Manchester, UK.
- Barrientos, S. 2008. "Contract Labour: The 'Achilles Heel' of Corporate Codes in Commercial Value Chains." *Development and Change* 39, no. 6: 977–90.
- Barrientos, S. and S. Smith. 2006. "The ETI Code of Labor Practice:

  Do Workers Really Benefit? Report on the ETI Impact Assessment 2006. Part 1: Main Findings". Institute of Development Studies, Brighton, UK.
- Barro, R.J. and J.W. Lee. 2014. "A New Data Set of Educational Attainment in the World, 1950–2010." *Journal of Development Economics* 104: 184–98.
- ——. 2015. "A New Data Set of Educational Attainment in the World." Accessed March 2015. http://www.barrolee.com/.
- Başlevent, C. and A. Acar. 2014. "Turkey: Gender and Labour Market Analysis." Background paper for *Progress of the World's Women 2015–2016.* UN Women, New York.
- Baunsgaard, T. and M. Keen. 2005. "Tax Revenue and (or?) Trade Liberalization." IMF Working Paper 05/112. International Monetary Fund, Washington, DC.
- Bedford, K. 2010. "Harmonizing Global Care Policy? Care and the Commission on the Status of Women." Gender and Development Programme Paper No. 7. United Nations Research Institute for Social Development, Geneva.
- Bell, V., M. Joyce, Z. Liu and C. Young. 2012. "The Distributional Effects of Asset Purchases." Bank of England Quarterly Bulletin Q3.
- Belser, P. and U. Rani. 2011. "Extending the Coverage of Minimum Wages in India: Simulations from Household Data." *Economic and Political Weekly* 46, no. 22.
- Benería, L. and M.S. Floro. 2006. "Labour Market Informalization, Gender and Social Protection: Reflections on Poor Urban Households in Bolivia and Ecuador." In Gender and Social Policy in a Global Context: Uncovering the Gendered Structure of 'the Social', edited by S. Razavi and S. Hassim, 196–216. Basingstoke, UK: Palgrave.
- Bennett, V., S. Davila-Poblete and M.N. Rico. 2008. "Water and Gender: The Unexpected Connection that Really Matters." *Journal of International Affairs* 61, no. 2: 107–26.

- Berg, J. 2009. "Brazil: The Minimum Wage as a Response to the Crisis."

  ILO Notes on the Crisis. International Labour Organization,
  Geneva
- 2010. "Laws or Luck? Understanding Rising Formality in Brazil in the 2000s." MPRA (Munich Personal RePEc Archive) Paper No. 43608 / Decent Work in Brazil Series, Working Paper No. 5. International Labour Organization, Brasilia.
- Berhane, G., J. Hoddinott, N. Kumar, A. Taffesse, M. Diressie, Y. Yohannes, R. Sabates-Wheeler, M. Handino, J. Lind, M. Tefera and F. Sima. 2013. "Evaluation of Ethiopia's Food Security Program: Documenting Progress in the Implementation of the Productive Safety Nets Programme and the Household Asset Building Programme." Ethiopia Strategy Support Program II (ESSP II). International Food Policy Research Institute, Institute of Development Studies, University of Sussex, Dadimos, Washington, DC.
- Bernanke, B.S. 2012. "Monetary Policy since the Onset of the Crisis." Federal Reserve Bank of Kansas City Economic Symposium, Jackson Hole, Wyoming, 31 August 2012.
- Bernhardt, A., M. Morris and M.S. Handcock. 1995. "Women's Gains or Men's Losses? A Closer Look at the Shrinking Gender Gap in Earnings." *American Journal of Sociology* 101, no. 2: 302–28.
- Bettio, F. and A. Verashchagina. 2009. "Gender Segregation in the Labour Market: Root Causes, Implications and Policy Responses in the EU." European Commission's Expert Group on Gender and Employment, Luxemburg.
- Bhatnagar, D., A. Dewan, M. Moreno and P. Kanungo. 2003. "Female Secondary School Assistance Project, Bangladesh." The World Bank, Washington, DC.
- Bhattacharjya, M., J. Birchall, P. Caro, D. Kelleher and V. Sahasranaman. 2013. "Why Gender Matters in Activism: Feminism and Social Justice Movements." *Gender and Development* 21, no. 2: 277–93.
- BIS (Bank for International Settlements). 2015. Accessed March 2015. https://www.bis.org/.
- Blau, F.D. and L.M. Kahn. 2000. "Gender Differences in Pay." *Journal of Economic Perspectives* 14, no. 4: 75–99.
- 2003. "Understanding International Differences in the Gender Pay Gap." Journal of Labor Economics 21, no. 1: 106–44.
- Blau, F.D., P. Brummund and A.Y.-H. Liu. 2013. "Trends in Occupational Segregation by Gender 1970–2009: Adjusting for the Impact of Changes in the Occupational Coding System." *Demography* 50, no. 2: 471–92.
- Blofield, M. 2012. "Care Work and Class: Domestic Workers' Struggle for Equal Rights in Latin America." *Toronto: University of Toronto Press. 2012.*
- Blofield, M., and J. Martinez Franzoni. 2014. "Work-Family Relations and Inequality in Latin America: The Case of Parental Leave and Care Services." Background paper for *Progress of the World's Women 2015-2016*. UN Women, New York.
- Bloom, D.E., D. Canning and J. Sevilla. 2003. "The Demographic Dividend: A New Perspective on the Economic Consequences of Population Change." RAND, Santa Monica, CA.
- Bloom, D.E., D. Canning, G. Fink and J.E. Finlay. 2009. "Fertility, Female Labor Force Participation, and the Demographic Dividend." *Journal of Economic Growth* 14, no. 2: 79–101.
- Boll, C. 2011. "Mind the Gap: German Motherhood Risks in Figures and Game Theory Issues." *International Economics and Economic Policy* 8, no. 4: 363–82.

- Bornstein, M.H., C.S. Tamis-LeMonda, C.-S. Hahn and O.M. Haynes. 2008. "Maternal Responsiveness to Young Children at Three Ages: Longitudinal Analysis of a Multidimensional, Modular, and Specific Parenting Construct." *Developmental Psychology* 44, no. 3: 867-74.
- Bouaffre, A. and C. Sechi. 2014. "European Trade Union Confederation March 8th Survey 2014 (7th Edition)." European Trade Union Institute, Brussels.
- Bowser, D. and K. Hill. 2010. "Exploring Evidence for Disrespect and Abuse in Facility-Based Childbirth: Report of a Landscape Analysis." USAID-TRAction Project. Harvard School of Public Health, Boston, MA.
- Boyden, J. 2013. "'We're Not Going to Suffer Like This in the Mud': Educational Aspirations, Social Mobility and Independent Child Migration among Populations Living in Poverty." Compare: A Journal of Comparative and International Education 43, no. 5: 580–600.
- Bradshaw, S. and A. Quiros. 2008. "Women Beneficiaries or Women Bearing the Cost? A Gendered Analysis of the Red de Protección Social in Nicaragua." *Development and Change* 39, no. 5: 823–44.
- Braunstein, E. 2012. "Neoliberal Development Macroeconomics: A Consideration of Its Gendered Employment Effects." UNRISD Research Paper 2012–1. United Nations Research Institute for Social Development, Geneva.
- 2014. "Economic Growth and Social Reproduction: Gender Inequality as Cause and Consequence." Background paper for Progress of the World's Women 2015–2016. UN Women, New York.
- Braunstein, E. and J. Heintz. 2008. "Gender Bias and Central Bank Policy: Employment and Inflation Reduction." *International Review of Applied Economics* 22, no. 2: 173–86.
- Brown, M. and D. Budlender. 2013. "Spring-Cleaning at Supercare." Background paper for *Progress of the World's Women 2015–2016*. UN Women, New York.
- Budig, M. 2014. "The Fatherhood Bonus and the Motherhood Penalty: Parenthood and the Gender Gap in Pay." Third Way and Next, Washinaton, DC.
- Budig, M.J. and P. England. 2001. "The Wage Penalty for Motherhood." American Sociological Review 66, no. 2.
- Budig, M.J. and J. Misra. 2008. "How Care Work Employment Shapes Earnings in a Cross-National Perspective." UNRISD Flagship Report on Poverty. United Nations Research Institute for Social Development, Geneva.
- ——. 2010. "How Care-Work Employment Shapes Earnings in Cross-National Perspective." *International Labour Review* 149, no. 4: 441–60.
- Budlender, D. 2008. "The Statistical Evidence on Care and Non-Care Work across Six Countries." Gender and Development Programme Paper No. 4. United Nations Research Institute for Social Development, Geneva.
- ——. 2009. "Towards Minimum Wages and Employment Conditions for the Expanded Public Works Programme Phase II." Shisaka Development Management Services, Johannesburg.
- ——. 2014a. "Conditional Cash Transfers: Learning from the Literature." UN Women, Barbados.
- 2014b. "Gender Equality and Funding Social Policy: Does the Source of Revenue Matter?" Background paper for *Progress of* the World's Women 2015–2016. UN Women, New York.

- ——. 2014c. Personal Communication with Author. 17 April 2014.
- Budlender, D. and I. Woolard. 2006. "The Impact of the South African Child Support and Old Age Grants on Children's Schooling and Work." International Labour Organization, Geneva.
- Bureau of Applied Research in Anthropology and Innovations for Poverty Action. 2013. "Final Impact Evaluation of the Saving for Change Program in Mali 2009–2012." University of Arizona, Tucson. AZ.
- Byrnes, A. and M. Freeman. 2011. "The Impact of the CEDAW Convention: Paths to Equality." Background paper for *World Development Report 2012: Gender Equality and Development*. World Bank, Washington, DC.
- CAADP (Comprehensive Africa Agriculture Development Programme). 2014. "About CAADP." New Partnership for Africa's Development. Accessed January 2015. http://www.caadp.net/.
- Calderón, V., M. Gáfaro and A.M. Ibáñez. 2011. "Forced Migration, Female Labour Force Participation, and Intra-Household Bargaining: Does Conflict Empower Women?" MICROCON Research Working Paper No. 56. MICROCON, Brighton, UK.
- Campbell, C. and J. Pearlman. 2013. "Period Effects, Cohort Effects, and the Narrowing Gender Wage Gap." Social Science Research 42, no. 6: 1693–711.
- Card, D. 2011. "Origins of the Unemployment Rate: The Lasting Legacy of Measurement Without Theory." The American Economic Review 101, no. 3: 552–57.
- Card, D., T. Lemieux and W.C. Riddell. 2003. "Unions and the Wage Structure." In *International Handbook of Trade Unions*, 47, edited by J.T. Addison and C. Schnabel, 246–92. Cheltenham, UK: Edward Elgar Publishing.
- Casale, G., ed. 2011. The Employment Relationship: A Comparative Overview. Oxford and Geneva: Hart Publishing and International Labour Office.
- Central Bank News. 2015. "Central Bank Governors." Accessed 2 February 2015. http://www.centralbanknews.info/p/central-bank-governors.html.
- Central Statistical Office (Zambia). 2013. "2012 Zambia Labour Force Survey Report." CSO, Lusaka.
- Chambers, V. and D. Booth. 2012. "Delivering Maternal Health: Why Is Rwanda Doing Better than Malawi, Niger and Uganda?" Overseas Development Institute, London.
- Chang, H.-J. and I. Grabel. 2014. Reclaiming Development: An Alternative Economic Policy Manual. London: Zed Books.
- Chant, S. 1997. "Women-Headed Households: Poorest of the Poor? Perspectives from Mexico, Costa Rica and the Philippines." *IDS Bulletin* 28, no. 3, 26–48.
- —. 2008a. "The Curious Question of Feminizing Poverty in Costa Rica: The Importance of Gender Subjectivities." Gender Institute New Working Paper Series 22. London School of Economics, London.
- ... 2008b. "The 'Feminisation of Poverty' and the 'Feminisation' of Anti-Poverty Programmes: Room for Revision?". Journal of Development Studies 44, no. 2: 165–97.
- Charles, M. 2003. "Deciphering Sex Segregation Vertical and Horizontal Inequalities in Ten National Labor Markets." Acta Sociologica 46, no. 4: 267–87.
- Charles, M. and D. Grusky. 2005. Occupational Ghettos: The Worldwide Segregation of Women and Men. Stanford, CA: Stanford University Press.

- Chattopadhyay, R. and E. Duflo. 2004. "Women as Policy Makers: Evidence from a Randomized Policy Experiment in India." *Econometrica* 72. no. 5: 1409–43.
- Chen, M. 2015. Personal Communication with Authors. January 2015.
- Children's Institute. 2011. "Statistics on Children in South Africa." University of Cape Town. Accessed December 2014. http://www.childrencount.ci.org.za/.
- Chirwa, E.W., M. Matita and A. Dorward. 2011. "Factors Influencing Access to Agricultural Input Subsidy Coupons in Malawi." Working Paper No. 27. Future Agricultures Consortium, Brighton, UK.
- Chong-Bum, A. and J. Seung-Hoon. 2006. "Demographic Changes and Economic Growth in Korea." Asia-Pacific Economic Association Annual Conference, University of Washington, Seattle, WA, 29–30 July.
- Chopra, D. 2009. "National Rural Employment Guarantee Act, India: Towards an Understanding of Policy Spaces." University of Cambridge, Cambridge.
- Christofides, L.N., A. Polycarpou and K. Vrachimis. 2013. "Gender Wage Gaps, 'Sticky Floors' and 'Glass Ceilings' in Europe." Department of Economics Working Paper No. 1301. University of Guelph, Ontario.
- Cichon, R. 2014. "A Long Way to Go Towards Equality: An Actuarial Estimation of Gender-Specific Lifetime Income Gaps in Selected European Countries." Background paper for *Progress of the World's Women 2015–2016.* UN Women, New York.
- Claeson, M., T. Mawji and C. Walker. 2000. "Investing in the Best Buys: A Review of the Health, Nutrition, and Population Portfolio, FY 1993–99." HNP Discussion Paper Series 99. International Bank for Reconstruction and Development and World Bank, Washington, DC.
- Claessens, S., M. Keen and C. Pazarbasioglu. 2010. "Financial Sector Taxation: The IMF's Report to the G-20 and Background Material." International Monetary Fund, Washington, DC.
- Clean Clothes Campaign. Undated. "Improving Working Conditions in the Global Garment Industry." Accessed March 2015. http://www. cleanclothes.org/ranaplaza.
- Cleaver, F. 1998. "Choice, Complexity, and Change: Gendered Livelihoods and the Management of Water." *Agriculture and Human Values* 15, no. 4: 293–99.
- Cobble, D.S. 2012. "Gender Equality and Labor Movements: Towards a Global Perspective." Rutgers University, New Brunswick, NJ.
- Collignon, B. and M. Vézina. 2000. "Independent Water and Sanitation Providers in African Cities: Full Report of a Ten-Country Study." Water and Sanitation Program and World Bank, Washington, DC.
- Colombo, F., A. Llena-Nozal, J. Mercier and F. Tjadens. 2011. Help Wanted? Providing and Paying for Long-Term Care. OECD Health Policy Studies. Paris: Organisation for Economic Co-operation and Development
- Comblon, V., A.-S. Robilliard and F. Roubaud. 2015. "Gender Analysis of Labor Market Outcomes in the African Region: Evidence from Cameroon and Mali over the Last Decade." Background paper for *Progress of the World's Women 2015–2016*. UN Women, New York.
- Conde-Agudelo, A., J.M. Belizán and C. Lammers. 2005. "Maternal-Perinatal Morbidity and Mortality Associated with Adolescent Pregnancy in Latin America: Crosssectional Study." *American Journal of Obstetrics and Gynecology* 192, no. 2: 342–49.
- Connell, R. and R. Pearse. 2014. "Gender Norms and Stereotypes: A Survey of Concepts, Research and Issues About Change." Background paper for UN Women Expert Group Meeting: 'Envisioning Women's Rights in the Post-2015 Context,' New York, 3–5 November.

- Cook, S. and X.-Y. Dong. 2011. "Harsh Choices: Chinese Women's Paid Work and Unpaid Care Responsibilities under Economic Reform." Development and Change 42, no. 4: 947–65.
- Cook, S. and N. Kabeer, eds. 2010. Social Protection as Development Policy: Asian Perspectives. New Delhi: Routledge.
- Cookson, T.P. 2014. "Gendered Relations of Ruling: An Institutional Ethnography of Peru's CCT Program Juntos." International Political Science Association World Congress, Montreal, 19–24 July.
- Coomans, F. 2011. "The Extraterritorial Scope of the International Covenant on Economic, Social and Cultural Rights in the Work of the United Nations Committee on Economic, Social and Cultural Rights." Human Rights Law Review 11, no. 1: 1–35.
- Coomans, F. and M.T. Kamminga. 2004. Extraterritorial Application of Human Rights Treaties. Antwerp–Oxford: Intersentia.
- Cordero, J.A. and J.A. Montecino. 2010. "Capital Controls and Monetary Policy in Developing Countries." Research Report. Center for Economic and Policy Research, Washington, DC.
- Cornia, G.A., R. Jolly and F. Stewart. 1987. Adjustment with a Human Face: Protecting the Vulnerable and Promoting Growth. Vol. 1. Oxford: Clarendon Press.
- Cornwall, A. 2012. "Case Study: Empowering Skills Training in Brazil."
  Pathways of Women's Empowerment Research Programme
  Consortium, Brighton, UK.
- 2014. "Strategies and Pathways to Make States More Accountable for Women's Rights." Background paper for UN Women Expert Group Meeting, 'Envisioning Women's Rights in the Post-2015 Context', New York, 3–5 November.
- 2015. "A Quiet Revolution: Pernambuco's Chapeu de Palha Mulher Programme, Women's Empowerment and the Power of Feminist Pedagogy." IDS Working Paper. Institute of Development Studies, Brighton, UK (forthcoming).
- Cornwall, A., C. Oliveira and T. Gonçalves. 2013. "'If You Don't See a Light in the Darkness, You Must Light a Fire': Brazilian Domestic Workers' Struggle for Rights." In Organizing Women Workers in the Informal Economy: Beyond the Weapons of the Weak, edited by N. Kabeer, R. Sudarshan and K. Milward, 149–80. London and New York: Zed Books.
- Cortez, W.W. 2001. "What Is Behind Increasing Wage Inequality in Mexico?" World Development 29, no. 11: 1905–22.
- Costa, J., D. Hailu, E. Silva and R. Tsukada. 2009. "The Implication of Water and Electricity Supply in Ghana for the Time Allocation of Women." IPC-IG Working Paper 59. International Policy Centre for Inclusive Growth, Brasilia.
- Cottani, J.A., D.F. Cavallo and M.S. Khan. 1990. "Real Exchange Rate Behavior and Economic Performance in LDCs." *Economic Development and Cultural Change* 39, no. 1: 61–76.
- Cox, R. 1992. "Global Perestroika." Socialist Register 28: 26–43.
- Croppenstedt, A., M. Goldstein and N. Rosas. 2013. "Gender and Agriculture: Inefficiencies, Segregation, and Low Productivity Traps." Policy Research Working Paper No. 6370. World Bank, Washington, DC.
- Cunha, A.M., D.M. Prates and F. Ferrari-Filho. 2011. "Brazil Responses to the International Financial Crisis: A Successful Example of Keynesian Policies?" *Panoeconomicus* 58, no. 5 special issue: 693–714.
- da Silva, J.G., M.E. Del Grossi and C.G. de França, eds. 2011. "The Fome Zero (Zero Hunger) Program: The Brazilian Experience." Ministry of Agrarian Development, Brasilia.

- Dahl, H.M., P. Stoltz and R. Willig. 2004. "Recognition, Redistribution and Representation in Capitalist Global Society: An Interview with Nancy Fraser." Acta Sociologica 47, no. 4: 374–82.
- Dahlerup, D. 1986. The New Women's Movement. Feminism and Political Power in the USA and Europe. London: Sage Publications.
- —. 2005. "Increasing Women's Political Representation: New Trends in Gender Quotas." In Women in Parliament: Beyond Numbers, edited by J. Ballington and A. Karam, 141–53. Stockholm: International IDEA.
- Dairiam, S. 2014. *Equity or Equality for Women?* New Brunswick, NJ: Rutgers Center for Global Leadership.
- Daley, E. 2014. "Women's Land and Property Rights: A Necessary Foundation for Economic Empowerment." Paper presented at 'Women's Economic Empowerment: Approaches, Strategies and Alliances for Success?', Oxford, 19 September.
- Daley, E., R. Dore-Weeks and C. Umuhoza. 2010. "Ahead of the Game: Land Tenure Reform in Rwanda and the Process of Securing Women's Land Rights." *Journal of Eastern African Studies* 4, no. 1: 131–52.
- Daly, M. 2001. "Care Policies in Western Europe." In Care Work: The Quest for Security, edited by M. Daly, 33–55. Geneva: International Labour Organization.
- 2014. "Child-Related Financial Transfers and Early Childhood Education and Care: A Review of Key Developments, Impacts and Influences in Child-Related Support to Families." Background paper for Progress of the World's Women 2015–2016. UN Women, New York.
- Darity, W. 2005. "Stratification Economics: The Role of Intergroup Inequality." *Journal of Economics and Finance* 29, no. 2: 144–53.
- Das, A. and J. Dasgupta. 2013. "Claiming Entitlements: The Story of Women Leaders' Struggle for the Right to Health in Uttar Pradesh, India." Centre for Health and Social Justice with COPASAH (Community of Practitioners on Accountability and Social Action in Health), New Delhi.
- Dasgupta, J. 2011. "Ten Years of Negotiating Rights around Maternal Health in Uttar Pradesh, India." *BMC International Health and Human Rights* 11, no. 3: 1–11.
- Dasgupta, S. and R.M. Sudarshan. 2011. "Issues in Labour Market Inequality and Women's Participation in India's National Rural Employment Guarantee Programme." International Labour Organization. Geneva.
- Data2x. 2014. "Data2x: Partnering for a Gender Data Revolution." Accessed January 2015. http://data2x.org/.
- Date-Bah, E., ed. 2003. *Jobs after War: A Critical Challenge in the Peace and Reconstruction Puzzle*. Geneva: International Labour Organization.
- Davies, C. 2014. Equal Pay: The Women Who Won Case against Birmingham City Council. *The Guardian*. Accessed 25 February 2015. http://www.theguardian.com/money/2014/apr/11/equal-pay-women-birmingham-city-council.
- Davies, I. 2013. "Women's Collective Action in the Shea Sector in Mali: Transformational Change for Women and Their Communities – Improving Gender Relations through Women's Collective Action." Women's Collective Action Series. Oxfam International, Oxford.
- de Mesquita, B.B., G.W. Downs and A. Smith. 2005. "Thinking Inside the Box: A Closer Look at Democracy and Human Rights." *International* Studies Quarterly 49, no. 3: 439–58.
- De Schutter, O. 2013. "The Agrarian Transition and the 'Feminization' of Agriculture." Conference paper for *Food Sovereignty: A Critical dialogue*. Yale University, New Haven.

- 2014. "The Power of Procurement: Public Purchasing in the Service of Realizing the Right to Food." Briefing Note No. 8. April 2014.
- De Schutter, O., A. Eide, A. Khalfan, M. Orellana, M. Salomon and I. Seiderman. 2012. "Commentary to the Maastricht Principles on Extraterritorial Obligations of States in the Area of Economic, Social and Cultural Rights." Human Rights Quarterly 34, no. 4: 1084–169.
- Deaton, A. and M. Grosh (eds.). 2000. "Consumption."In Designing Household Survey Questionnaires for Developing Countries: Lessons from 15 years of the Living Standards Measurement Study, edited by M. Grosh and P. Glewwe. Vol 1. May. Washington, DC: World Bank.
- Deininger, K., A. Goyal and H. Nagarajan. 2010. "Inheritance Law Reform and Women's Access to Capital: Evidence from India's Hindu Succession Act." Policy Research Working Paper No. 5338. World Bank, Washington, DC.
- Delamonica, E. and S. Mehrotra. 2009. "How Can Financing of Social Services Be Pro-Poor?" In *Financing Social Policy: Mobilizing Resources for Social Development*, edited by K. Hujo and S. McClanahan, 89–114. Geneva: United Nations Research Institute for Social Development and Palgrave Macmillan.
- Desmarais, A.A. 2003. "The Via Campesina Peasant Women on the Frontiers of Food Sovereignty." *Canadian Woman Studies* 23, no. 1: 140–45.
- Devoto, F., E. Duflo, P. Dupas, W. Pariente and V. Pons. 2012. "Happiness on Tap: Piped Water Adoption in Urban Morocco." *American Economic Journal: Economic Policy* 4, no. 4: 68–99.
- Devries, K., J.Y. Mak, C. García-Moreno, M. Petzold, J. Child, G. Falder, S. Lim, L. Bacchus, R. Engell and L. Rosenfeld. 2013. "The Global Prevalence of Intimate Partner Violence against Women." Science 340, no. 6140: 1527–28.
- DFID UK (Department for International Development United Kingdom), HelpAge International, Hope and Homes for Children, IDS (Institute of Development Studies), ILO (International Labour Organization), ODI (Overseas Development Institute), Save the Children UK, UNICEF (United Nations Children's Fund), UNDP (United Nations Development Programme) and World Bank. 2009. "Joint Statement on Advancing Child-Sensitive Social Protection."
- DFID UK (Department for International Development United Kingdom). 2011. "DFID Cash Transfers." Policy Division Evidence Paper. DFID, London.
- DHS (Demographic and Health Surveys). 2011. "Republic of Kenya: Service Provision Assessment 2010."
- 2013. "Republic of Senegal: Continuous Service Provision Assessment Survey (SCSPA) 2012–2013 Year 1 Report.
- 2014a. "Haiti: Evaluation de la Prestation des Services de Soins de Sante (EPSSS): 2013."
- —. 2014b. "Malawi: Service Provision Assessment 2013–14." Ministry of Health Malawi and ICF International.
- ——. Multiyear. "Demographic and Health Surveys Database." Accessed January 2015. http://dhsprogram.com/Data/.
- Di John, J. 2008. "Fiscal Reforms, Developmental State Capacity and Poverty Reduction." Background paper for *UNRISD Flagship Report on Poverty*. United Nations Research Institute for Social Development, Geneva.

- —. 2009. "Taxation, Governance and Resource Mobilisation in Sub-Saharan Africa: A Survey of Key Issues." Working Paper 49/2009. Elcano Royal Institute, Madrid.
- Di Silvio, L. 2011. "Correcting Corrective Rape: Carmichele and Developing South Africa's Affirmative Obligations to Prevent Violence against Women." Georgetown Law Journal 99: 1469–515.
- Dinkelman, T. 2011. "The Effects of Rural Electrification on Employment: New Evidence from South Africa." *The American Economic Review* 101, no. 7: 3078–108.
- Dinkelman, T. and V. Ranchhod. 2012. "Evidence on the Impact of Minimum Wage Laws in an Informal Sector: Domestic Workers in South Africa." *Journal of Development Economics* 99, no. 1: 27–45.
- Dion, M. 2008. "Pension Reform and Gender Inequality." In *Lessons* from Pension Reform in the Americas, edited by S. Kay and T. Sinha, 134–62. New York: Oxford University Press.
- Dobbs, R., S. Lund, T. Koller and A. Shwayder. 2013. "QE and Ultra-Low Interest Rates: Distributional Effects and Risks." Discussion Paper. McKinsey Global Institute, San Francisco, CA.
- Dolan, C. and K. Sorby. 2003. "Gender and Employment in High-Value Agriculture Industries." Agriculture and Rural Development Working Paper No. 7. World Bank, Washington, DC.
- Dollar, D. 1992. "Outward-Oriented Developing Economies Really Do Grow More Rapidly: Evidence from 95 LDCs, 1976–1985." Economic Development and Cultural Change 40, no. 3: 523–44.
- Dollar, D. and R. Gatti. 1999. "Gender Inequality, Income and Growth: Are Good Times Good for Women?" Policy Research Report on Gender and Development. Working Paper Series 1. World Bank, Washington, DC.
- Dong, X.-Y., S. Li and S. Yang. 2014. "Gender Analysis of Labor Market Outcomes in China in the First Decade of the 21st Century". Background paper for *Progress of the World's Women 2015–2016*. UN Women, New York.
- Doss, C., G. Summerfield and D. Tsikata. 2014. "Land, Gender and Food Security." *Feminist Economics* 20, no. 1: 1–23.
- Doss, C., C.D. Deere, A.D. Oduro, H. Swaminathan, S.J. Y., R. Lahoti, W. Baah-Boateng, L. Boakye-Yiadom, J. Contreras, J. Twyman, Z. Catanzarite, C. Grown and M. Hillesland. 2011. "The Gender Asset and Gender Wealth Gaps: Evidence from Ecuador, Ghana and Karnataka, India." Indian Institute of Management, Bangalore.
- Douidich, M. 2011. "Inégalités des Salaires Hommes-Femmes, 1991–2007: Tendances, Origines et Femmes Cibles." Les Cahiers du Plan, no. 36, July/August: 9–20.
- Dowell–Jones, M. 2012. "International Finance and Human Rights: Scope for a Mutually Beneficial Relationship." *Global Policy* 3, no. 4: 467–70.
- Duflo, E. 2012. "Women Empowerment and Economic Development." Journal of Economic Literature 50, no. 4: 1051–79.
- Dwyer, D.H. and J. Bruce. 1988. A Home Divided: Women and Income in the Third World. Stanford, CA: Stanford University Press.
- ECA (Economic Commission for Africa). 2014. "Twenty-Year Review of the Implementation of the Beijing Declaration and Platform for Action (BPfA) +20: Africa Regional Review Summary Report 1995–2004, Addis Ababa,. 17–19 November 2014." Addis Ababa: United Nations.
- ECE (Economic Commission for Europe). 2014. "Report of the Beijing +20 Regional Review Meeting 6–7 November 2014." Geneva: United Nations.

- —. 2015. "UNECE Statistical Database." Accessed March 2015. http://w3.unece.org/pxweb/?lang=1.
- ECLAC (Economic Commission for Latin America and the Caribbean). 2004. "Poverty and Inequality from a Gender Perspective." in Social Panorama of Latin America 2003–2003, 133–70. Santiago: United Nations.
- —. 2006. "Social Panorama of Latin America and the Caribbean." Santiago: United Nations.
- 2013. Annual Report 2012 A Look at Grants, Support and Burden for Women. Gender Equality Observatory of Latin America and the Caribbean Santiago: United Nations.
- 2014a. "CEPALSTAT Database." Accessed January 2015. http://estadisticas.cepal.org/cepalstat/WEB\_CEPALSTAT/Portada.asp?idioma=i.
- 2014b. "Programas de Transferencias Condicionadas: Base de Datos de Programas de Protección Social no Contributiva en América Latina y el Caribe." Santiago: United Nations. Accessed January 2015. http://dds.cepal.org/bdptc/.
- The Economist. 2014a. "Women's Quotas on Company Boards: Harder than It Looks Germany's New Policy May Do Little to Boost Gender Equality in the Workplace." 12 December. http://www.economist.com/news/business-and-finance/21636284-germanys-new-proposals-risk-damaging-gender-equality-work-place-regulation-too-far.
- 2014b. "The Spread of Gender Quotas for Company Boards." 25 March. http://www.economist.com/blogs/economist-ex-plains/2014/03/economist-explains-14.
- Eide, A. 1983. "The Right to Adequate Food as a Human Right." Office of the High Commissioner for Human Rights, Geneva.
- ——. 1984. "Study on the Right to Adequate Food as a Human Right: Progress Report." United Nations, New York.
- ——. 1987. "The Right to Adequate Food as a Human Right: Final Report by Special Rapporteur, Asbjørn Eide." United Nations, New York.
- Eide, A., W.B. Eide, S. Goonatilake, J. Gussow and Omawale, eds. 1984. Food as a Human Right. Tokyo: United Nations University.
- Ekberg, J., R. Eriksson and G. Friebel. 2005. "Parental Leave: A Policy Evaluation of the Swedish Daddy–Month Reform." IZA Discussion Paper No. 1617. Institute for the Study of Labour, Bonn.
- Elborgh-Woytek, K., M. Newiak, K. Kochhar, S. Fabrizio, K. Kpodar, P. Wingender, B. Clements and G. Schwartz. 2013. *Women, Work, and the Economy: Macroeconomic Gains from Gender Equity.* Washington, DC: International Monetary Fund.
- Elson, D. 1998. "Integrating Gender Issues into National Budgetary Policies and Procedures: Some Policy Options." *Journal of International Development* 10, no. 7: 929–41.
- ——. 1999. "Labor Markets as Gendered Institutions: Equality, Efficiency and Empowerment Issues." World Development 27, no. 3: 611–27.
- —. 2006. "Budgeting for Women's Rights: Monitoring Government Budgets for Compliance with CEDAW." United Nations Development Fund for Women, New York.

- 2014. "Redressing Socio-Economic Disadvantage: Women's Economic and Social Rights and Economic Policy." Background paper for *Progress of the World's Women 2015–2016*. UN Women, New York.
- Elson, D., R. Balakrishnan and J. Heintz. 2013. "Public Finance, Maximum Available Resources and Human Rights." In *Human Rights and Public Finance: Budgets and the Promotion of Economic and Social Rights*, edited by A. Nolan, R. O'Connell and C. Harvey, 13–40. Oxford: Hart Publishing.
- Emmett, B. 2009. "Paying the Price for the Economic Crisis." Oxfam International Discussion Paper. Oxfam International, New York.
- England, P. 2005. "Emerging Theories of Care Work." *Annual Review of Sociology* 31: 381–99.
- England, P and N. Folbre. 2002. "Care, Inequality, and Policy." In *Child Care and Inequality: Re-Thinking Carework for Children and Youth*, edited by F. Cancian, D. Kurz, A. London, R. Reviere and M. Tuominen, 133–44. New York: Routledge.
- Engle, P.L., M.M. Black, J.R. Behrman, M. Cabral de Mello, P.J. Gertler, L. Kapiriri, R. Martorell and M.E. Young. 2007. "Strategies to Avoid the Loss of Developmental Potential in More Than 200 Million Children in the Developing World." The Lancet 369, no. 9557: 229–42.
- ESCAP (Economic and Social Commission for Asia and the Pacific). 2014. Report of the Asian and Pacific Conference on Gender Equality and Women's Empowerment: Beijing +20 Review, Bangkok, 17–20 November 2014. Bangkok: United Nations.
- Escobar Latapi, A. and M. Gonzalez de la Rocha. 2009. "Girls, Mothers and Poverty Reduction in Mexico: Evaluating Progresa-Oportunidades." In *The Gendered Impacts of Liberalization: Towards 'Embedded Liberalism'?*, edited by S. Razavi, 267–89. New York: Routledge.
- ESCWA (Economic and Social Commission for Western Asia) 2014.

  "Regional Review Report on the Implementation of Beijing Platform for Action in the Arab Region." Beirut: United Nations.
- ESF (European Structural Fund). 2006. "Gender Equality Aspects in the Labour Market: The 'Labour Market Studies' Project of the European Structural Fund National Programme 'Labour Market Studies of the Ministry of Welfare." ESF, Riga.
- Esping-Andersen, G. 1999. Social Foundations of Postindustrial Economies. Oxford and New York: Oxford University Press.
- ——. 2009. Incomplete Revolution: Adapting Welfare States to Women's New Roles Cambridge: Polity Press.
- Esteve-Volart, B. 2000. "Sex Discrimination and Growth." Working Paper No. 84. International Monetary Fund, Washington, DC.
- Estevez-Abe, M. 2006. "Gendering the Varieties of Capitalism. A Study of Occupational Segregation by Sex in Advanced Industrial Societies." World Politics 59, no. 1: 142–75.
- European Central Bank. 2015. "The Governing Council." Accessed 11 February 2015. https://www.ecb.europa.eu/ecb/orga/decisions/govc/html/index.en.html.
- European Commission. 2013. *Tackling the Gender Pay Gap in the European Union*. Luxembourg: European Union.
- European Commission, IMF (International Monetary Fund), OECD (Organisation for Economic Co-operation and Development), United Nations and World Bank. 2009. "System of National Accounts 2008." United Nations, New York.

- EUROsociAL. 2012. "Avances y Desafíos del Sistema de Cuidados en Uruguay." EUROsociAL, Madrid.
- Eurostat. 2015. "Statistical Database." European Commission. Accessed January 2015. http://ec.europa.eu/eurostat.
- Everett, J. 2008. "Women in Local Government in India." In *Governing Women: Women's Political Effectiveness in Contexts of Democratization and Governance Reform*, edited by A.-M. Goetz, 196–215. Oxford: Routledge.
- Ewig, C. 2006. "Global Processes, Local Consequences: Gender Equity and Health Sector Reform in Peru." *Social Politics* 13, no. 3: 427–55.
- Ewig, C. and S.J. Kay. 2011. "Postretrenchment Politics: Policy Feedback in Chile's Health and Pension Reforms." *Latin American Politics* and Society 53, no. 4: 67–99.
- Eyal, K. and I. Woolard. 2011. "Female Labour Force Participation and South Africa's Child Support Grant." CSAE 25th Anniversary Conference 2011: Economic Development in Africa, Oxford, 20–22 March.
- Fajnzylber, E. 2013. "Gender Policy and Pensions in Chile." In Nonfinancial Defined-Contribution Pension Schemes in a Changing Pension World, Vol. 2: Gender, Politics, and Financial Stability, edited by R. Holzmann, E. Palmer and D. Robalino, 113–39. Washington: The World Bank.
- FAO (Food and Agriculture Organization of the United Nations). 2011.

  The State of Food and Agriculture 2010–11: Women in Agriculture Closing the Gender Gap for Development. Rome: FAO.
- ——. 2014. "2014: International Year of Family Farming." Accessed January 2015. http://www.fao.org/family-farming-2014/en/.
- Farmer, P.E., C.T. Nutt, C. Sekabaraga, T. Nuthulaganti, J.L. Weigel, D.B. Farmer, A. Habinshuti, S.D. Mugeni, J.-C. Karasi and P.C. Drobac. 2013. "Reduced Premature Mortality in Rwanda: Lessons from Success." BMJ 346: f65.
- Field, E. and A. Ambrus. 2008. "Early Marriage, Age of Menarche and Female Schooling Attainment in Bangladesh." *Journal of Political Economy* 116, no. 5: 881–930.
- Fine, M. and C. Glendinning. 2005. "Dependence, Independence or Inter-Dependence? Revisiting the Concepts of 'Care' and 'Dependency." Ageing and Society 25, no. 04: 601–21.
- Fisher, M. and V. Kandiwa. 2014. "Can Agricultural Input Subsidies Reduce the Gender Gap in Modern Maize Adoption? Evidence from Malawi." Food Policy 45: 101–11.
- Fiszbein, A., N.R. Schady, F.H. Ferreira, M. Grosh, N. Kelleher, P. Olinto and E. Skoufias. 2009. Conditional Cash Transfers: Reducing Present and Future Poverty. Washington, DC: International Bank for Reconstruction and Development and World Bank.
- Fleckenstein, T. and S.C. Lee. 2014. "The Politics of Postindustrial Social Policy: Family Policy Reforms in Britain, Germany, South Korea, and Sweden." Comparative Political Studies 47, no. 4: 601.
- Folbre, N. 2006. "Demanding Quality: Worker/Consumer Coalitions and 'High Road' Strategies in the Care Sector." *Politics and Society* 34, no. 1: 11–31.
- 2013. "The Production of People by Means of People." Background paper for Progress of the World's Women 2015–2016. UN Women, New York.
- Fontana, M. and D. Elson. 2014. "Public Policies on Water Provision and Early Childhood Education and Care (ECEC): Do They Reduce and Redistribute Unpaid Work?" *Gender and Development* 22, no. 3: 459–74.

- Fontana, M. and C. Paciello. 2010. "Gender Dimensions of Rural and Agricultural Employment: Differentiated Pathways out of Poverty A Global Perspective." In *Gender Dimensions of Rural and Agricultural Employment: Differentiated Pathways out of Poverty Status, Trends and Gaps.* Rome: Food and Agriculture Organization of the United Nations, International Fund for Agricultural Development and International Labour Office.
- FRA (European Union Agency for Fundamental Rights). 2014. "Violence against Women: An EU-Wide Survey." FRA, Luxembourg.
- Fraser, N. 1987. "Women, Welfare and the Politics of Need Interpretation." Hypatia 2, no. 1: 103–21.
- Fredman, S. 2002. "The Future of Equality in Britain." EOC Working Paper No. 5. Equal Opportunities Commission, Manchester, UK.
- ——. 2011. Discrimination Law. 2 ed. Clarendon Law Series. Oxford: Oxford University Press.
- Fredman, S. and B. Goldblatt. 2014. "Gender Equality and Human Rights." Background paper for *Progress of the World's Women* 2015–2016. UN Women, New York.
- Freeland, N. 2013. "Mis-labelled Cash Transfers (MCTS)." Pathways' Perspectives on Social Policy in International Development, Issue No. 12. Development Pathways, Banbury, UK.
- Frenkel, R. and M. Rapetti. 2010. "A Concise History of Exchange Rate Regimes in Latin America." Economics Department Working Paper No. 2010–01. University of Massachusetts, Amherst, MA.
- Frenkel, R. and L. Taylor. 2006. "Real Exchange Rate, Monetary Policy and Employment." Working Paper No. 19. United Nations Department of Economic and Social Affairs, New York.
- Fukuda-Parr, S., J. Heintz and S. Seguino. 2013. "Critical Perspectives on Financial and Economic Crises: Heterodox Macroeconomics Meets Feminist Economics." Feminist Economics 19, no. 3: 4–31.
- Fultz, E. 2006. "The Gender Dimensions of Social Security Reform in Central and Eastern Europe, Volume 2: Case Studies of Romania and Slovenia." International Labour Office, Budapest.
- ——. 2011. "Pension Crediting for Caregivers: Policies in Finland, France, Germany, Sweden, the United Kingdom, Canada, and Japan." Institute for Women's Policy Research, Washington, DC.
- Fultz, E., and J. Francis. 2013. "Cash Transfer Programmes, Poverty Reduction and Empowerment of Women: A Comparative Analysis – Experiences from Brazil, Chile, India, Mexico and South Africa." GED Working Paper 4/2013. International Labour Organization, Geneva.
- Fultz, E. and S. Steinhilber. 2003. "The Gender Dimensions of Social Security Reform in the Czech Republic, Hungary and Poland." In The Gender Dimensions of Social Security Reform in Central and Eastern Europe: Case Studies of the Czech Republic, Hungary and Poland, edited by E. Fultz, M. Ruck and S. Steinhilber, 13–42. Budapest: International Labour Office.
- Gajate-Garrido, G. and R. Owusua. 2013. "The National Health Insurance Scheme in Ghana: Implementation Challenges and Proposed Solutions." International Food Policy Research Institute, Washington, DC.
- Gala, P. and C.R. Lucinda. 2006. "Exchange Rate Misalignment and Growth: Old and New Econometric Evidence." *Revista Economia* 7, no. 4: 165–87.
- Galiani, S. and P. Sanguinetti. 2003. "The Impact of Trade Liberalization on Wage Inequality: Evidence from Argentina." *Journal of Development Economics* 72, no. 2: 497–513.

- Galindo, L.M. and J. Ros. 2008. "Alternatives to Inflation Targeting in Mexico." International Review of Applied Economics 22, no. 2: 201–14.
- Gammage, S. and C. Kraft. 2014. "Mexico: Gender and Labour Market Analysis in the Decade of the Millennium." Background paper for *Progress of the World's Women 2015–2016*. UN Women, New York.
- Gammage, S., C. Kraft and T. Albuquerque. 2014a. "Brazil: Gender and Labour Market Analysis in the Decade of the Millennium." Background paper for *Progress of the World's Women 2015–2016*. UN Women, New York.
- 2014b. "Ecuador: Gender and Labour Market Analysis in the Decade of the Millennium." Background paper for *Progress of* the World's Women 2015–2016. UN Women, New York.
- Gamwell, S. 2013. "Council Workers Win Equal Pay Appeal." EurWORK: European Observatory of Working Life. Accessed 10 November 2014. http://eurofound.europa.eu/observatories/eurwork/articles/other-working-conditions/council-workers-win-equal-pay-appeal.
- García-Aracil, A. and C. Winter. 2006. "Gender and Ethnicity Differentials in School Attainment and Labor Market Earnings in Ecuador." World Development 34, no. 2: 289–307.
- Garcia-Moreno, C. 2002. "Dilemmas and Opportunities for an Appropriate Health-Service Response to Violence against Women." Lancet 359, no. 9316: 1509–14.
- Gbedemah, C., N. Jones and P. Pereznieto. 2010. "Gendered Risks, Poverty and Vulnerability in Ghana: Is the Leap Cash Transfer Programme Making a Difference?" Project Briefing No. 52. Overseas Development Institute, London.
- George, A. 2003. "Accountability in Health Services: Transforming Relationships and Contexts." HCPDS Working Paper Series 13, no. 1. Harvard Center for Population and Development Studies, Cambridge, MA.
- Ghana Statistical Service. 2011. "Ghana Multiple Indicator Cluster Survey with an Enhanced Malaria Module and Biomarker, 2011: Final Report." Ghana Statistical Service, Accra.
- Ghosh, J. 2012. "Left Regimes in Latin America: Economic Aspects of Attempts to Create '21st Century Socialism". *The Marxist* 28, no. 2: 29–49.
- 2013. "Microfinance and the Challenge of Financial Inclusion for Development." Cambridge Journal of Economics 37, no. 6: 1203–19.
- ----. 2015. Personal Communication with Authors. January 2015.
- Ghura, D. and T.J. Grennes. 1993. "The Real Exchange Rate and Macroeconomic Performance in Sub-Saharan Africa." *Journal of Development Economics* 42, no. 1: 155–74.
- Goetz, A.M., ed. 2009. Governing Women: Women's Political Effectiveness in Contexts of Democratization and Governance Reform. New York: Routledge.
- Goetz, A.-M. and C.N. Musembi. 2008. "Voice and Women's Empowerment: Mapping a Research Agenda." *Pathways Brief No. 2*. Brighton, UK: Institute of Development Studies.
- Golbert, L. 2006. "Gestión y Financiamiento de las Políticas que Afectan a las Familias." Reunión de Expertos: Aprendizajes del Programa de Jefes y Jefas de Argentina, Buenos Aires.
- Goldblatt, B. 2003. "Teen Pregnancy and Abuse of the Child Support Grant: Addressing the Myths and Stereotypes." *Agenda: Empowering Women for Gender Equity* 17, no. 56: 79–83.

- 2005. "Gender and Social Assistance in the First Decade of Democracy: A Case Study of South Africa's Child Support Grant." Politikon 32, no. 2: 239–57.
- Gornick, J.C. and M. Jäntti. 2014. "Gender and Poverty: A Cross-National Study of 37 High- and Middle-Income Countries." Background paper for *Progress of the World's Women 2015–2016*. UN Women, New York.
- Gornick, J.C. and M.K. Meyers. 2008. "Creating Gender Egalitarian Societies: An Agenda for Reform." *Politics and Society* 36, no. 3: 313–49
- Gornick, J.C., M.K. Meyers, E.O. Wright and B. Bergmann, eds. 2009. *Gender Equality: Transforming Family Divisions of Labor.* Real Utopias Project Series, Vol. 6. New York: Verso Books.
- The Government of Ghana. 2013. "The Livelihood Empowerment Against Poverty (LEAP) Programme: Reducing Poverty and Promoting Growth in Ghana." Briefing Paper. Ministry of Gender, Children and Social Protection, Accra.
- The Government of India. 2014. "The Mahatma Ghandi National Rural Employment Guarantee Act 2005." Department of Rural Development, Ministry of Rural Development.
- The Government of Norway. 2012. "Equality 2014: The Norwegian Government's Gender Equality Action Plan." Norwegian Ministry of Children, Equality and Social Inclusion, Oslo.
- The Government of South Africa. 2009. "Expanded Public Works Programme (EPWP) Five-Year Report 2004/5 2008/9: Reaching the One Million Target." Department of Public Works, Pretoria.
- 2012. "Expanded Public Works Programme (EPWP) Quarterly Report." Department of Public Works, Pretoria.
- 2014. "National Intervention Strategy for Lesbian, Gay, Bisexual, Transgender and Intersex (LGBTI) Sector." Department of Justice and Constitutional Development, Pretoria.
- Greszczuk, K. 2015. Personal Communication with Author. 23 January 2015.
- Grown, C. and I. Valodia. 2010. Taxation and Gender Equity: A Comparative Analysis of Direct and Indirect Taxes in Developing and Developed Countries. Routledge International Studies in Money and Banking, Vol. 58. London: Routledge.
- Gruber, J., N. Hendren and R. Townsend. 2012. "Demand and Reimbursement Effects of Healthcare Reform: Health Care Utilization and Infant Mortality in Thailand." NBER Working Paper No. 17739. National Bureau of Economic Research, Cambridge, MA.
- Guarcello, L., M. Manacorda, F. Rosati, J. Fares, S. Lyon and C. Valdivia. 2005. "School to Work Transitions in Sub-Saharan Africa: An Overview." Understanding Children's Work (UCW) Project Working Paper Series, November. UCW Project, Rome.
- Guérin, I., M. Roesch, V. Kumar, Subramaniam and M. Sangare. 2009. "Microfinance and the Dynamics of Rural Vulnerability: Lessons from South India." Rural Microfinance and Employment (RUME) project Working Paper No. 5. University of Provence, Marseille.
- Haas, L. and T. Rostgaard. 2011. "Fathers' Rights to Paid Parental Leave in the Nordic Countries: Consequences for the Gendered Division of Leave." Community, Work and Family 14, no. 2: 177–95.
- Hallward-Driemeier, M., T. Hasan and A.B. Rusu. 2013. "Women's Legal Rights over 50 Years: Progress, Stagnation or Regression?" Policy Research Working Paper No. 6616. World Bank, Washington, DC.

- Hammouya, M. 1999. "Statistics on Public Sector Employment: Methodology, Structures and Trends." Bureau of Statistics Working Papers. International Labour Organization, Geneva.
- Hanlon, J., A. Barrientos and D. Hulme. 2010. Just Give Money to the Poor: The Development Revolution from the Global South. Sterling, VA: Kumarian Press.
- Hanvoravongchai, P. 2013. "Health Financing Reform in Thailand: Toward Universal Coverage under Fiscal Constraints." UNICO (Universal Health Coverage) Studies Series No. 20. Washington, DC: World Bank.
- Hardgrove, A., K. Pells, J. Boyden and P. Dornan. 2014. "Youth Vulnerabilities in Life Course Transitions." Occasional Paper. New York: Human Development Report Office, United Nations Development Programme.
- Harkness, S. and J. Waldfogel. 2003. "The Family Gap in Pay: Evidence from Seven Industrialized Countries." *Research in Labor Economics* 22: 369–413.
- Harrak, F. 2009. "The History and Significance of the New Moroccan Family Code." Working Paper No. 09–002. Institute for the Study of Islamic Thought in Africa, Northwestern University, Evanston, IL.
- Harriss-White, B. 2000. "Taking Gender: Social Institutions as Regulators of Markets." In *Agricultural Markets Beyond Liberalization*, edited by A. van Tilburg, H.A.J. Moll and A. Kuyvenhoven, 235–52. New York: Springer.
- Hassim, S. 2014. "Precarious Democracy: Rebuilding States, Rights and the Public Sphere in Rebellious Times." Background paper for Progress of the World's Women 2015–2016. UN Women, New York
- Heckman, J. 1999. "Policies to Foster Human Capital." NBER Working Paper 7288. National Bureau of Economic Research, Cambridge, MA.
- 2013. "The Economics of Inequality and Human Development." First National Congress Meeting on Building a Legal Framework for Public Policies for Early Childhood, Brasilia, 16 April.
- Hegewisch, A. and J.C. Gornick. 2011. "The Impact of Work-Family Policies on Women's Employment: A Review of Research from OECD Countries." *Community, Work and Family* 14, no. 2: 119–38.
- Hegewisch, A. and H. Hartmann. 2014. *Occupational Segregation* and the Gender Wage Gap: A Job Half Done. Washington, DC: Institute for Women's Policy Research.
- Hegewisch, A. and B. O'Farrell. 2014. "Women in Construction and the Economic Recovery: Results from 2013 IWPR Tradeswomen Survey." IWPR Research-in-Brief No. C416, August. Institute for Women's Policy Research, Washington, DC.
- Heilman, M.E., A.S. Wallen, D. Fuchs and M.M. Tamkins. 2004. "Penalties for Success: Reactions to Women Who Succeed at Male Gender-Typed Tasks." *Journal of Applied Psychology* 89, no. 3: 416–27.
- Heintz, J. 2006. "Globalization, Economic Policy and Employment: Poverty and Gender Implications." Employment Strategy Paper 2006/3. International Labour Organization, Geneva.
- ——. 2009. "A Rapid Impact Assessment of the Global Economic Crisis on Liberia." International Labour Organization, Geneva.
- . 2013a. "How Macroeconomic Policy Can Support Economic Development in Sub-Saharan African Countries." In The Industrial Policy Revolution II: Africa in the Twenty-First Century, edited by J. Stiglitz, J.L. Yifu and E. Patel, 201–15. Basingstoke, UK: Palgrave Macmillan.

- 2013b. "World Development Report 2013: Meeting the Global Employment Challenge?" *Development and Change* 44, no. 3: 797–811.
- Heintz, J. and R. Balakrishnan. 2012. "Debt, Power, and Crisis: Social Stratification and the Inequitable Governance of Financial Markets." *American Quarterly* 64, no. 3: 387–409
- HelpAge International. 2014a. "Advocating for Social Pensions: Lessons Learnt from the Philippines." HelpAge International, Chiang Mai.
- ——. 2014b. "Global Review of Advocacy on Social Protection: Reviewing Our Theory of Change." HelpAge International, London.
- 2014c. "Pension Watch: Social Protection in Older Age." Accessed January 2015. http://www.pension-watch.net/about-social-pensions/about-social-pensions/social-pensions-database/.
- HelpAge Korea. 2014. "Home Care for Older People: The Experience of ASEAN Countries." HelpAge International, Seoul.
- Hirway, I. and S. Jose. 2011. "Understanding Women's Work Using Time-Use Statistics: The Case of India." *Feminist Economics* 17, no. 4: 67–92.
- Hoddinott, J., J. Lind, G. Berhane, F. Flintan, S. Gidey, M. Handino, N. Kumar, B. Nishan, K. Roelen, A.S. Taffesse, M. Tefera and Y. Yohannes. 2013. "PSNP-HABP Impact Evaluation, 2012." International Food Policy Research Institute, Washington, DC.
- Hogan, C. 2014. "Ebola Striking Women More Frequently Than Men." The Washington Post, 14 August. http://www.washingtonpost. com/national/health-science/2014/08/14/3e08d0c8-2312-11e4-8593-da634b334390\_story.html.
- Hollingshead, A. 2010. "The Implied Tax Revenue Loss from Trade Mispricing." Global Financial Integrity, Washington, DC.
- Holmes, R., N. Jones, F. Mannan, R. Vargas, Y. Tafere and T. Woldehanna. 2011. "Addressing Gendered Risks and Vulnerabilities through Social Protection: Examples of Good Practice from Bangladesh, Ethiopia, and Peru." Gender & Development 19, no. 2: 255–70.
- Holzmann, R., D.A. Robalino and N. Takayama, eds. 2009. *Closing the Coverage Gap: The Role of Social Pensions and Other Retirement Income Transfers*. Washington, DC: World Bank.
- Home Based Care Alliance. Undated. "Home Based Care Alliance: Grassroots Women & AIDS." Accessed March 2015. http://home-basedcarealliance.org/.
- Hossain, N., R. King and A. Kelbert. 2013. "Squeezed: Life in a Time of Food Price Volatility, Year 1 Results." Oxfam and Institute of Development Studies, Oxford.
- Houtzager, P. 2005. "From Polycentrism to the Polity." In *Changing Paths: International Development and the New Politics of Inclusion*, edited by P. Houtzager and M. Moore, 1–31. Ann Arbor, MI: University of Michigan Press.
- HRW (Human Rights Watch). 2008. "Stop the Violence: Live Updates from South Africa." http://www.asylumlaw.org/docs/sexualminorities/SoutAfrica021109.pdf.
- ----. 2014. World Report 2014: Events of 2013. New York: HRW.
- Htun, M. and L. Weldon. 2011. "Sex Equality in Family Law: Historical Legacies, Feminist Activism, and Religious Power in 70 Countries." Background paper for *World Development Report*. World Bank, Washington, DC.
- ——. 2012. "The Civic Origins of Progressive Policy Change: Combating Violence against Women in Global Perspective, 1975–2005." American Political Science Review 106, no. 3: 548–69.

- 2014. "Progressive Policy Change on Women's Economic and Social Rights." Background paper for *Progress of the World's Women 2015–2016*. UN Women, New York.
- 2015. "State Action to Promote Gender Justice." Unpublished manuscript to be published in *Many Hands of the State*, edited by K. Morgan and A. Orloff.
- ——. Forthcoming. "Religious Power, the State, Women's Rights, and Family Law." Politics and Gender.
- Hutton, G. 2012. "Global Costs and Benefits of Drinking-Water Supply and Sanitation Interventions to Reach the MDG Target and Universal Coverage." World Health Organization, Geneva.
- IAS Plus. Undated. "International Accounting Standards Board (IASB)." Accessed March 2015. http://www.iasplus.com/en/resources/ifrsf/iasb-ifrs-ic/iasb.
- IBP (International Budget Partnership). 2011. "Tanzania Gender Networking Programme (TGNP)." Accessed July 2014. http:// internationalbudget.org/groups/tanzania-gender-networking-programme-tgnp/.
- ----. 2012. "Open Budget Survey 2012." IBP, Washington, DC.
- ——. 2014. "Open Budget Index." Accessed January 2015. IBP, Washington, DC. http://survey.internationalbudget.org/#rankings.
- ICF International. 2015. "The DHS Program Statcompiler." Accessed March 2015. http://www.statcompiler.com/.
- ICLS (International Conference of Labour Statisticians). 2013 Resolution Concerning Statistics of Work, Employment and Labour Underutilization. Adopted by the Nineteenth International Conference of Labour Statisticians, Geneva, 2–11 October 2013.
- IHSN (International Household Survey Network). 2015. "Gender Data Navigator (Beta Version)." Accessed January 2015. http://www. ihsn.org/home/gender-data-navigator.
- IIF (Institute of International Finance). 2014. "IIF Welcomes New Board Members." 27 October. https://www.iif.com/press/iifwelcomes-new-board-members.
- ILO (International Labour Organization). 1952. Social Security (Minimum Standards) Convention. No. 102.
- —. 1993. "Fifteenth International Conference of Labour Statisticians, Report of the Conference. ICLS/15/D.6 (Rev. 1)." ILO, Geneva.
- ----. 2000a. Maternity Protection Convention. No. 183.
- ----. 2000b. Maternity Protection Recommendation. No. 191.
- —. 2003. "Report of the Seventeenth International Conference of Labour Statisticians 24 November–3 December 2003. Geneva."
- —. 2009. Resolution Concerning Gender Equality at the Heart of Decent Work. Adopted 17 June. ICLS/17/2003/4. International Labour Office, Geneva.
- -----. 2010a. "Decent Work for Domestic Workers." Report IV(1). ILO, Geneva.
- —. 2010b. Extending Social Security to All: A Guide through Challenges and Options. Geneva: ILO.
- —. 2010c. Women in Labour Markets: Measuring Progress and Identifying Challenges. Geneva: ILO.
- ----. 2011a. Domestic Workers Convention. No. 189.

- 2011b. "Labour Administration and Labour Inspection." Report to the International Labour Conference. ILC.100/V. ILO, Geneva.
- —. 2011c. "Social Protection Floor for a Fair and Inclusive Globalization: Report of the Social Protection Floor Advisory Group." ILO, Geneva.
- —. 2012a. "Indigenous Women Workers: With Case Studies from Bangladesh, Nepal and the Americas." Working Paper 1/2012. ILO. Geneva.
- —. 2012b. "Fiscal Space and the Extension of Social Protection: Lesson Learnt from Developing Countries." ESS Paper No. 33. ILO. Geneva.
- —. 2012c. Social Protection Floors Recommendation, No. 202: Recommendation Concerning National Floors of Social Protection. Adopted 14 June.
- 2012d. World of Work Report 2012: Better Jobs for a Better Economy. Geneva: ILO.
- ——. 2013a. Child Domestic Work: Global Estimates 2012. Geneva: ILO.
- —. 2013b. Domestic Workers across the World: Global and Regional Statistics and the Extent of Legal Protection. Geneva: ILO.
- ——. 2013c. Ending Child Labour in Domestic Work and Protecting Young Workers from Abusive Working Conditions. Geneva: ILO.
- ——. 2013d. Global Employment Trends for Youth 2013: A Generation at Risk. Geneva: ILO.
- ——. 2013e. Measuring Informality: A Statistical Manual on the Informal Sector and Informal Employment. Geneva: ILO.
- ——. 2013f. "Migrant Domestic Workers in Action: Leaflet." ILO, Geneva.
- ——. 2013g. "Report II: Statistics of Work, Employment and Labour Underutilization." 19th International Conference of Labour Statisticians, Geneva, 2–11 October.
- ----. 2013h. The Informal Economy and Decent Work: A Policy Resource Guide Supporting Transitions to Formality. Geneva: ILO.
- ——. 2013i. World of Work Report 2013: Repairing the Economic and Social Fabric. Geneva: ILO.
- 2014a. "Addressing the Global Health Crisis: Universal Health Protection Policies." Social Protection Policy Paper No. 13. ILO, Geneva.
- 2014b. "Agenda of the International Labour Conference." International Labour Conference, 13–27 March, Geneva. GB.320/INS/2.
- ——. 2014c. Global Employment Trends 2014: Risk of a Jobless Recovery? Geneva: ILO.
- ——. 2014d. Maternity and Paternity at Work: Law and Practice across the World. Geneva: ILO.
- —. 2014e. "Social Protection Database." http://www.social-protection.org/gimi/gess/ShowTheme.action?th.themeId=10.
- 2014f. "Social Protection Global Policy Trends 2010–2015: From Fiscal Consolidation to Expanding Social Protection – Key to Crisis Recovery, Inclusive Development and Social Justice." Social Protection Policy Paper No. 12. ILO, Geneva.
- ——. 2014g. World of Work Report 2014: Developing with Jobs. Geneva: ILO.

- —. 2014h. World Social Protection Report 2014–15: Building Economic Recovery, Inclusive Development and Social Justice. Geneva: ILO.
- ——. 2015a. "ILOSTAT Database." Accessed January 2015. http://www.ilo.org/ilostat/.
- —. 2015b. "ILOSTAT Database: Special Collections for Global Wage Report." Accessed March 2015. http://www.ilo.org/ilostat/.
- —. 2015c. "Key Indicators of the Labour Market (KILM) Database." Accessed January 2015. http://www.ilo.org/empelm/what/ WCMS\_114240/lang--en/index.htm.
- ILO (International Labour Organization) and Asian Development Bank. 2011. Women and Labour Markets in Asia: Rebalancing for Gender Equality. Bangkok: ILO and Asian Development Bank.
- ILO (International Labour Organization), and CLMC (Caritas Lebanon Migrant Center). 2014. Access to Justice for Migrant Domestic Workers in Lebanon. Geneva: ILO.
- ILO (International Labour Organization) and ICFTU (International Confederation of Free Trade Unions). 2002. "The Role of Trade Unions in Promoting Gender Equality: Report of the ILO-ICFTU Survey."

  Geneva: ILO
- ILO (International Labour Organization) and WHO (World Health Organization). 2009. "The Social Protection Floor: A Joint Crisis Initiative of the UN Chief Executives Board for Co-Ordination on the Social Protection Floor." ILO and WHO, Geneva.
- ILO (International Labour Organization) and WIEGO (Women in Informal Employment: Globalizing and Organizing). 2013. "Women and Men in the Informal Economy: A Statistical Picture." ILO, Geneva. http://laborsta.ilo.org/informal\_economy\_E.html.
- IMF (International Monetary Fund). 2005. "Dealing with the Revenue Consequences of Trade Reform." Background paper for *Review of Fund Work on Trade*. IMF, Washington, DC.
- ----. 2013b. "Taxing Times." Fiscal Monitor, October.
- ——. 2015. "World Economic Outlook Database." Accessed January 2015. http://www.imf.org/external/pubs/ft/weo/2014/01/weodata/index.aspx.
- Inclusive Cities. Undated. "Empowerment to Reach Markets: Didi Bahini Sewa Samaj - Homenet, Nepal ". http://www.inclusivecities.org/wp-content/uploads/2012/07/HomeNet\_Nepal\_Success\_Story\_Reach-Markets.pdf.
- India Sanitation Portal. 2013. "Only 269 Toilets for Women in Delhi: High Court Seeks Report." Accessed January 2015. http://indiasanitationportal.org/17417.
- INEGI (Instituto Nacional de Estadística y Geografía). 2014. "Cuenta Satélite del Trabajo no Remunerad o de los Hogares de México, 2013." Boletín de Prensa No. 567/14. INEGI, Aguascalientes, Mexico.
- Instituto Nacional de Estadísticas (Chile). 2014. "Nueva Encuesta Suplementaria de Ingresos 2013: Principales Resultados." INE, Santiago.
- IOSCO (International Organization for Security Commissions. Undated. "The Global Standard Setter for Securities Markets Regulation." Accessed March 2015. http://www.iosco.org/.
- IPEA (Instituto de Pesquisa Econômica Aplicada). 2009. "PNAD 2008: Primeiras Análises." *Comunicado da Presidência*, No. 30. 24 September.

- IPU (Inter-Parliamentary Union). 2015. "PARLINE Database on National Parliaments." Accessed January 2015. http://www.ipu.org/parline/parlinesearch.asp.
- IRC (International Rescue Committee). 2014. "9 Unexpected Consequences of the Ebola Crisis on Women and Girls and 3 Creative Solutions." *IRC News.* http://www.rescue.org/blog/9-unexpected-consequences-ebola-crisis-women-and-girls.
- IRIN. 2011. "South Africa: Activism Makes Inroads on 'Corrective Rape."

  15 March. http://www.irinnews.org/report/92198/south-africa-activism-makes-inroads-on-corrective-rape.
- Irwin, L.G., A. Siddiqi and C. Hertzman. 2007. "Early Child Development: A Powerful Equalizer." Final Report to the WHO Commission on Social Determinants of Health. World Health Organization, Geneva.
- ISSA (International Social Security Association). 2010. "Social Security in an Ageing World: Adapting to Demographic Challenges." Social Policy Highlight 12. March.
- ITUC (International Trade Union Confederation). 2014. "Stop Gender Based Violence at Work! Support an ILO Convention!" ITUC, Brussels
- Johns, H. 2012. "Stigmatization of Dalits in Access to Water and Sanitation in India." National Campaign on Dalit Human Rights, New Delhi.
- Johnson, A., A. Goss, J. Beckerman and A. Castro. 2012. "Hidden Costs: The Direct and Indirect Impact of User Fees on Access to Malaria Treatment and Primary Care in Mali." Social Science and Medicine 75. no. 10: 1786–92.
- Johnson, R.W. and Anthony T. Lo Sasso. 2006. "The Impact of Elder Care on Women's Labor Supply." INQUIRY 43, no. 3: 195–210.
- Jolly, M., H. Lee, K. Lepani, A. Naupa and M. Rooney. 2014. "Falling through the Net? Gender and Social Protection in the Pacific." Background paper for *Progress of the World's Women* 2015–2016. UN Women, New York.
- Jones, N., R. Vargas and E. Villar. 2008. "Cash Transfers to Tackle Childhood Poverty and Vulnerability: An Analysis of Peru's Juntos Programme." *Environment and Urbanization* 20, no. 1: 255–73.
- Jones, N., C. Harper and C. Watson. 2010. "Stemming Girls' Chronic Poverty: Catalysing Development Change by Building Just Social Institutions." Chronic Poverty Research Centre, Manchester, UK.
- Jones, N., Y. Tafere and T. Woldehanna. 2010. "Gendered Risks, Poverty and Vulnerability in Ethiopia: To What Extent Is the Productive Safety Net Programme (PSNP) Making a Difference?" Overseas Development Institute, London.
- Jones, N., F. Samuels, L. Gisby and E. Presler-Marshall. 2011. "Rethinking Cash Transfers to Promote Maternal Health: Good Practice from Developing Countries." Background Note. Overseas Development Institute, London.
- Kabeer, N. 1997. "Editorial. Tactics and Trade-offs: Revisiting the Links Between Gender and Poverty." *IDS Bulletin* 28, no. 3, 1–25.
- Kabeer, N. 1999. "The Conditions and Consequences of Choice: Reflections on the Measurement of Women's Empowerment " UNRISD Discussion Paper No. 108. United Nations Research Institute for Social Development, Geneva.
- —. 2003. "Making Rights Work for the Poor: Nijera Kori and the Construction of 'Collective Capabilities' in Rural Bangladesh." IDS Working Paper 200. Institute of Development Studies, Brighton, UK.

- —. 2007. "Marriage, Motherhood and Masculinity in the Global Economy: Reconfigurations of Personal and Economic Life." IDS Working Paper 290. Institute of Development Studies, Brighton, UK.
- —. 2008. "Paid Work, Women's Empowerment and Gender Justice: Critical Pathways of Social Change." RPC Pathways of Women's Empowerment Working Paper No. 3. Institute of Development Studies, Brighton, UK.
- 2012. "Women's Economic Empowerment and Inclusive Growth: Labour Markets and Enterprise Development." Discussion Paper No. 29/12. International Development Research Centre, London.
- 2013. "Rights, Capabilities and Collective Action: The 'Missing Ingredient' in the MDGS." Background paper for Expert Group Meeting: 'Structural and Policy Constraints in Achieving the MDGs for Women and Girls'. UN Women, Mexico City.
- Kabeer, N. and L. Natali. 2013. "Gender Equality and Economic Growth: Is There a Win-Win?" IDS Working Paper 417. Institute of Development Studies, Brighton, UK.
- Kabeer, N., K. Milward and R. Sudarshan. 2013. "Introduction." In Organizing Women Workers in the Informal Economy: Beyond the Weapons of the Weak, edited by N. Kabeer, K. Milward and R. Sudarshan, 1–48. London and New York: Zed Books.
- Kabeer, N., R. Assaad, A. Darkwah, S. Mahmud, H. Sholkamy, S. Tasneem, D. Tsikata and M. Sulaiman. 2013. Paid Work, Women's Empowerment and Inclusive Growth: Transforming the Structure of Constraint. New York: UN Women.
- Kainer, J. 2006. "Gendering Union Renewal: Women's Contributions to Labour Movement Revitalization." Paper prepared for the Union Module of the Gender and Work Database. http://www.genderwork.ca/gwd/?page\_id=27.
- Kandiyoti, D. 1988. "Bargaining with Patriarchy." Gender and Society 2, no. 3: 274–90.
- Kannan, K.P. and G. Raveendran. 2009. "Growth Sans Employment: A Quarter Century of Jobless Growth in India's Organised Manufacturing." *Economic and Political Weekly* 44, no. 10: 80–91
- Kannan, K. and G. Raveendran. 2012. "Counting and Profiling the Missing Labour Force." *Economic and Political Weekly* 46, no. 37: 43–59.
- Kapsos, S. 2005. "The Employment Intensity of Growth: Trends and Macroeconomic Determinants." Employment Strategy Paper 2005/12. International Labour Organization, Geneva.
- Kapsos, S., A. Silberman, and E. Bourmpoula. 2014. "Why Is Female Labour Force Participation Declining So Sharply in India?" ILO Research Paper No. 10. ILO, Geneva.
- Kedir, A. 2014. "Livelihood and Labour Market Insecurity." Background paper for *Progress of the World's Women 2015–2016*. UN Women, New York
- Keen, M. and M. Mansour. 2009. "Revenue Mobilization in Sub-Saharan Africa: Challenges from Globalization." IMF Working Paper WP/09/157. International Monetary Fund, Washington, DC.
- Kelkar, G. 2009. "Gender and Productive Assets: Implications of National Rural Employment Guarantee for Women's Agency and Productivity." FAO–IFAD–ILO Workshop on Gaps, Trends and Current Research in Gender Dimensions of Agricultural and Rural Poverty: Differentiated Pathways Out of Poverty, 31 March–2 April, Rome.
- Kentikelenis, A., L. King, M. McKee and D. Stuckler. 2014. "The International Monetary Fund and the Ebola Outbreak." *The Lancet Global Health* 3, no. 2: 69–70.

- Khan, A. 2014. "Paid Work as a Pathway of Empowerment: Pakistan's Lady Health Worker Programme." In Feminisms, Empowerment and Development: Changing Women's Lives, edited by A. Cornwall and J. Edwards, 104–22. London and New York: Zed Books.
- Khan, A.R. 2006. "Employment Policies for Poverty Reduction." In Fighting Poverty: The Development-Employment Link, edited by R. Islam. Boulder, CO: Lynne Rienner Publishers.
- Khan, I. and D. Petrasek. 2014. "Beyond the Courts Protecting Economic and Social Rights." Open Democracy.
- Kijima, Y. 2006. "Why Did Wage Inequality Increase? Evidence from Urban India 1983–99." *Journal of Development Economics* 81, no. 1: 97–117.
- King, S. 2013. "Women's Collective Action in the Honey Sector in Ethiopia: Case Study." Women's Collective Action Series. Oxfam International, Oxford.
- King-Dejardin, A. and M. Bigotta. 2009. "Paid Work and Gender: Rural-Urban and Regional Dimensions." FAO-IFAD-ILO Workshop on Gaps, Trends and Current Research in Gender Dimensions of Agricultural and Rural Employment: Differentiated Pathways Out of Poverty, 31 March–2 April, Rome.
- Kittay, E.F. 2011. "The Ethics of Care, Dependence, and Disability." *Ratio Juris* 24, no. 1: 49–58.
- Klasen, S. and F. Lamanna. 2009. "The Impact of Gender Inequality in Education and Employment on Economic Growth: New Evidence for a Panel of Countries." Feminist Economics 15. no. 3: 91–132.
- Knijn, T. and M. Kremer. 1997. "Gender and the Caring Dimension of Welfare States: Toward Inclusive Citizenship." Social Politics 4, no. 3: 328–61.
- Knowles, J.C. 2012. "Increasing the Productivity and Earnings of Rural Women: What Works? (Draft)." Report to the Women's Economic Empowerment Project of the United Nations Foundation, Washington DC.
- Kolev, A. and N. Sirven. 2010. "Gender Disparities in Africa's Labor Markets: A Cross–Country Comparison Using Standardized Survey Data." In *Gender Disparities in Africa's Labour Market*, edited by J.S. Arbache, A. Kolev and E. Filipiak, 23–53. Washington, DC: Agence Française de Développement and World Bank.
- Korpi, W. and J. Palme. 1998. "The Paradox of Redistribution and Strategies of Equality: Welfare State Institutions, Inequality, and Poverty in the Western Countries." American Sociological Review 63. no. 5: 661–87.
- Korpi, W., T. Ferrarini and S. Englund. 2013. "Women's Opportunities under Different Family Policy Constellations: Gender, Class, and Inequality Tradeoffs in Western Countries Re-Examined." Social Politics 20, no. 1: 1–40.
- Kothari, M. 2014. "Women's Right to Adequate Housing." Background paper for *Progress of the World's Women 2015–2016*. UN Women, New York.
- Kröger, T. 2009. "Care Research and Disability Studies: Nothing in Common?" *Critical Social Policy* 29, no. 3: 398–420.
- Künnemann, R. 2004. "Extraterritorial Application of the International Covenant on Economic, Social and Cultural Rights." In Extraterritorial Application of Human Rights Treaties, edited by F. Coomans and M.T. Kamminga, 201–31. Antwerp-Oxford: Intersentia.
- La Via Campesina. 2014. "Annual Report 2013." International Peasant Movement, Harare.

- Lagarde, C. 2014. "The Economic Power of Women's Empowerment." Keynote Speech by the Managing Director, International Monetary Fund, Tokyo, 12 September.
- Landesa. 2013. "The Formal and Informal Barriers in the Implementation of the Hindu Succession (Amendment) Act 2005." UN Women, New York.
- Langford, M. and A. Russell. 2008. "Global Precedent or 'Reasonable No More?': The Mazibuko Case." Journal of Water Law 19: 73–78.
- Lavers, T. 2014. "Conflicting Priorities in the Promotion of Gender Equality in Ethiopia: Uneven Implementation of Land Registration and the Impact on Women's Land Rights." Working Paper 2014–2. Gender and Development Programme Area, United Nations Research Institute for Social Development, Geneva.
- Lavigne, R., S. Sarker and G. Vasishtha. 2014. "Spillover Effects of Quantitative Easing on Emerging–Market Economies." *Bank of Canada Review*, Autumn: 23–33.
- Lawyers Collective. 2014. "Sexual Harrassment of Women at Work-place Bill 2012 passed by Lok Sabha." http://www.lawyerscollective.org/blog/sexual-harassment-women-workplace-bill-2012-passed-lok-sabha.html.
- Lee, C.K. 2007. Against the Law: Labor Protests in China's Rustbelt and Sunbelt. Berkeley, CA: University of California Press.
- Lee, K.W. and K. Cho. 2005. "Female Labour Force Participation During Economic Crises in Argentina and the Republic of Korea." International Labour Review 144, no. 4: 423–50.
- Lee-Gong, E. 2010. "Contestations over Rights: From Establishment to Implementation of the National Basic Livelihood Security System in South Korea." The International Journal of Human Rights 14, no. 6: 880–95.
- Levien, M. 2015. "Gender and Land Grabs in Comparative Perspective." Background paper for *World Survey on the Role of Women in Development 2014: Gender Equality and Sustainable Development*. UN Women, New York.
- Levine, R., C. Lloyd, M. Greene and C. Grown. 2008. "Girls Count: A Global Investment and Action Agenda." Center for Global Development, Washington, DC.
- Levine, S., S. van der Berg and D. Yu. 2009. "Measuring the Impact of Social Cash Transfers on Poverty and Inequality in Namibia" Stellenbosch Economic Working Papers 25/09. Bureau for Economic Research, Stellenbosch University, South Africa.
- Lim, C., F. Columba, A. Costa, P. Kongsamut, A. Otani, M. Saiyid, T. Wezel and X. Wu. 2011. "Macroprudential Policy: What Instruments and How to Use Them? Lessons from Country Experiences." Working Paper 11/238. International Monetary Fund, Washington, DC.
- Lim, J. 2000. "The Effects of the East Asian Crisis on the Employment of Women and Men: The Philippine Case." World Development 28, no. 7: 1285–306.
- Liptak, A. 2014. "Supreme Court Rejects Contraceptives Mandate for Some Corporations: Justices Rule in Favor of Hobby Lobby." *The* New York Times. 30 June.
- Lopreite, D. and L. Macdonald. 2013. "Gender and Latin American Welfare Regimes: Early Childhood Education and Care Policies in Argentina and Mexico." Social Politics 21, no. 1: 1–23.
- Lu C., B. Chin, J.L. Lewandowski, P. Basinga, L.R. Hirschhorn, K. Hill, M. Murray and A. Binagwaho. 2012. "Towards Universal Health Coverage: An Evaluation of Rwanda Mutuelles in Its First Eight Years." PLoS ONE 7, no. 6: e39282.

- Lund, F. 2012. "Work-Related Social Protection for Informal Workers." International Social Security Review 65, no. 4: 9–30.
- Lustig, N., L.F. Lopez-Calva and E. Ortiz-Juarez. 2012. "Declining Inequality in Latin America in the 2000s: The Cases of Argentina, Brazil, and Mexico." Policy Research Working Paper No. 6248. World Bank, Washington, DC.
- Maastricht University and International Commission of Jurists. 2011.

  Maastricht Principles on Extraterritorial Obligations of States in the Area of Economic, Social and Cultural Rights. http://www.maastrichtuniversity.nl/web/Institutes/MaastrichtCentreForHumanRights/MaastrichtETOPrinciples.htm.
- Mackintosh, M. and P. Tibandebage. 2006. "Gender and Health Sector Reform: Analytical Perspectives on African Experience." In Gender and Social Policy in a Global Context: Uncovering the Gendered Structure of 'the Social', edited by S. Razavi and S. Hassim, 237–57. New York: Palgrave Macmillan.
- Madhok, S., A. Phillips and K. Wilson. 2013. *Gender, Agency and Coercion*. Basingstoke: Palgrave Macmillan.
- Maetz M. 2013. "The Causes of Hunger: Insufficient Support to Agricultural Development." Hunger Explained?, Paris.
- Malhotra, A., R. Pande and C. Grown. 2003. "Impact of Investments in Female Education on Gender Equality." International Center for Research on Women, Washington, DC.
- Målqvist, M., O. Lincetto, N.H. Du, C. Burgess and D.T.P. Hoa. 2013. "Maternal Health Care Utilization in Viet Nam: Increasing Ethnic Inequity." Bulletin of the World Health Organization 91: 254–61.
- Manfre, C., D. Rubin, A. Allen, G. Summerfield, K. Colverson and M. Akeredolu. 2013. "Reducing the Gender Gap in Agricultural Extension and Advisory Services: How to Find the Best Fit for Men and Women Farmers." MEAS Brief No. 2. Modernizing Extension and Advisory Services and United States Agency for International Development, Urbana, IL.
- Marcoux, A. 1997. The Feminisation of Poverty: Facts, Hypotheses and the Art of Advocacy. Rome: Population Programme Service, Women and Population Division, Food and Agriculture Organization.
- Marcus, G. 2009. "Better Policing, Better Outcomes: Changing Police Culture to Prevent Domestic Violence and Homicide." Issues Paper 18. Australian Domestic & Family Violence Clearinghouse, University of New South Wales, Sydney.
- Martin, A., A. Kelly, L. Turquet and S. Ross. 2009. "Hate Crimes: The Rise of 'Corrective' Rape in South Africa." ActionAid, London.
- Matsumoto, M. and S. Elder. 2010. "Characterizing the School-to-Work Transitions of Young Men and Women: Evidence from the ILO School-to-Work Transition Surveys." Employment Working Paper No. 51. International Labour Organization, Geneva.
- Mayston, R., M. Guerra, Y. Huang, A.L. Sosa, R. Uwakwe, I. Acosta, P. Ezeah, S. Gallardo, V.M. de Oca and H. Wang. 2014. "Exploring the Economic and Social Effects of Care Dependence in Later Life: Protocol for the 10/66 Research Group INDEP Study." SpringerPlus 3: 379.
- Mbilinyi, M. 2015. "Transformative Feminism in Tanzania: Animation and Grassroots Women's Struggles for Land and Livelihoods." In *The Oxford Handbook of Transnational Feminist Movements*, edited by R. Baksh and W. Harcourt, 507–528. Oxford: Oxford University Press.
- McGuinness, S. 2006. "Overeducation in the Labour Market." *Journal of Economic Surveys* 20, no. 3: 387–418.

- McIntyre, D., M.K. Ranson, B.K. Aulakh and A. Honda. 2013. "Promoting Universal Financial Protection: Evidence from Seven Low-and Middle-Income Countries on Factors Facilitating or Hindering Progress." Health Research Policy and Systems 11: 36.
- Meena, R. 2010. "Nurses and Home-Based Caregivers in the United Republic of Tanzania: A Dis-Continuum of Care." *International Labour Review* 149, no. 4: 529–42.
- Meinzen-Dick, R., A. Quisumbing, J. Behrman, P. Biermayr-Jenzano, V. Wilde, M. Noordeloos, C. Ragasa and N. Beintema. 2011. *Engendering Agricultural Research, Development, and Extension*. Washington, DC: International Food Policy Research Institute.
- Melkas, H. and R. Anker. 1998. *Gender Equality and Occupational Segregation in Nordic Labour Markets*. Geneva: International Labour Organization.
- Midgley, J. 2009. "The Definition of Social Policy." In *The Handbook of Social Policy*, edited by J. Midgley and M. Livermore. Thousand Oaks, CA: Sage Publications.
- Mieses, A. 2009. "Gender Inequality and Corrective Rape of Women Who Have Sex with Women." *GMHC Treatment Issues*, December.
- Miller, L., F. Neathey, E. Pollard and D. Hill. 2004. "Occupational Segregation, Gender Gaps and Skill Gaps." EOC Working Paper No. 15. Equal Opportunities Commission, Manchester, UK.
- Mkandawire, T. 2005. "Targeting and Universalism in Poverty Reduction." Social Policy and Development Programme Paper No. 23. United Nations Research Institute for Social Development, Geneva.
- Molyneux, M. 1985. "Mobilization without Emancipation? Women's Interests, the State, and Revolution in Nicaragua." Feminist Studies 11, no. 2: 227–54.
- 2007. "Change and Continuity in Social Protection in Latin America: Mothers at the Service of the State?" Gender and Development Programme Paper No. 1. United Nations Research Institute for Social Development, Geneva.
- 2008. "Conditional Cash Transfers: A 'Pathway to Women's Empowerment'?" Pathways to Women's Empowerment Working Paper No. 5. Institute of Development Studies, Brighton, UK.
- 2014. "Transformations of Welfare: Cash Transfers, Social Accountability and Citizenship." Urban Inequality and Poverty Collaborative Founding Workshop, University of California, Berkley, CA, 5–6 June.
- Molyneux, M. and M. Thomson. 2011. "Cash Transfers, Gender Equity and Women's Empowerment in Peru, Ecuador and Bolivia." *Gender & Development* 19, no. 2: 195–212.
- Morgan, K.J. 2013. "Path Shifting of the Welfare State: Electoral Competition and the Expansion of Work-Family Policies in Western Europe." World Politics 65, no. 01: 73–115.
- Morris, J. 2001. "Impairment and Disability: Constructing an Ethics of Care that Promotes Human Rights." *Hypatia* 16, no. 4: 1–16.
- Mulholland, H. 2005. "NHS Staff Win £300m Equal Pay Award." *The Guard-ian.* 14 February. Accessed 25 February 2015. http://www.theguard-ian.com/money/2005/feb/14/pay.nhsstaff.
- Müller, K. 2010. "Pension Reforms in Central and Eastern Europe: A Comparison of Reform Path and Gender Equality." In Welfare States and Gender Inequality in Central and Eastern Europe: Continuity and Post-Socialist Transformation in the EU Member States, edited by C. Klenner and S. Leiber. Brussels: European Trade Union Institute.
- Muna, Maha, Undated. "Addressing violence against women through the health system: The case of Kiribati," UNFPA Pacific Sub-regional Office. 2014.

- Nanda, P. 2002. "Gender Dimensions of User Fees: Implications for Women's Utilization of Health Care." *Reproductive Health Matters* 10, no. 20: 127–34.
- Nandi, S. and R.R. Tavares. 2014. "Making the NREGA More Gender Responsive: Reflections from the Field." *Policy in Focus 27: Protagonist Women*. International Policy Centre for Inclusive Growth, United Nations Development Programme, Brasilia.
- Narayanan, S. 2008. "Commentary: Employment Guarantee, Women's Work and Childcare." *Economic and Political Weekly*, 1 March: 10–13.
- Narsey, W. 2014a. "Fiji: Gender and Labour Market Analysis." Background paper for *Progress of the World's Women 2015–2016*. UN Women, New York.
- 2014b. "Vanuatu: Gender and Labour Market Analysis." Background paper for *Progress of the World's Women 2015–2016*. UN Women, New York.
- Nasri, A. and W. Tannous. 2014. Access to Justice for Migrant Domestic Workers in Lebanon. Geneva: ILO.
- National Domestic Workers Alliance. Undated. Accessed March 2015. http://www.domesticworkers.org/.
- National Institute of Statistics of Rwanda and ORC Macro. 2006. "Rwanda Demographic and Health Survey 2005." NISR and ORC Macro, Calverton, MD.
- National Institute of Statistics of Rwanda, Rwandan Ministry of Health and ICF International. 2012. "Rwanda Demographic and Health Survey 2010." NISR, Rwandan Ministry of Health and ICF International. Calverton. MD.
- National Statistical Office (Malawi). 2014. Malawi Labour Force Survey 2013. Zomba.
- Naudeau, S., S. Martinez, P. Premand and D. Filmer. 2011. "Cognitive Development among Young Children in Low-Income Countries." In No Small Matter: The Impact of Poverty, Shocks and Human Capital Investment in Early Childhood Education, edited by H. Alderman. Washington, DC: World Bank.
- Nepomnyaschy, L. and J. Waldfogel. 2007. "Paternity Leave and Fathers' Involvement with Their Young Children: Evidence from the American ECLS-B." *Community, Work and Family* 10, no. 4: 427–53.
- Nes, C.F. 2012. "Brazilian Tax Simples Nacional." The Brazil Business. Accessed 3 February 2015. http://thebrazilbusiness.com/article/brazilian-tax-simples-nacional.
- Newitt, K. 2013. "Private Sector Voluntary Initiatives on Labor Standards." Background paper for *World Development Report 2013*. World Bank, Washington, DC.
- Nijeholt, G.A., S. Wieringa, G.L. à Nijeholt and V. Vargas, eds. 1998.

  Women's Movements and Public Policy in Europe, Latin America,
  and the Caribbean: The Triangle of Empowerment (Gender,
  Culture and Global Politics).
- Ñopo, H., N. Daza and J. Ramos. 2011. "Gender Earnings Gaps in the World." IZA Discussion Paper No. 5736. Institute for the Study of Labour, Bonn.
- Ñopo, H., M. Robles and J. Saavedra. 2007. "Occupational Training to Reduce Gender Segregation: The Impacts of Projoven." Working Paper No. 623. Inter-American Development Bank, Washington, DC.
- O'Hanlon, L. 2014. "Women and the Right to Water and Sanitation." Background paper for *Progress of the World's Women 2015–2016*. UN Women, New York.

- Ocampo, J.A. 2010. "Rethinking Global Economic and Social Governance." Journal of Globalization and Development 1, no. 1: 1–29.
- Ocampo, J.A. and R. Vos. 2008. "Policy Space and the Changing Paradigm in Conducting Macroeconomic Policies in Developing Countries." BIS Paper No. 36. Bank for International Settlements, Basel, Switzerland.
- OECD (Organisation for Economic Co-operation and Development). 2011. Doing Better for Families. OECD, Paris.
- ----. 2012a. Closing the Gender Gap: Act Now. Paris: OECD.
- 2012b. "Reducing Income Inequality While Boosting Economic Growth: Can It Be Done?" In Economic Policy Reforms 2012: Going for Growth. 181–202. Paris: OECD.
- ----. 2013. "Education at a Glance." OECD Indicators. OECD, Paris.
- ——. 2014a. "OECD Employment Database." Accessed January 2015. http://data.oecd.org/jobs.htm#profile-Employment.
- 2014b. "OECD Family Database." Accessed January 2015. www. oecd.org/social/family/database.htm.
- ——. 2014c. Women, Government and Policy Making in OECD Countries: Fostering Diversity for Inclusive Growth. Paris: OECD.
- ——. 2015. "Gender, Institutions and Development Database (GID-DB)." Accessed January 2015. http://www.oecd.org/dev/poverty/genderinstitutionsanddevelopmentdatabase.htm.
- OECD (Organisation for Economic Co-operation and Development), AfDB (African Development Bank Group) and ECA (Economic Commission for Africa). 2010. "Policy Options." In *African Economic* Outlook 2010, 104–22. Paris: OECD.
- Office for National Statistics (United Kingdom). 2014a. "Annual Survey of Hours and Earnings, 2014 Provisional Results." Accessed January 2015. http://www.ons.gov.uk/ons/rel/ashe/annual-survey-of-hours-and-earnings/2014-provisional-results/index.html.
- 2014b. "Self-Employed Workers in the UK, 2014." Accessed January 2015. http://www.ons.gov.uk/ons/rel/lmac/self-employed-workersin-the-uk/2014/index.html.
- Office National des Statistiques (Algeria). 2013. "Time Use Survey 2012." ONS, Algiers.
- 2014. "Revenus Salariaux et Caractéristiques Individuelles: Enquête sur les Dépenses de Consommation et le Niveau de Vie des Ménages." ONS, Algiers, November.
- OHCHR (United Nations Office of the High Commissioner for Human Rights) and CESR (Center for Economic and Social Rights). 2013. "Who Will Be Accountable? Human Rights and the Post-2015 Development Agenda." United Nations, New York and Geneva.
- OHCHR (United Nations Office of the High Commissioner for Human Rights) and UN Habitat (United Nations Human Settlements Programme). 2009. "The Right to Adequate Housing." Fact Sheet No. 21/Rev. 1. Geneva.
- Ortiz, I. and M. Cummins. 2013. "Austerity Measures in Developing Countries: Public Expenditure Trends and the Risks to Children and Women." *Feminist Economics* 19, no. 3: 55–81.
- Otto, D. 2014. "Women's Rights." In *International Human Rights Law*, edited by D. Moeckli, S. Shah, S. Sivakumaran and D. Harris. Oxford and New York: Oxford University Press.
- Oxfam International. 2013. "Universal Health Coverage: Why Health Insurance Schemes Are Leaving the Poor Behind." Oxfam Briefing Paper 176. Oxfam, Oxford.

- OPM (Oxford Policy Management). 2009. Evaluation of the Implementation of the Paris Declaration: Thematic Study – Support to Statistical Capacity Building, Synthesis Report. London: Department for International Development.
- ——. 2013. "Qualitative Research and Analyses of the Economic Impacts of Cash Transfer Programmes in Sub-Saharan Africa: Ghana Country Case Study Report." Food and Agriculture Organization of the United Nations, Rome.
- Paidar, P. 2001. "Gender of Democracy: The Encounter between Feminism and Reformism in Contemporary Iran." Democracy, Governance and Human Rights Programme Paper. United Nations Research Institute for Social Development, Geneva.
- Pakistan Bureau of Statistics. 2008. "Time Use Survey 2007." PBS, Islamabad.
- Palmer, I. 1991. "Gender and Population in the Adjustment of African Economies: Planning for Change." Women, Work and Development 19. International Labour Organization, Geneva.
- Palriwala, R. and N. Neetha. 2010. "Care Arrangements and Bargains: Anganwadi and Paid Domestic Workers in India." International Labor Review 149, no. 4: 511–27.
- Pandey, J.P., M.R. Dhakal, S. Karki, P. Poudel and M.S. Pradhan. 2013. "Maternal and Child Health in Nepal: The Effects of Caste, Ethnicity, and Regional Identity – Further Analysis of the 2011 Nepal Demographic and Health Survey." Nepal Ministry of Health and Population, New ERA and ICF International, Kathmandu.
- Pankaj, A. and R. Tankha. 2010. "Empowerment Effects of the NREGS on Women Workers: A Study in Four States." *Economic and Political Weekly* XLV, no. 30: 45–55.
- Paris21 (Partnership in Statistics for Development in the 21st Century). 2011. "Statistics for Transparency, Accountability and Results: A Busan Action Plan for Statistics." Paris.
- Parker, G. and H. Clarke. 2002. "Making the Ends Meet: Do Carers and Disabled People Have a Common Agenda?" *Policy & Politics* 30, no. 3: 347–59.
- Patel, L. 2011. "South Africa: Child Support Grants." In Sharing Innovative Experiences, Vol. 18: Successful Social Protection Floor Experiences, 361–84. New York: United Nations Development Programme.
- Pathways of Women's Empowerment. 2015. "Homepage." Accessed March 2015. http://www.pathwaysofempowerment.org/.
- Paul, S. 2014. "Indian Girls Break Taboos on Menstrual Hygiene." IPS-Inter Press Service, 28 May. http://www.ipsnews. net/2014/05/indian-girls-break-taboos-menstrual-hygiene/.
- Pearson, R. and D. Elson. 2015. "Transcending the Impact of the Financial Crisis in the United Kingdom: Towards Plan F A Feminist Economic Strategy." *Feminist Review* 109: 8–30.
- Peeters, J. 2007. "Including Men in Early Childhood Education: Insights from the European Experience." New Zealand Research in Early Childhood Education 10: 15–24.
- Peng, I. 2012. "The Boss, the Worker, His Wife, and No Babies: South Korean Political and Social Economy of Care in a Context of Institutional Rigidities." In *Global Variations in the Political and* Social Economy of Care: Worlds Apart, edited by S. Razavi and S. Staab, 80–82. New York: Routledge.
- Petersen, T. and L.A. Morgan. 1995. "Separate and Unequal: Occupation–Establishment Sex Segregation and the Gender Wage Gap." *American Journal of Sociology* 101, no. 2: 329–65.

- Phelan, J.C., B.G. Link and J.F. Dovidio. 2008. "Stigma and Prejudice: One Animal or Two?" Social Science and Medicine 67, no. 3: 358–67.
- Phillips, A. 2004. "Defending Equality of Outcome." *Journal of Political Philosophy* 12, no. 1: 1–19.
- Pickbourn, L. 2013. "Gender Equality and Social Protection in Poverty Reduction Strategy papers, 2000–2013." Background paper for *Progress of the World's Women 2015–2016*. UN Women, New York.
- Pillay, A. 2012. Personal Communication to all States Parties to the International Covenant on Economic, Social and Cultural Rights. United Nations Office of the High Commissioner for Human Rights. Geneva. CESCR/48<sup>th</sup>/SP/MAB/SW.
- Pittman, A. and R. Naciri. 2010. "Winning Women's Rights in Morocco: Cultural Adaptations and Islamic Family Law." In *Citizen Action and National Policy Reform: Making Change Happen*, edited by J. Gaventa and R. McGee. London: Zed Books.
- Plan International. 2013. "How CLTS has contributed to changing gender roles in sanitation." Accessed January 2015. http://www.communityledtotalsanitation.org/resource/changing-gender-roles-clts
- Planned Parenthood. 2014. "Happy 2-Year Anniversary, Birth Control Benefit! Too Bad Politicians Keep Trying to Break Us Up." Accessed January 2015. http://www.plannedparenthoodaction.org/elections-politics/blog/happy-2-year-anniversary-birth-control-benefit-too-bad-politicians-keep-tryingbreak-us/.
- Plomien, A. and M. Potoczna. 2014. "Gender Analysis of Labour Market Outcomes in Poland, Romania and Russia in the 2000s." Background paper for *Progress of the World's Women 2015–2016.* UN Women, New York.
- Pollack, J. 2013. "Gender, Ethnicity and the Illegal 'Other': Women from Burma Organizing Women across Borders." In *Organizing Women Workers in the Informal Economy: Beyond the Weapons of the Weak*, edited by N. Kabeer, R. Sudarshan and K. Milward, 252–75. London and New York: Zed Books.
- Pollin, R. and A. Zhu. 2006. "Inflation and Economic Growth: A Cross-Country Nonlinear Analysis." *Journal of Post Keynesian Economics* 28, no. 4: 593–614.
- Posel, D. and D. Casale. 2014a. "Gender, Education and Labour Market Outcomes." Background paper for *Progress of the World's Women 2015–2016*. UN Women, New York.
- . 2014b. "Gender, Education and Labour Market Outcomes: Case Study Report- South Africa." Background paper for Progress of the World's Women 2015–2016. UN Women, New York
- Prince, M., H. Brodaty, R. Uwakwe, D. Acosta, C.P. Ferri, M. Guerra, Y. Huang, K.S. Jacob, J.J. Llibre Rodriguez, A. Salas, A.L. Sosa, J.D. Williams, A.T. Jotheeswaran and Z. Liu. 2012. "Strain and Its Correlates among Carers of People with Dementia in Low-Income and Middle-Income Countries: A 10/66 Dementia Research Group Population-Based Survey." International Journal of Geriatric Psychiatry 27, no. 7: 670–82.
- Quick, J., J. Jay and A. Langer. 2014. "Improving Women's Health through Universal Health Coverage." *PLoS Medicine* 11, no. 1: e1001580.
- Quisumbing, A.R., R.S. Meinzen-Dick, L. Bassett, M. Usnick, L. Pandolfelli, C. Morden and H. Alderman. 2008. "Helping Women Respond to the Global Food Price Crisis." IFPRI Policy Brief 7. International Food Policy Research Institute, Washington, DC.

- Rao, N. 2014. "Land Reform and Social Policy with a Focus on Women's Rights." New Directions in Social Policy: Alternatives from and for the Global South, Geneva 7–8 April.
- Raveendran, G. 2014. "India: Gender and Labour Market Analysis." Background paper for *Progress of the World's Women 2015–2016*. UN Women, New York.
- Ravindran, T.S. 2012. "Universal Access: Making Health Systems Work for Women." *BMC Public Health* 12, Suppl 1: S4.
- Ray, I. 2007. "Women, Water, and Development." Annual Review of Environment and Resources 32, no. 1: 421–49.
- 2014. "Socially Transformative Investments for Sustainable Development with Gender Equality: A Post-2015 Agenda." Background Paper for the World Survey on the Role of Women in Development. UN Women, New York.
- Ray, R., J.C. Gornick and J. Schmitt. 2010. "Who Cares? Assessing Generosity and Gender Equality in Parental Leave Policy Designs in 21 Countries." *Journal of European Social Policy* 20, no. 3: 196–216.
- Razavi, S. 2007. "The Return to Social Policy and the Persistent Neglect of Unpaid Care." *Development and Change* 38, no. 3: 377–400.
- ——. 2009. "Engendering the Political Economy of Agrarian Change." Journal of Peasant Studies 36, no. 1: 197–226.
- ——. 2011. "Engendering Social Security and Protection: Challenges for Making Social Security and Protection Gender Equitable." Dialogue on Globalization. Friedrich-Ebert-Stiftung, Berlin.
- 2012. "World Development Report 2012: Gender Equality and Development— a Commentary." Development and Change 43, no. 1: 423–37.
- Razavi, S. and S. Staab. 2010. "Underpaid and Overworked: A Cross-National Perspective on Care Workers." *International Labour Review* 149. no. 4: 407–22.
- Razavi, S., C. Arza, E. Braunstein, S. Cook and K. Goulding. 2012. "Gendered Impacts of Globalization: Employment and Social Protection." Research Paper No. 2012–3. United Nations Research Institute for Social Development, Geneva.
- Roca, E.E. 2011. "Argentina: Extension of the Universal Family Allowance The Universal Child Allowance." In *Sharing Innovative Experiences, Vol. 18: Successful Social Protection Floor Experiences,* 23–42. New York: United Nations Development Programme.
- Rocha, R. and R.R. Soares. 2009. "Evaluating the Impact of Community-Based Health Interventions: Evidence from Brazil's Family Health Program." *Health Economics* 19, no. S1: 126–58.
- Roever, S. and M. Chen. 2014. "Making Women's Self-Employment More Viable." Background paper for *Progress of the World's Women 2015–2016*. UN Women, New York.
- Rofman, R., L. Lucchetti and G. Ourens. 2008. "Pension Systems in Latin America: Concepts and Measurements of Coverage." Social Protection Discussion Paper No. 0616. World Bank, Washington, DC.
- Rollins, J. 1987. Between Women: Domestics and Their Employers. Philadelphia, PA: Temple University Press.
- Roy, R., A. Heuty and E. Letouze. 2007. "Fiscal Space for What? Analytical Issues from a Human Development Perspective." G-20 Workshop on Fiscal Policy, Istanbul, 30 June-2 July.
- Rubery, J. 2013. "Public Sector Adjustment and the Threat to Gender Equality." In Public Sector Shock: The Impact of Policy Retrenchment in Europe, edited by D. Vaughan-Whitehead, 43–83. Cheltenham, UK and Geneva: Edward Elgar Publishing and International Labour Organization.

- Rubery, J. and D. Grimshaw. 2009. "Gender and the Minimum Wage."
  In Regulating for Decent Work: New Directions in Labour Market
  Regulation, edited by S. Lee and D. McCann, 226–54. Basingstoke, UK and Geneva: Palgrave Macmillan and International
  Labour Office.
- Rudman, L.A. and K. Mescher. 2013. "Penalizing Men Who Request a Family Leave: Is Flexibility Stigma a Femininity Stigma?" *Journal of Social Issues* 69, no. 2: 322–40.
- Rusimbi, M. and M. Mbilinyi. 2005. "Political and Legal Struggles over Resources and Democracy: Experiences with Gender Budgeting in Tanzania." In *Law and Globalization from Below: Towards a Cosmopolitan Legality*, edited by B. de Sousa Santos and C.A. Rodríguez–Garavito, 283–309. Cambridge: Cambridge University Press.
- Sachs, J.D. 2009. "Rethinking Macroeconomics." *Capitalism and Society* 4, no. 3.
- Said, M., A. Petrovich and M. Aboul–Ezz 2014. "Iran: Gender and Labour Market Analysis." Background paper for *Progress of the World's Women 2015–2016*. UN Women, New York.
- Said, M., A. Petrovich and A. Khalil. 2014. "Egypt: Gender and Labour Market Analysis." Background paper for *Progress of the World's Women 2015–2016.* UN Women, New York.
- Sakunphanit, T. and W. Suwanrada. 2011. "Thailand: The Universal Coverage Scheme." In *Sharing Innovative Experiences, Vol. 18:* Successful Social Protection Floor Experiences, 385–400. New York: United Nations Development Programme.
- Sankaran, K., S. Sinha and R. Madhav. Undated. "Street Vendors in India." Background paper for WIEGO Law Pilot Project on the Informal Economy. WIEGO, Cambridge, MA.
- Schöpp-Schilling, H.B. 2003. "Reflections on a General Recommendation on Article 4(1) of the Convention on the Elimination of All Forms of Discrimination against Women." In Temporary Special Measures: Accelerating De Facto Equality of Women under Article 4(1) UN Convention on the Elimination of All Forms of Discrimination against Women, edited by I. Boerefijn, 15–34. Antwerp: Intersentia.
- Schuberth, H., and B. Young. 2011. "The Role of Gender in Governance of the Financial Sector." In *Questioning Financial Governance from a Feminist Perspective*, edited by B. Young, I. Bakker and D. Elson, 132–54. London and New York: Routledge.
- Seguino, S. 2000. "Gender Inequality and Economic Growth: A Cross-Country Analysis." World Development 28, no. 7: 1211–30.
- 2013a. "From Micro-Level Gender Relations to the Macro-Economy and Back Again: Theory and Policy." In *Handbook* of Research on Gender and Economic Life, edited by D. Figart and T. Warnecke, 325–44. Cheltenham, UK: Edward Elgar.
- 2013b. "Toward Gender Justice: Confronting Stratification and Unequal Power." GÉNEROS-Multidisciplinary Journal of Gender Studies 2, no. 1: 1–36.
- Seguino, S. and J. Heintz. 2012. "Monetary Tightening and the Dynamics of U.S. Race and Gender Stratification." *American Journal of Economics and Sociology* 71, no. 3: 603–38.
- Sen, A. 1999. *Development as Freedom*. Oxford: Oxford University Press.
- ——. 2004. "Elements of a Theory of Human Rights." Philosophy and Public Affairs 32, no. 4: 315–56.

- Sen, G. and P. Östlin. 2007. "Unequal, Unfair, Ineffective and Inefficient: Gender Inequity in Health Why It Exists and How We Can Change It." Final Report to the WHO Commission on Social Determinants of Health: Women and Gender Equity Knowledge Network.
- Sepulveda, M.C. 2006. "Obligations of 'International Assistance and Cooperation' in an Optional Protocol to the International Covenant on Economic, Social and Cultural Rights."
- Sepulveda, M.C., C. Nyst and H. Hautala. 2012. "The Human Rights Approach to Social Protection." Ministry of Foreign Affairs of Finland, Helsinki. Netherlands Quarterly of Human Rights 24, no. 2: 271–304.
- Seshu, M. 2013. "Sex, Work and Citizenship: The VAMP Sex Workers' Collective in Maharashtra." In Organizing Women Workers in the Informal Economy: Beyond the Weapons of the Weak, edited by N. Kabeer, R. Sudarshan and K. Milward, 232–51. London and New York: Zed Books
- SEWA (Self Employed Women's Association), 2009. "About Us." Accessed December 2014. http://www.sewa.org/About\_Us.asp.
- Sholkamy, H. 2011. "How Can Social Protection Provide Social Justice for Women?" Pathways Policy Paper, October. Pathways of Women's Empowerment Research Programme Consortium, Brighton, UK.
- 2014. "Steady Money, State Support and Respect Can Equal Women's Empowerment in Egypt." In Feminisms, Empowerment and Development: Changing Women's Lives, edited by A. Cornwall and J. Edwards, 123–40. London: Zed Books.
- Sinclair, S. 2014. "Trade Agreements, the New Constitutionalism and Public Services." In *New Constitutionalism and World Order*, edited by S. Gill and A.C. Cutler, 179–96. Cambridge: Cambridge University Press.
- Smith, S., D. Auret, S. Barrientos, C. Dolan, K. Kleinbooi, C. Njobvu, M. Opondo and A. Tallontire. 2004. "Ethical Trade in African Horticulture: Gender, Rights and Participation." IDS Working Paper No. 223. Institute of Development Studies, Brighton, UK.
- Snyder, R.E., M.A. Marlow and L.W. Riley. 2014. "Ebola in Urban Slums: The Elephant in the Room." The Lancet Global Health 2, no. 12: 685.
- Soares, S., R.G. Osório, F.V. Soares, M. Medeiros and E. Zepeda. 2007. "Conditional Cash Transfers in Brazil, Chile and Mexico: Impacts upon Inequality." International Poverty Centre Working Paper No. 35. International Poverty Centre and United Nations Development Programme, Brasilia.
- Soors, W., N. Devadasan, V. Durairaj and B. Criel. 2010. "Community Health Insurance and Universal Coverage: Multiple Paths, Many Rivers to Cross." Background paper No. 48 for *World Health Report*. World Health Organization, Geneva.
- Staab, S. 2012. "Maternalism, Male-Breadwinner Bias, and Market Reform: Historical Legacies and Current Reforms in Chilean Social Policy." *Social Politics* 19, no. 3: 299–332.
- 2014. "(En)Gendering Change and Continuity in Chilean Social Policy: Actors, Ideas and Institutions." Unpublished PhD, University of Manchester, UK.
- Staab, S. and R. Gerhard. 2011. "Putting Two and Two Together? Early Childhood Education, Mothers' Employment and Care Service Expansion in Chile and Mexico." *Development and Change* 42, no. 4: 1079–107.
- Staab, S. and K.H. Maher. 2006. "The Dual Discourse About Peruvian Domestic Workers in Santiago De Chile: Class, Race, and a Nationalist Project." Latin American Politics and Society 48, no. 1: 87–116.

- Staritz, C. and J.G. Reis, eds. 2013. Global Value Chains, Economic Upgrading, and Gender: Case Studies of the Horticulture, Tourism, and Call Center Industries. Washington, DC: World Bank.
- Statistics South Africa. 2013. "Quarterly Labour Force Survey: Statistical Release P0211." Quarter 4. Government of South Africa, Pretoria.
- Stiefel, M. and M. Wolfe. 1994. A Voice for the Excluded: Popular Participation in Development: Utopia or Necessity? London and Geneva: Zed Books and United Nations Research Institute for International Development.
- Stiglitz, J.E. 2000. "Capital Market Liberalization, Economic Growth, and Instability." World Development 28, no. 6: 1075–86.
- Sudarshan, R.M. 2011. "India's National Rural Employment Guarantee Act: Women's Participation and Impacts in Himachal Pradesh, Kerala and Rajasthan." CSP Research Report No. 06. Centre for Social Protection and Institute for Development Studies, Brighton, UK.
- Suh, J. and N. Folbre. 2014. "Valuing Unpaid Child Care in the U.S.: A Prototype Satellite Account Using the American Time Use Survey." Background paper for *Progress of the World's Women* 2015–2016. UN Women, New York.
- Tabbush, C. 2009. "Gender, Citizenship and New Approaches to Poverty Relief: Conditional Cash Transfer Programmes in Argentina." In *The Gendered Impact of Liberalization: Towards* "Embedded Liberalism"?, edited by S. Razavi, 290–326. New York, Routledge.
- Takhtamanova, Y. and E. Sierminska. 2009. "Gender, Monetary Policy, and Employment: The Case of Nine OECD Countries." Feminist Economics 15, no. 3: 323–35.
- Tcherneva, P.R. and L.R. Wray. 2007. "Public Employment and Women: The Impact of Argentina's *Jefes* Program on Female Heads of Poor Households." Working Paper 519. The Levy Economics Institute, Annandale-on-Hudson, NY.
- TGNP Mtandao (Tanzania Gender Networking Programme). 1999. "Budgeting with a Gender Focus." TGNP, Dar es Salaam.
- Thévenon, O. 2011. "Family Policies in OECD Countries: A Comparative Analysis." *Population and Development Review* 37, no. 1: 57–87.
- —. 2013. "Drivers of Female Labour Force Participation in the OECD." OECD Social, Employment and Migration Working Paper No. 145. Organisation for Economic Co-operation and Development, Paris.
- Tiba, Z. 2011. "Targeting the Most Vulnerable: Implementing Social Safety Nets." In *Safeguarding Food Security in Volatile Global Markets*, edited by A. Prakash, 491–508. Rome: Food and Agriculture Organization of the United Nations.
- Tobias, J. and F. Omondi. 2014. "Unblocking Results: A Case Study of Helpage International in Tanzania." Overseas Development Institute, London.
- Todd, P. 2012. "Effectiveness of Interventions Aimed at Improving Women's Employability and Quality of Work: A Critical Review." Policy Research Working Paper No. 6189. World Bank, Washington, DC.
- Townsend, R.F., I. Ceccacci, S. Cooke, M. Constantine and G. Moses. 2013. "Implementing Agriculture for Development: World Bank Group Agriculture Action Plan (2013–2015)." Working Paper No. 77911. World Bank, Washington, DC.
- Towse, A., A. Mills and V. Tangcharoensathien. 2004. "Learning from Thailand's Health Reforms." *BMJ* 328: 3.

- Tripney, J., M. Newman, C. Brown, K. Hovish, J.G. Hombrados, K.T. Steinka-Fry and E. Wilkey. 2013. Post-Basic Technical and Vocational Education and Training (TVET) Interventions to Improve Employability and Employment of TVET Graduates in Low- and Middle-Income Countries: A Systematic Review. Oslo: Campbell Collaboration Library of Systematic Reviews.
- Tripp, A.M. 2014. "Women's Rights Mobilization across Difference." Background paper for *Progress of the World's Women 2015–2016*. UN Women, New York.
- Tzannatos, Z. 1999. "Women and Labor Market Changes in the Global Economy: Growth Helps, Inequalities Hurt and Public Policy Matters." World Development 27, no. 3: 551–69.
- UIS (UNESCO Institute for Statistics). 2013. "Adult and Youth Literacy: National, Regional and Global Trends, 1985–2015." Information paper, June. United Nations Educational, Scientific and Cultural Organization. Montreal.
- ——. 2015. "UIS Database." Accessed January 2015. http://data.uis. unesco.org.
- UK Supreme Court. 2012. *Judgement: Birmingham City Council (Appellant) v Abdulla and Others (Respondents)*. [2012] UKSC 47. On appeal from: [2011] EWCA Civ 1412.
- UN (United Nations). 1995. Beijing Declaration and Platform of Action, adopted at the Fourth World Conference on Women, 27 October 1995. A/CONF.177/20 and A/CONF.177/20/Add.1.
- ——. 2010. Developing Gender Statistics: A Practical Tool. Geneva: United Nations Economic Commission for Europe and World Bank Institute.
- ——. 2012. The Millennium Development Goals Report. New York: United Nations.
- ——. 2013. Statistics and Indicators for the Post-2015 Development Agenda. New York: UN System Task Team on the post-2015 UN Development Agenda.
- ——. 2014a. The Millennium Development Goals Report. New York: United Nations.
- ——. 2014b. "The Millennium Development Goals Report: Gender Chart." United Nations.
- ——. 2015. "United Nations Treaty Collection." Accessed March 2015. https://treaties.un.org/.
- UN CEDAW (United Nations Committee on the Elimination of Discrimination against Women). 1989. *General Recommendation No. 13 on Equal Remuneration for Work of Equal Value (1989)*. A/44/38.
- 2004. General Recommendation No. 25 on Temporary Special Measures: Art. 4, Para. 1 of the Convention on the Elimination of All Forms of Discrimination against Women. HRI/GEN/1/Rev.7.
- ——. 2013. Concluding Observations on the Seventh Periodic Report of the United Kingdom of Great Britain and Northern Ireland. CE-DAW/C/GBR/CO/7.
- UN CESCR (United Nations Committee on Economic, Social and Cultural Rights). 1990. General Comment No. 3 on the Nature of States Parties' Obligations: Art. 2, Para. 1, of the Covenant (1990). In the Report on the fifth session of the Committee on Economic, Social and Cultural Rights. E/1991/23-E/C.12/1990/8.
- —. 1995. General Comment No. 5: Persons with Disabilities (1995). In the Report on the Tenth and Eleventh Sessions of the Committee on Economic, Social and Cultural Rights. E/1995/22-E/C.12/1994/20.

-. 1999a. General Comment No. 11: Plans of Action for Primary -. 2014. "Report of the Secretary-General on the Review and Education: Art. 14 of the International Covenant on Economic, Appraisal of the Implementation of the Beijing Declaration and Social and Cultural Rights (1999). E/C.12/1999/4. Platform for Action and the Outcomes of the Twenty-Third Special Session of the General Assembly." E/CN.6/2015/3. -. 1999b. General Comment No. 12 on the Right to Adequate Food: Art. 11 of the International Covenant on Economic, Social -. 2015. Political Declaration on the Occasion of the Twentieth and Cultural Rights (1999). E/C.12/1999/5. Anniversary of the Fourth World Conference on Women. E/ CN.6/2015/L.1. 1999c. General Comment No. 13 on the Right to Education: Art. 13 of the International Covenant on Economic, Social and Cultural Rights (1999). E/C.12/1999/10. UN General Assembly (United Nations General Assembly). 1948. Universal Declaration of Human Rights. 217 A(III). -. 2000. General Comment No. 14 on the Right to the Highest Attainable Standard of Health: Art. 12 of the International Covenant . 1966. International Covenant on Economic, Social and Cultural on Economic, Social and Cultural Rights (2000). E/C.12/2000/4. Rights. Treaty Series, Vol. 993, No. 14531. -. 2003. General Comment No. 15 the Right to Water: Arts. 11 -. 1979. Convention on the Elimination of All Forms of Discriminaand 12 of the International Covenant on Economic, Social and tion against Women. Treaty Series, Vol. 1249, No. 20378. Cultural Rights (2002). E/C.12/2002/11. -. 1990. Convention on the Rights of the Child. Treaty Series, Vol. -. 2005. General Comment No. 16 on the Equal Right of Men and 1577 No. 27531 Women to the Enjoyment of All Economic, Social and Cultural -. 2006. "Report of the Special Rapporteur on the Right of Ev-Rights: Art. 3 of the International Covenant on Economic, Social and Cultural Rights (2005). E/C.12/2005/4. eryone to the Enjoyment of the Highest Attainable Standard of Physical and Mental Health." A/61/338. -. 2006. General Comment No. 18 on the Right to Work: Art. 6 of the International Covenant on Economic, Social and Cultural . 2010. Resolution Adopted by the General Assembly: The Human Right to Water and Sanitation. A/RES/64/292. Rights (2006). E/C.12/GC/18. - 2011. "Report of the Special Rapporteur on the Human Right -. 2008. General Comment No. 19 on the Right to Social Security: Art. 9 of the International Covenant on Economic, Social and Culto Safe Drinking Water and Sanitation: Report of the Secretary-General." A/66/255. tural Rights (2008). E/C.12/GC/19. UN DESA (United Nations Department of Economic and Social Affairs) -, 2012a. "Cultural Rights: Note by the Secretary-General." 2005. Guide to Producing Statistics on Time Use: Measuring A/67/287. Paid and Unpaid Work. New York: United Nations. · 2012b. "Integrating Non-Discrimination and Equality into the Post-2015 Development Agenda for Water, Sanitation and Hy--. 2010. The World's Women 2010: Trends and Statistics. New giene: Note by the Secretary-General." A/67/270. York: United Nations -. 2013a. "Report of the Special Rapporteur on extreme pov--. 2013a. Report on World Social Situation 2013: Inequality Materty and human rights: Extreme poverty and human rights." ters. New York: United Nations. A/68/293 -. 2013b. World Fertility Report 2012. New York: United Nations. -. 2013b. "Follow-up to the Special Session of the General Assembly on Children: Report of the Secretary-General." A/68/269. 2013c. World Mortality Report. New York: United Nations. -. 2014. "Report of the Open Working Group of the General As--. 2013d. World Population Ageing 2013. New York: Department of sembly on Sustainable Development Goals." A/68/970. Economic and Social Affairs, Population Division. UN Human Rights Council (United Nations Human Rights Council). -. 2014. Guidelines for Producing Statistics on Violence against 2007. "Report of the Special Rapporteur on Violence against Women: Statistical Surveys. New York: United Nations. Women, Its Causes and Consequences, Yakin Ertürk: Addendum to Communications to and from Governments." A/HRC/4/34/ UN Economic and Social Council (United Nations Economic and Add.1. Social Council). 2009. "Report on the Fortieth Session of the United Nations Statistical Commission 24–27 February 2009." . 2011a. Guiding Principles on Business and Human Rights: E/2009/24. Implementing the United Nations 'Protect, Respect and Remedy' Framework (2011). A/HRC/17/31. -. 2012a. "Prevention of Violence against Women and Girls, Report 2011b. "Report of the Special Rapporteur on the Human Right to of the Secretary-General. Commission on the Status of Women." Safe Drinking Water and Sanitation, Catarina De Albuquerque: E/CN.6/2013/4. Compilation of Good Practices." A/HRC/18/33/Add.1. . 2012b. "Report of the Secretary-General on Gender Statistics." E/CN.3/2013/10 2012a. "Report of the Special Rapporteur on the Human Right to Safe Drinking Water and Sanitation, Catarina De Albuquerque. Addendum: Mission to Senegal (14 to 21 November 2011)." A/ -. 2013a. "Report on the Forty–Fourth Session of the United Nations HRC/21/42/Add.1. Statistical Commission 26 February-1 March 2013." E/2013/24. 2012b. "Report of the Special Rapporteur on the Human Right to -. 2013b. "Report on the Fifty-Seventh Session of the Commission Safe Drinking Water and Sanitation, Catarina De Albuquerque: on the Status of Women (4–15 March 2013)." E/2013/27- E/ Stigma and the Realization of the Human Rights to Water and CN.6/2013/11.

Sanitation." A/HRC/21/42.

- 2012c. "Report of the Working Group on the Issue of Discrimination against Women in Law and in Practice, Addendum: Mission to Morocco." A/HRC/20/28/Add.1.
- —. 2013. "Report of the Special Rapporteur on Extreme Poverty and Human Rights, Magdalena Sepúlveda Carmona." A/HRC/23/36.
- . 2014. "Report of the Special Rapporteur on Extreme Poverty and Human Rights, Magdalena Sepúlveda Carmona: Promotion and Protection of All Human Rights, Civil, Political, Economic, Social and Cultural Rights, Including the Right to Development." A/ HRC/26/28.
- ——. 2015. "Draft Report of the Working Group on the Universal Periodic Review: Spain." A/HRC/WG.6/21/L.5.
- UN Security Council (United Nations Security Council). 2010. "Women's Participation in Peacebuilding: Report of the Secretary-General." A/65/354-S/2010/466.
- UN Statistics Division (United Nations Statistics Division). 2013. "Gender Statistics Manual: Integrating a Gender Perspective into Statistics." http://unstats.un.org/unsd/genderstatmanual/.
- ——. 2014a. "Compendium of Statistical Notes for the Open Working Group on Sustainable Development Goals (OWG)." March 2014.
- 2014b. "Statistics and Indicators on Women and Men: Table 3a on Legal Age for Marriage." Accessed January 2015. http://unstats.un.org/unsd/demographic/products/indwm/.
- ——. 2015. "Gender Statistics: EDGE Indicators." Accessed January 2015. http://genderstats.org/EDGE.
- UN Women (United Nations Entity for Gender Equality and the Empowerment of Women). 2011. *Progress of the World's Women 2011–2012: In Pursuit of Justice.* New York: UN Women.
- ——. 2012a. "Making Port Moresby Safer for Women and Girls." Report on Scoping Study Findings. UN Women, Port Moresby.
- ——. 2012b. "The Millennium Development Goals Report: Gender Chart 2012." UN Women, New York.
- 2014a. "Commission on the Status of Women, Fifty-Eighth Session, Review Theme: Access and Participation of Women and Girls in Education, Training and Science and Technology, Including for the Promotion of Women's Equal Access to Full Employment and Decent Work." Issues Paper. UN Women, New York.
- ——. 2014b. The Global Economic Crisis and Gender Equality. New York: UN Women.
- ——. 2014c. "Financing for Gender Equality." Accessed March 2015. http://gender-financing.unwomen.org/en.
- ——. 2014d. The World Survey on the Role of Women in Development 2014: Gender Equality and Sustainable Development. New York: UN Women.
- —. 2015 "Constitutional Database." Accessed January 2015. http:// constitutions.unwomen.org/en
- ——. Forthcoming. "Closing the Gap: Financing for Gender Equality." Policy brief. UN Women, New York.
- UNDP (United Nations Development Programme). 2005. Investing in Development: A Practical Plan to Achieve the Millennium Development Goals. London: Earthscan.

- —. 2006. Human Development Report 2006: Beyond Scarcity Power, Poverty and the Global Water Crisis. New York: Palgrave Macmillan.
- —. 2013a. "Commercializing Communities: Transitions in Water Management in Rural Senegal." UNDP, New York.
- —. 2013b. Humanity Divided: Confronting Inequality in Developing Countries. New York: UNDP.
- ----. 2014a. Gender Equality in Public Administration. New York: UNDP.
- ——. 2014b. Human Development Report 2014: Sustaining Human Progress – Reducing Vulnerabilities and Building Resilience. New York: UNDP.
- UNESCO (United Nations Educational, Scientific and Cultural Organization). 2012a. Education for All Global Monitoring Report: Youth and Skills Putting Education to Work. Paris: UNESCO.
- ——. 2012b. World Atlas of Gender Equality in Education. Paris: UNE-
- —. 2014a. Education for All Global Monitoring Report: Teaching and Learning—Achieving Quality for All. Paris: UNESCO.
- ——. 2014b. "Wanted: Trained Teachers to Ensure Every Child's Right to Primary Education." Policy Paper 15. UNESCO, Paris.
- ——. Multi-year. Education for All: Global Monitoring Report, Annual. Paris: UNESCO.
- UNFPA (United Nations Population Fund). 2014a. Methodological Guidelines for the Gender Analysis of National Population and Housing Census Data. New York: UNFPA.
- ——. 2014b. State of World Population 2014: The Power of 1.8 Billion. New York: UNFPA.
- UNFPA (United Nations Population Fund) and SPC (Secretariat of the Pacific Community). 2010. Kiribati Family Health and Support Study: A Study on Violence against Women and Children. SPC: Noumea, New Caledonia.
- UNHCR (United Nations High Commissioner for Refugees). 2010. "Submission by the United Nations High Commissioner for Refugees for the Office of the High Commissioner for Human Rights' Compilation Report: Universal Periodic Review Greece." UNHCR, Geneva.
- UNICEF (United Nations Children's Fund). 1989. *The Invisible Adjustment:*Poor Women and the Economic Crisis. Santiago: UNICEF, The

  Americas and the Caribbean Regional Office.
- 2011a. "Regional Overview for the Middle East and North Africa: MENA Gender Equality Profile Status of Girls and Women in the Middle East and North Africa." UNICEF, New York.
- ——. 2011b. The State of the World's Children 2011: Adolescence An Age of Opportunity. New York: UNICEF.
- ——. 2012. "Integrated Social Protection Systems: Enhancing Equity for Children." UNICEF, New York.
- ——. 2015. The State of the World's Children: Reimagine the Future. New York: UNICEF.
- —. Multiyear. "Multiple Indicator Cluster Surveys (MICS)." Accessed January 2015. http://mics.unicef.org/surveys.
- UNIFEM (United Nations Development Fund for Women). 2005. *Progress of the World's Women 2005: Women, Work and Poverty.* New York: UNIFEM (now part of UN Women).

- —. 2008. Progress of the World's Women 2008–2009: Who Answers to Women? Gender and Accountability. New York: UNIFEM (now part of UN Women).
- UNISON. 2013. "Agreement Reached on Birmingham Equal Pay Claims." Accessed 18 December 2014. http://www.unison.org.uk/ news/articles/agreement-birmingham-equal-pay-claims.
- ——. 2014. "Our Organisation." Accessed December 2014. http://www.unison.org.uk/about/our-organisation/.
- UNRISD (United Nations Research Institute for Social Development). 2005. *Gender Equality: Striving for Justice in an Unequal World.* Geneva: UNRISD.
- —. 2010α. Combating Poverty and Inequality: Structural Change, Social Policy and Politics. Geneva: UNRISD.
- ——. 2010b. "Why Care Matters for Social Development." Research and Policy Brief No. 9. UNRISD, Geneva.
- US Bureau of Labour Statistics. 2014. "Labor Force Statistics from the Current Population Survey." Accessed January 2015. http://www.bls.gov/cps/cpsaat11.htm.
- Utting, P. 2005. "Rethinking Business Regulation: From Self-Regulation to Social Control." Programme Paper on Technology, Business and Society, No. 15. United Nations Research Institute for Social Development, Geneva.
- Utting, P. and A. Zammit. 2006. "Beyond Pragmatism: Appraising UN-Business Partnerships." Programme Paper No. 1. United Nations Research Institute for Social Development, Geneva.
- Utting, P., S. Razavi and R.V. Buchholz. 2012. "Overview: Social and Political Dimensions of the Global Crisis Possible Futures." In *The Global Crisis and Transformative Social Change*, edited by P. Utting, S. Razavi and R.V. Buchholz, 1–22. London: Palgrave.
- van Houweling, E., R.P. Hall, A.S. Diop, J. Davis and M. Seiss. 2012. "The Role of Productive Water Use in Women's Livelihoods: Evidence from Rural Senegal." *Water Alternatives* 5, no. 3: 658–77.
- Vanek, J., M.A. Chen, F. Carré, J. Heintz and R. Hussmanns. 2014. "Statistics on the Informal Economy: Definitions, Regional Estimates and Challenges." WIEGO Working Paper 2. Women in Informal Employment: Globalizing and Organizing, Cambridge, MA.
- Vargas Hill, R. and M. Vigneri. 2011. "Mainstreaming Gender Sensitivity in Cash Crop Market Supply Chains." ESA Working Paper 11–08. Food and Agriculture Organization of the United Nations, Rome.
- Verbist, G., M.F. Förster and M. Vaalavuo. 2012. "The Impact of Publicly Provided Services on the Distribution of Resources: Review of New Results and Methods." OECD Social, Employment and Migration Working Paper No. 130. Organisation for Economic Co-operation and Development, Paris.
- Vetten, L., R. Jewkes, R. Sigsworth, N. Christofides, L. Loots and O. Dunseith. 2008. "Tracking Justice: The Attrition of Rape Cases through the Criminal Justice System in Gauteng." Tshwaranang Legal Advocacy Centre, South African Medical Research Council and Centre for the Study of Violence and Reconciliation, Johannesbura.
- Vlachantoni, A. 2008. "Care Credits in European Pension Systems." CRA Discussion Paper No. 0801. Centre for Research on Aging, University of Southampton, UK.
- Vogt, J. 2014. "The Right to Strike." Corporate Strategy and Industrial Development. http://column.global-labour-university. org/2014/04/the-right-to-strike.html.

- Waldfogel, J. 1998. "The Family Gap for Young Women in the United States and Britain: Can Maternity Leave Make a Difference?" Journal of Labor Economics 16, no. 3: 505–45.
- Walker, C. 2003. "Piety in the Sky? Gender Policy and Land Reform in South Africa." *Journal of Agrarian Change* 3, no. 1–2: 113–48.
- WBG (Women's Budget Group). 2012. "The Impact on Women of the Budget 2012." WBG, London.
- ——. 2013. "To Ensure Economic Recovery for Women, We Need a Plan F." Briefing note, September. WBG, London.
- ——. 2014a. "Women's Budget Group." Accessed July 2014. http://www.wbg.org.uk.
- ——. 2014b. "The Impact on Women of Budget 2014: No Recovery for Women." WBG, London.
- Wesson, M. 2011. "Reasonableness in Retreat? The Judgment of the South African Constitutional Court in *Mazibuko v City of Johannesburg.*" Human Rights Law Review 11, no. 2: 390–405.
- WFP (United Nations World Food Programme). 2014. "P4P's Women's Empowerment Pathways: Roadblocks and Successes ". WFP, Rome
- White, A. and M. Holmes. 2006. "Patterns of Mortality across 44 Countries among Men and Women Aged 15–44 Years." The Journal of Men's Health & Gender 3, no. 2: 139–51.
- White, J. and B. White. 2012. "Gendered Experiences of Dispossession: Oil Palm Expansion in a Dayak Hibun Community in West Kalimantan." *Journal of Peasant Studies* 39, no. 3–4: 995–1016.
- Whitehead, A. 2009. "The Gendered Impacts of Liberalization Policies on African Agricultural Economies and Rural Livelihoods." In *The Gendered Impacts of Liberalization: Towards 'Embedded' Liberalism?*, edited by S. Razavi, 37–62. New York: Routledge.
- Whitehead, A. and D. Tsikata. 2003. "Policy Discourses on Women's Land Rights in Sub-Saharan Africa: The Implications of the Return to the Customary." *Journal of Agrarian Change* 3, no. 1–2: 67–112.
- WHO (World Health Organization). 2009. Women and Health: Today's Evidence Tomorrow's Agenda. Geneva: WHO.
- ——. 2010a. "Gender, Women and Primary Health Care Renewal: A Discussion Paper." WHO, Geneva.
- —. 2010b. World Health Report 2010: Health System Financing The Path to Universal Coverage. Geneva: WHO.
- —. 2011. Unsafe Abortion: Global and Regional Estimates of Unsafe Abortion and Associated Mortality in 2008. Sixth edition. Geneva: Department of Reproductive Health and Research, WHO.
- 2013. Global and Regional Estimates of Violence against Women: Prevalence and Health Effects of Intimate Partner Violence and Non-Partner Sexual Violence. Geneva: WHO, London School of Hygiene and Tropical Medicine and South African Medical Research Council.
- ——. 2014a. "10 Facts on Obstetric Fistula." http://www.who.int/features/factfiles/obstetric\_fistula/en/.
- ——. 2014b. Health System Financing Profile by Country. Global Health Expenditure Database. Geneva: WHO.
- ——. 2014c. "Record Every Birth and Death, Make Life Count." Press release, 10 September. WHO Regional Office for South-East Asia, Dhaka.

- ——. 2014d. "Trachoma: Situation and Trends." http://www.who.int/gho/neglected\_diseases/trachoma/en/.
- ——. 2015a. "Ebola Response Roadmap: Situation Report. 21 January 2015" WHO, Geneva.
- ——. 2015b. "Ebola Response Roadmap: Situation Report. 4 February 2015" WHO, Geneva.
- WHO (World Health Organization) and UNDP (United Nations Development Programme). 2007. "Economic and Health Effects of Increasing Coverage of Low Cost Household Drinking-Water Supply and Sanitation Interventions to Countries Off-Track to Meet MDG Target 10." Background document to the Human Development Report 2006. New York: Palgrave Macmillan.
- WHO (World Health Organization) and UNICEF (United Nations Children's Fund). 2012. "Progress on Drinking Water and Sanitation: 2012 Update." Joint Monitoring Programme for Water Supply and Sanitation. WHO and UNICEF, Geneva and New York.
- ——. 2014. "Progress on Drinking Water and Sanitation: 2014 Update." Joint Monitoring Programme for Water Supply and Sanitation. WHO and UNICEF, Geneva and New York.
- WHO (World Health Organization), UNICEF (United Nations Children's Fund), UNFPA (United Nations Population Fund), World Bank and United Nations Population Division. 2014. Trends in Maternal Mortality: 1990 to 2013. Estimates by WHO, UNICEF, UNFPA, the World Bank and the United Nations Population Division. Geneva: WHO.
- WIEGO (Women in Informal Employment: Globalizing and Organizing). 2014a. "India's National Law on Street Vendors Designed to Make Cities More Inclusive." Inclusive Cities. Accessed January 2015. http://www.inclusivecities.org/blog/indias-national-law-street-vendors-designed-make-cities-inclusive/#sthash.Dln1hfSf.dpuf.
- 2014b. "Francie Lund Explains Why the OHS Project." http:// wiego.org/resources/francie-lund-explains-why-ohs-project.
- ——. 2015a. "Informality, Poverty and Gender: Summary of WIEGO Findings."
- ——. 2015b. "Law and Informality." Accessed January 2015. http://wiego.org/law.
- 2015c. "Organizing and Organizations." Accessed January 2015. http://wiego.org/informal-economy/organizing-organizations.
- ----. 2015d. "Waste Pickers and the Law."
- Williams, F. 2004. *Rethinking Families*. London: Calouste Gulbenkian Foundation
- 2010. "Claiming and Framing in the Making of Care Policies: The Recognition and Redistribution of Care." Gender and Development Programme Paper No. 13. United Nations Research Institute for Social Development, Geneva.

- Wills, J., N. Kakpo and R. Begum. 2009. "The Business Case for the Living Wage: The Story of the Cleaning Service at Queen Mary, University of London." Queen Mary, University of London, London.
- World Bank. 2006. "Gender Equality as Smart Economics: A World Bank Group Gender Action Plan." World Bank, Washington, DC.
- 2009. "India Public Information Center." Accessed January 2015. http://web.worldbank.org/archive/website01291/WEB/0\_\_MEN-6. HTM.
- —. 2011. World Development Report 2012: Gender Equality and Development, Washington, DC: World Bank.
- —. 2012. World Development Report 2013: Jobs. Washington, DC: World Bank.
- 2015a. "Country and Lending Groups." Accessed January 2015. Washington, DC: World Bank. http://data.worldbank.org/about/country-and-lending-groups.
- —. 2015b. Global Monitoring Report 2014/2015: Ending Poverty and Sharing Prosperity. Washington, DC: World Bank.
- ——. 2015c. "Women, Business and the Law Database." Accessed January 2015. Washington, DC: World Bank.
- ——. 2015d. "World Development Indicator Database." Accessed January 2015. http://data.worldbank.org/data-catalog/world-development-indicators.
- World Bank and IFPRI (International Food Policy Research Institute). 2010. Gender and Governance in Rural Services: Insights from India, Ghana and Ethiopia. Washington, DC: World Bank.
- WSSCC (Water Supply and Sanitation Collaborative Council). 2014. "WASH Post-2015: Proposed Targets and Indicators for Drinking-Water, Sanitation and Hygiene." WSSCC, Geneva.
- Wutich, A. and K. Ragsdale. 2008. "Water Insecurity and Emotional Distress: Coping with Supply, Access, and Seasonal Variability of Water in a Bolivian Squatter Settlement." Social Science and Medicine 67, no. 12: 2116–25.
- Xu, K., P. Saksena, G. Carrin, M. Jowett, J. Kutzin and A. Rurane. 2009. "Access to Health Care and the Financial Burden of Out-of-Pocket Health Payments in Latvia." Technical Brief for Policy-Makers, No. 1. World Health Organization, Geneva.
- Zammit, A. 2008. "Value Chains and Decent Work for Women: What Is to Be Done?" ILO Policy Integration and Statistics Department, Programme Paper No. 88. International Labour Organization, Geneva.
- Zhu, N., E. Allen, A. Kearns, J. Caglia and R. Atun. 2014. "Lady Health Workers in Pakistan: Improving Access to Health Care for Rural Women and Families." Adding Content to Contact Working Paper. Women and Health Initiative/Maternal Health Task Force, Harvard School of Public Health, Boston, MA.
- Zveglich, J.E. and R. Yana van der Meulen. 2004. "Occupational Segregation and the Gender Wage Gap in a Dynamic East Asian Economy." Southern Economic Journal 70, no. 4: 850.

## **UN WOMEN**

UN Women is the UN organization dedicated to gender equality and the empowerment of women. A global champion for women and girls, UN Women was established to accelerate progress on meeting their needs worldwide.

UN Women supports UN Member States as they set global standards for achieving gender equality, and works with governments and civil society to design laws, policies, programmes and services needed to implement these standards. It stands behind women's equal participation in all aspects of life, focusing on five priority areas: increasing women's leadership and participation; ending violence against women; engaging women in all aspects of peace and security processes; enhancing women's economic empowerment; and making gender equality central to national development planning and budgeting. UN Women also coordinates and promotes the UN system's work in advancing gender equality.

